# ANNEX I SUMMARY OF PRODUCT CHARACTERISTICS

This medicinal product is subject to additional monitoring. This will allow quick identification of new safety information. Healthcare professionals are asked to report any suspected adverse reactions. See section 4.8 for how to report adverse reactions.

#### 1. NAME OF THE MEDICINAL PRODUCT

Retsevmo 40 mg hard capsules Retsevmo 80 mg hard capsules

# 2. QUALITATIVE AND QUANTITATIVE COMPOSITION

# Retsevmo 40 mg hard capsules

Each hard capsule contains 40 mg selpercatinib.

# Retsevmo 80 mg hard capsules

Each hard capsule contains 80 mg selpercatinib.

For the full list of excipients, see section 6.1.

#### 3. PHARMACEUTICAL FORM

Hard capsules.

#### Retsevmo 40 mg hard capsules

Grey opaque capsule, 6 x 18 mm (size 2), imprinted with "Lilly", "3977" and "40 mg" in black ink.

#### Retsevmo 80 mg hard capsules

Blue opaque capsule, 8 x 22 mm (size 0), imprinted with "Lilly", "2980" and "80 mg" in black ink.

#### 4. CLINICAL PARTICULARS

# 4.1 Therapeutic indications

Retsevmo as monotherapy is indicated for the treatment of adults with:

- advanced RET fusion-positive non-small cell lung cancer (NSCLC) not previously treated with a RET inhibitor
- advanced *RET* fusion-positive solid tumours, when treatment options not targeting RET provide limited clinical benefit, or have been exhausted (see sections 4.4 and 5.1)

Retsevmo as monotherapy is indicated for the treatment of adults and adolescents 12 years and older with:

- advanced RET fusion-positive thyroid cancer who are radioactive iodine-refractory (if radioactive iodine is appropriate)
- advanced RET-mutant medullary thyroid cancer (MTC)

# 4.2 Posology and method of administration

Retsevmo therapy should be initiated and supervised by physicians experienced in the use of anti-cancer therapies.

# **RET** testing

The presence of a *RET* gene mutation (MTC) or fusion (all other tumour types) should be confirmed by a validated test prior to initiation of treatment with Retsevmo.

#### Posology

The recommended dose of Retsevmo based on body weight is:

- Less than 50 kg: 120 mg twice daily.

- 50 kg or greater: 160 mg twice daily.

If a patient vomits or misses a dose, the patient should be instructed to take the next dose at its scheduled time; an additional dose should not be taken.

Treatment should be continued until disease progression or unacceptable toxicity.

The current selpercatinib dose should be reduced by 50% if co-administering with a strong CYP3A inhibitor. If the CYP3A inhibitor is discontinued, the selpercatinib dose should be increased (after 3-5 half-lives of the inhibitor) to the dose that was used before starting the inhibitor.

#### Dose adjustments

Management of some adverse reactions may require dose interruption and/or dose reduction. Retsevmo dose modifications are summarised in Table 1 and Table 2.

Table 1 Recommended dose modifications for Retsevmo for adverse reactions based on body weight

Dose modification	Adults and adolescents ≥50 Kg	Adults and adolescents <50 Kg
Starting dose	160 mg orally twice daily	120 mg orally twice daily
First dose reduction	120 mg orally twice daily	80 mg orally twice daily
Second dose reduction	80 mg orally twice daily	40 mg orally twice daily
Third dose reduction	40 mg orally twice daily	Not applicable

Table 2 Recommended dose modifications for adverse reactions

Adverse drug reaction (ADR)		Dose modification
Increased ALT or AST	Grade 3 or Grade 4	<ul> <li>Suspend dose until toxicity resolves to baseline (see sections 4.4 and 4.8). Resume at a dose reduced by 2 levels.</li> <li>If after at least 2 weeks selpercatinib is tolerated without recurrent increased ALT or AST, increase dosing by 1 dose level.</li> <li>If selpercatinib is tolerated without recurrence for at least 4 weeks, increase to dose taken prior to the onset of Grade 3 or 4 increased AST or ALT.</li> <li>Permanently discontinue selpercatinib if Grade 3 or 4 ALT or AST increases recur despite dose modifications.</li> </ul>
Hypersensitivity	All Grades	<ul> <li>Suspend dose until toxicity resolves and begin corticosteroids at a dose of 1 mg/kg (see sections 4.4 and 4.8). Resume selpercatinib at 40 mg twice daily while continuing steroid treatment. Discontinue selpercatinib for recurrent hypersensitivity.</li> <li>If after at least 7 days, selpercatinib is tolerated without recurrent hypersensitivity, incrementally increase the selpercatinib dose by 1 dose level each week, until the dose taken prior to the onset of hypersensitivity is reached. Taper steroid dose after selpercatinib has been tolerated for at least 7 days at the final dose.</li> </ul>
QT interval prolongation	Grade 3	<ul> <li>Suspend dose for QTcF intervals &gt;500 ms until the QTcF returns to &lt;470 ms or baseline (see section 4.4).</li> <li>Resume selpercatinib treatment at the next lower dose level.</li> </ul>
	Grade 4	<ul> <li>Permanently discontinue selpercatinib if QT prolongation remains uncontrolled after two dose reductions or if the patient has signs or symptoms of serious arrhythmia.</li> </ul>

Hypertension	Grade 3	<ul> <li>Patient blood pressure should be controlled before starting treatment.</li> <li>Selpercatinib should be suspended temporarily for medically significant hypertension until controlled with antihypertensive therapy. Dosing should be resumed at the next lower dose if clinically indicated (see sections 4.4 and 4.8).</li> </ul>
	Grade 4	Selpercatinib should be discontinued permanently if medically significant hypertension cannot be controlled.
Haemorrhagic events	Grade 3	<ul> <li>Selpercatinib should be suspended until recovery to baseline. Resume at a reduced dose.</li> <li>If Grade 3 events reoccur following dose modification, permanently discontinue selpercatinib.</li> </ul>
	Grade 4	<ul> <li>Permanently discontinue selpercatinib.</li> </ul>
Interstitial lung disease (ILD)/Pneumonitis	Grade 2  Grade 3 or Grade 4	<ul> <li>Withhold selpercatinib until resolution.</li> <li>Resume at a reduced dose.</li> <li>Discontinue selpercatinib for recurrent ILD/pneumonitis</li> <li>Discontinue selpercatinib.</li> </ul>
Other adverse reactions	Grade 3 or Grade 4	<ul> <li>Selpercatinib should be suspended until recovery to baseline. Resume at a reduced dose.</li> <li>If Grade 4 events reoccur following dose modification, permanently discontinue selpercatinib.</li> </ul>

# Special populations

#### **Elderly**

No dose adjustment is required based on age (see section 5.2).

No overall differences were observed in the treatment emergent adverse events or effectiveness of selpercatinib between patients who were  $\geq$ 65 years of age and younger patients. Limited data are available in patients  $\geq$ 75 years.

#### Renal impairment

Dose adjustment is not necessary in patients with mild, moderate or severe renal impairment. There are no data in patients with end stage renal disease, or in patients on dialysis (section 5.2).

# Hepatic impairment

Close monitoring of patients with impaired hepatic function is important. No dose adjustment is required for patients with mild (Child-Pugh class A) or moderate (Child-Pugh class B) hepatic impairment. Patients with severe (Child-Pugh class C) hepatic impairment should be dosed with 80 mg selpercatinib twice daily (section 5.2).

# Paediatric population

Retsevmo should not be used in children aged less than 12 years.

There is no data in children or adolescents with RET fusion-positive tumours except RET fusion-positive thyroid cancer.

Retsevmo is intended to be used from the age of 12 years for the treatment of patients with RET-mutant MTC and RET fusion-positive thyroid cancer (see section 5.1). In RET-mutant MTC and RET fusion-positive thyroid cancer, there are very limited data available in children or adolescents aged less than 18 years. Patients should be dosed according to body weight (see section 4.2). Based on results from a preclinical study (see section 5.3), open growth plates in adolescent patients should be monitored. Dose interruption or discontinuation should be considered based on the severity of any growth plate abnormalities and an individual risk-benefit assessment.

#### Method of administration

Retsevmo is for oral use.

The capsules should be swallowed whole (patients should not open, crush, or chew the capsule before swallowing) and can be taken with or without food.

Patients should take the doses at approximately the same time every day.

Retsevmo must be accompanied by a meal if used concomitantly with a proton pump inhibitor (see section 4.5).

Retsevmo should be administered 2 hours before or 10 hours after H<sub>2</sub> receptor antagonists (see section 4.5).

#### 4.3 Contraindications

Hypersensitivity to the active substance or to any of the excipients listed in section 6.1.

# 4.4 Special warnings and precautions for use

#### Efficacy across tumour types

The benefit of selpercatinib has been established in single arm trials encompassing a relatively small sample of patients whose tumours exhibit RET gene fusions. Favourable effects of selpercatinib have been shown on the basis of objective response rate and response duration in a limited number of tumour types. The effect may be quantitatively different depending on tumour type, as well as on concomitant genomic alterations (see section 5.1). For these reasons, selpercatinib should only be used if there are no treatment options for which clinical benefit has been established, or where such treatment options have been exhausted (i.e., no satisfactory treatment options).

#### Interstitial Lung Disease (ILD)/Pneumonitis

Severe, life-threatening, or fatal cases of ILD/pneumonitis have been reported in patients treated with selpercatinib (see section 4.8). Patients should be monitored for pulmonary symptoms indicative of ILD/pneumonitis. Selpercatinib should be withheld, and patients should be promptly investigated for ILD if they present with acute or worsening of respiratory symptoms which may be indicative of ILD (e.g., dyspnoea, cough, and fever), and treated as medically appropriate. Based on the severity of ILD/pneumonitis, the dose of selpercatinib should be interrupted, reduced, or permanently discontinued (see section 4.2).

# Increased alanine aminotransferase (ALT)/ aspartate aminotransferase (AST)

Grade ≥3 increased ALT and Grade ≥3 increased AST were reported in patients receiving selpercatinib (see section 4.8). ALT and AST should be monitored prior to the start of selpercatinib therapy, every 2 weeks during the first 3 months of treatment, monthly for the next 3 months of treatment, and otherwise as clinically indicated. Based on the level of ALT or AST elevations, selpercatinib may require dose modification (see section 4.2).

#### **Hypertension**

Hypertension was reported in patients receiving selpercatinib (see section 4.8). Patient blood pressure should be controlled before starting selpercatinib treatment, monitored during selpercatinib treatment and treated as needed with standard anti-hypertensive therapy. Based on the level of increased blood pressure, selpercatinib may require dose modification (see section 4.2). Selpercatinib should be discontinued permanently if medically significant hypertension cannot be controlled with antihypertensive therapy.

#### QT interval prolongation

QT interval prolongation was reported in patients receiving selpercatinib (see section 5.1). Selpercatinib should be used with caution in patients with such conditions as congenital long QT syndrome or acquired long QT syndrome or other clinical conditions that predispose to arrhythmias. Patients should have a QTcF interval of ≤470 ms and serum electrolytes within normal range before starting selpercatinib treatment. Electrocardiograms and serum electrolytes should be monitored in all patients after 1 week of selpercatinib treatment, at least monthly for the first 6 months and otherwise, as clinically indicated, adjusting frequency based upon risk factors including diarrhoea, vomiting, and/or nausea. Hypokalaemia, hypomagnesaemia and hypocalcaemia should be corrected prior to initiating selpercatinib and during treatment. Monitor the QT interval with ECGs more frequently in patients who require treatment with concomitant medicinal products known to prolong the QT interval.

Selpercatinib may require dose interruption or modification (see section 4.2).

# Hypothyroidism

Hypothyroidism has been reported in patients receiving selpercatinib (see section 4.8). Baseline laboratory measurement of thyroid function is recommended in all patients. Patients with pre-existing hypothyroidism should be treated as per standard medical practice prior to the start of selpercatinib treatment. All patients should be observed closely for signs and symptoms of thyroid dysfunction during selpercatinib treatment. Thyroid function should be monitored periodically throughout treatment with selpercatinib. Patients who develop thyroid dysfunction should be treated as per standard medical practice, however patients could have an insufficient response to substitution with levothyroxine (T4) as selpercatinib may inhibit the conversion of levothyroxine to triiodothyronine (T3) and supplementation with liothyronine may be needed (see section 4.5).

# Strong CYP3A4 inducers

Concomitant use of strong CYP3A4 inducers should be avoided due to the risk of decreased efficacy of selpercatinib (see section 4.5).

#### Women of childbearing potential/Contraception in females and males

Women of childbearing potential must use highly effective contraception during treatment and for at least one week after the last dose of selpercatinib. Men with female partners of childbearing potential should use effective contraception during treatment and for at least one week after the last dose of selpercatinib (see section 4.6).

#### **Fertility**

Based on nonclinical safety findings, male and female fertility may be compromised by treatment with Retsevmo (see sections 4.6 and 5.3). Both men and women should seek advice on fertility preservation before treatment.

# Hypersensitivity

Hypersensitivity was reported in patients receiving selpercatinib with a majority of events observed in patients with NSCLC previously treated with anti-PD-1/PD-L1 immunotherapy (see section 4.8). Signs and symptoms of hypersensitivity included fever, rash and arthralgias or myalgias with concurrent decreased platelets or elevated aminotransferases.

Suspend selpercatinib if hypersensitivity occurs, and begin steroid treatment. Based on the grade of hypersensitivity reactions, selpercatinib may require dose modification (see section 4.2). Steroids should be continued until patient reaches target dose and then tapered. Permanently discontinue selpercatinib for recurrent hypersensitivity.

# Haemorrhages

Serious including fatal haemorrhagic events were reported in patients receiving selpercatinib (see section 4.8).

Permanently discontinue selpercatinib in patients with life-threatening or recurrent severe haemorrhage (see section 4.2).

# Tumour lysis syndrome (TLS)

Cases of TLS have been observed in patients treated with selpercatinib. Risk factors for TLS include high tumour burden, pre-existing chronic renal insufficiency, oliguria, dehydration, hypotension, and acidic urine. These patients should be monitored closely and treated as clinically indicated, and appropriate prophylaxis including hydration should be considered.

# Epiphysiolysis of the femoral head in Paediatric Patients

Epiphysiolysis of the femoral head has been reported in paediatric patients (<18 years of age) receiving selpercatinib (see section 4.8). Patients should be monitored for symptoms indicative of epiphysiolysis of the femoral head and treated as medically and surgically appropriate.

# 4.5 Interaction with other medicinal products and other forms of interaction

#### Effects of other medicinal products on the pharmacokinetics of selpercatinib

Selpercatinib metabolism is through CYP3A4. Therefore, medicinal products that can influence CYP3A4 enzyme activity may alter the pharmacokinetics of selpercatinib.

Selpercatinib is a substrate for P-glycoprotein (P-gp) and Breast Cancer Resistance Protein (BCRP) *in vitro*, however these transporters do not appear to limit the oral absorption of selpercatinib, as its oral bioavailability is 73% and its exposure was increased minimally by co-administration of the P-gp inhibitor rifampicin (increase of approximately 6.5% and 19% in selpercatinib  $AUC_{0-24}$  and  $C_{max}$ , respectively).

# Agents that may increase selpercatinib plasma concentrations

Co-administration of a single 160 mg selpercatinib dose with itraconazole, a strong CYP3A inhibitor, increased the  $C_{max}$  and AUC of selpercatinib by 30% and 130%, respectively, compared to selpercatinib given alone. If strong CYP3A and/or P-gp inhibitors, including, but not limited to, ketoconazole, itraconazole, voriconazole, ritonavir, saquinavir, telithromycin, posaconazole and nefazodone, have to be co-administered, the dose of selpercatinib should be reduced (see section 4.2).

# Agents that may decrease selpercatinib plasma concentrations

Co-administration of rifampicin, a strong CYP3A4 inducer resulted in a decrease of approximately 87% and 70% in selpercatinib AUC and C<sub>max</sub>, respectively, compared to selpercatinib alone, therefore the concomitant use of strong CYP3A4 inducers including, but not limited to, carbamazepine, phenobarbital, phenytoin, rifabutin, rifampicin and St. John's Wort (*Hypericum perforatum*), should be avoided.

# Effects of selpercatinib on the pharmacokinetics of other medicinal products (increase in plasma concentration)

#### Sensitive CYP2C8 substrates

Selpercatinib increased the  $C_{max}$  and AUC of repaglinide (a substrate of CYP2C8) by approximately 91% and 188% respectively. Therefore, co-administration with sensitive CYP2C8 substrates (e.g., odiaquine, cerivastatin, enzalutamide, paclitaxel, repaglinide, torasemide, sorafenib, rosiglitazone, buprenorphine, selexipag, dasabuvir and montelukast), should be avoided.

#### Sensitive CYP3A4 substrates

Selpercatinib increased C<sub>max</sub> and AUC of midazolam (a CYP3A4 substrate) by approximately 39% and 54%, respectively. Therefore, concomitant use with sensitive CYP3A4 substrates, (e.g., alfentanil, avanafil, buspirone, conivaptan, darifenacin, darunavir, ebastine, lomitapide, lovastatin, midazolam, naloxegol, nisoldipine, saquinavir, simvastatin, tipranavir, triazolam, vardenafil), should be avoided.

# Co-administration with medicinal products that affect gastric pH

Selpercatinib has pH-dependent solubility, with decreased solubility at higher pH. No clinically significant differences in selpercatinib pharmacokinetics were observed when co-administered with multiple daily doses of ranitidine (H<sub>2</sub> receptor antagonist) given 2 hours after the selpercatinib dose.

# Co-administration with medicinal products that are proton pump inhibitors

Co-administration with multiple daily doses of omeprazole (a proton pump inhibitor) decreased selpercatinib  $AUC_{0-INF}$  and  $C_{max}$  when selpercatinib was administered fasting. Co-administration with multiple daily doses of omeprazole did not significantly change the selpercatinib  $AUC_{0-INF}$  and  $C_{max}$  when Retsevmo was administered with food.

# Co-administration with medicinal products that are substrates of transporters

Selpercatinib inhibits the renal transporter multidrug and toxin extrusion protein 1 (MATE1). *In vivo* interactions of selpercatinib with clinically relevant substrates of MATE1, such as creatinine, may occur (see section 5.2).

Selpercatinib is an *in vitro* inhibitor of P-gp and BCRP. *In vivo*, selpercatinib increased  $C_{max}$  and AUC of dabigatran, a P-gp substrate, by 43% and 38%, respectively. Therefore, caution should be used when taking a sensitive P-gp substrate (e.g., fexofenadine, dabigatran etexilate, colchicine, saxagliptin), and particularly those with a narrow therapeutic index (e.g., digoxin) (see section 5.2).

#### Medicinal products that may be less effective when given with selpercatinib

Selpercatinib could inhibit D2 deiodinase and thereby decrease the conversion of levothyroxine (T4) to triiodothyronine (T3). Patients could therefore have an insufficient response to substitution with levothyroxine and supplementation with liothyronine may be needed (see section 4.4).

#### Paediatric population

Interaction studies have only been performed in adults.

# 4.6 Fertility, pregnancy and lactation

#### Women of childbearing potential/Contraception in females and males

Women of childbearing potential have to use highly effective contraception during treatment and for at least one week after the last dose of selpercatinib. Men with female partners of childbearing potential

should use effective contraception during treatment and for at least one week after the last dose of selpercatinib.

#### **Pregnancy**

There are no available data from the use of selpercatinib in pregnant women. Studies in animals have shown reproductive toxicity (see section 5.3). Retsevmo is not recommended during pregnancy and in women of childbearing potential not using contraception. It should only be used during pregnancy if the potential benefit justifies the potential risk to the foetus.

#### **Breast-feeding**

It is unknown whether selpercatinib is excreted in human milk. A risk to breast-fed newborns/infants cannot be excluded. Breast-feeding should be discontinued during treatment with Retsevmo and for at least one-week after the last dose.

#### **Fertility**

No human data on the effect of selpercatinib on fertility are available. Based on findings from animal studies, male and female fertility may be compromised by treatment with Retsevmo (see section 5.3). Both men and women should seek advice on fertility preservation before treatment.

# 4.7 Effects on ability to drive and use machines

Retsevmo may have minor influence on the ability to drive and use machines. Patients should be advised to be cautious when driving or using machines in case they experience fatigue or dizziness during treatment with Retsevmo (see section 4.8).

#### 4.8 Undesirable effects

# Summary of the safety profile

The integrated frequency of ADRs reported in patients treated with selpercatinib from an open-label, multicentre, dose-escalation phase 1/2 study (LIBRETTO-001) and from two open-label, multicentre, randomised phase 3 comparative studies (LIBRETTO-431 and LIBRETTO-531) are summarised. The most common ( $\geq 1.0\%$ ) serious adverse drug reactions (ADRs) are pneumonia (5.3%), haemorrhage (2.4%), abdominal pain (2.1%), blood sodium decreased (2.0%), diarrhoea (1.5%), hypersensitivity (1.4%), vomiting (1.3%), blood creatinine increased (1.3%), pyrexia (1.3%), urinary tract infections (1.3%), ALT increased (1.0%) and AST increased (1.0%).

Permanent discontinuation of Retsevmo for treatment emergent adverse events, regardless of attribution occurred in 8.8% of patients. The most common ADRs resulting in permanent discontinuation (3 or more patients) were increased ALT (0.7%), fatigue (0.5%), increased AST (0.4%), blood bilirubin increased (0.3%), pneumonia (0.3%), thrombocytopenia (0.3%), haemorrhage (0.3%), and hypersensitivity (0.3%).

# Tabulated list of adverse drug reactions

The integrated frequency and severity of ADRs reported in patients treated with selpercatinib in Study LIBRETTO-001, Study LIBRETTO-431, and Study LIBRETTO-531 are shown in Table 3.

The ADRs are classified according to the MedDRA system organ class and frequency. Frequency groups are defined by the following convention: very common ( $\geq 1/10$ ); common ( $\geq 1/100$ ); uncommon ( $\geq 1/1000$ ); rare ( $\geq 1/10000$ ); very rare (< 1/10000), and not known (cannot be estimated from available data).

Median time on treatment with selpercatinib was 30.09 months (Study LIBRETTO-001), 16.7 months (Study LIBRETTO-431), and 14.9 months (Study LIBRETTO-531).

Table 3 Adverse drug reactions in patients receiving selpercatinib (N=1188)

MedDRA system organ class	MedDRA preferred term	Frequency of all Grades	Frequency of Grade ≥3
Infections and infestations	Urinary tract infections <sup>a</sup>	Very common	Common
	Pneumonia <sup>b</sup>	Very common	Common
Immune system disorders <sup>c</sup>	Hypersensitivity <sup>d</sup>	Common	Common
Endocrine disorders	Hypothyroidism	Very common	-
Metabolism and nutrition	Decreased appetite	Very common	Uncommon
disorders			
Nervous system disorders	Headache	Very common	Common
	Dizziness <sup>f</sup>	Very common	Uncommon
Cardiac disorders	Electrocardiogram QT prolonged <sup>g</sup>	Very common	Common
Vascular disorders	Hypertension <sup>h</sup>	Very common	Very common
	Haemorrhage <sup>i</sup>	Very common	Common
Respiratory, thoracic and mediastinal disorders	Interstitial lung disease/pneumonitis <sup>j</sup>	Common	Uncommon
	Chylothorax	Common	Uncommon
Gastrointestinal disorders	Diarrhoea <sup>k</sup>	Very common	Common
	Dry Mouth <sup>l</sup>	Very common	Uncommon
	Abdominal pain <sup>m</sup>	Very common	Common
	Constipation	Very common	Uncommon
	Nausea	Very common	Common
	Vomiting <sup>n</sup>	Very common	Common
	Stomatitis <sup>o</sup>	Very common	Uncommon
	Chylous ascites <sup>p</sup>	Common	Uncommon
Skin and subcutaneous	Rash <sup>q</sup>	Very common	Common
tissue disorders			
Musculoskeletal and	Epiphysiolysis of	Common	Common
connective tissue	the femoral		
disorders	head <sup>r</sup>	3.7	TT
Reproductive system and breast disorders	Erectile dysfunction <sup>s</sup>	Very common	Uncommon
General disorders and	Oedema <sup>t</sup>	Very common	Common
administration site	Fatigue <sup>u</sup>	Very common	Common
conditions	Pyrexia	Very common	Uncommon
Investigations <sup>v</sup>	AST increased	Very common	Very common
	ALT increased	Very common	Very common
	Calcium decreased	Very common	Common
	Lymphocyte count decreased	Very common	Very common
	White blood cell count decreased	Very common	Common
	Albumin decreased	Very common	Common
	Creatinine increased	Very common	Common
	Sodium decreased	Very common	Very common
	Alkaline phosphatase increased	Very common	Common
	Platelets decreased	Very common	Common
	Total bilirubin increased	Very common	Common
	Neutrophil count decreased	Very common	Common

MedDRA system organ class	MedDRA preferred term	Frequency of all Grades	Frequency of Grade ≥3
	Haemoglobin decreased	Very common	Common
	Magnesium decreased	Very common	Common
	Potassium decreased	Very common	Common

- <sup>a</sup> Urinary tract infections includes urinary tract infection, cystitis, urosepsis, escherichia urinary tract infection, escherichia pyelonephritis, kidney infection, nitrite urine present, pyelonephritis, urethritis, urinary tract infection bacterial and urogenital infection fungal.
- Pneumonia includes pneumonia, lung infection, pneumonia aspiration, empyema, lung consolidation, pleural infection, pneumonia bacterial, pneumonia staphylococcal, atypical pneumonia, lung abscess, pneumocystis jirovecii pneumonia, pneumonia pneumococcal, pneumonia respiratory syncytial viral, infectious pleural effusion, and pneumonia viral.
- Hypersensitivity reactions were characterised by a maculopapular rash often preceded by a fever with associated arthralgias/myalgias during the patient's first cycle of treatment (typically between Days 7-21).
- d Hypersensitivity includes drug hypersensitivity and hypersensitivity.
- Headache includes headache, sinus headache and tension headache.
- Dizziness includes dizziness, vertigo, presyncope and dizziness postural.
- Electrocardiogram QT prolonged includes electrocardiogram QT prolonged and Electrocardiogram QT interval abnormal.
- <sup>n</sup> Hypertension includes hypertension and blood pressure increased.
  - Haemorrhage includes epistaxis, haemoptysis, contusion, haematuria, rectal haemorrhage, vaginal haemorrhage, cerebral haemorrhage, traumatic haematoma, blood urine present, conjunctival haemorrhage, ecchymosis, gingival bleeding, haematochezia, petechiae, blood blister, spontaneous haematoma, abdominal wall haematoma, anal haemorrhage, angina bullosa haemorrhagica, disseminated intravascular coagulation, eye haemorrhage, gastric haemorrhage, gastrointestinal haemorrhage, haemorrhage intracranial, haemorrhage subcutaneous, haemorrhoidal haemorrhage, hepatic haematoma, intra-abdominal haemorrhage, mouth haemorrhage, oesophageal haemorrhage, pelvic haematoma, periorbital haematoma, periorbital haemorrhage, pharyngeal haemorrhage, pulmonary contusion, purpura, retroperitoneal haematoma, skin haemorrhage, subarachnoid haemorrhage, diverticulum intestinal haemorrhagic, eye haematoma, haematemesis, haemorrhage, haemorrhagic stroke, hepatic haemorrhage, laryngeal haemorrhage, lower gastrointestinal haemorrhage, melaena, menorrhagia, occult blood positive, post procedural haemorrhage, postmenopausal haemorrhage, retinal haemorrhage, scleral haemorrhage, subdural haemorrhage, traumatic haemothorax, tumour haemorrhage, upper gastrointestinal haemorrhage, uterine haemorrhage, vessel puncture site haematoma, haemarthrosis and haematoma.
- Interstitial lung disease/pneumonitis includes interstitial lung disease, pneumonitis, radiation pneumonitis, restrictive pulmonary disease, acute respiratory distress syndrome, alveolitis, bronchiolitis, langerhans' cell histiocytosis, pulmonary radiation injury, cystic lung disease, lung infiltration and lung opacity.
- Diarrhoea includes diarrhoea, anal incontinence, defaecation urgency, frequent bowel movements and gastrointestinal hypermotility.
- Dry mouth includes dry mouth and mucosal dryness.
- Abdominal pain includes abdominal pain, abdominal pain upper, abdominal discomfort, abdominal pain lower and gastrointestinal pain.
- "Vomiting includes vomiting, retching and regurgitation.
- Stomatitis includes stomatitis, mouth ulceration, mucosal inflammation and oral mucosal blistering.
- Chylous ascites includes chylous ascites and ascites chylous (MedDRA LLTs).
- Rash includes rash, rash maculo-papular, dermatitis, skin exfoliation, rash macular, rash erythematous, urticaria, dermatitis allergic, exfoliative rash, rash papular, rash morbilliform, rash pruritic, rash vesicular, butterfly rash, rash follicular, rash generalised, rash pustular and skin reaction.
- Epiphysiolysis of the femoral head has been commonly observed (6.4%) in paediatric patients (<18 years of age) treated with selpercatinib (n=47).
- Erectile dysfunction has been very commonly observed (12.4%) in male patients treated with selpercatinib in clinical trials (n=986)

- Oedema includes oedema peripheral, face oedema, periorbital oedema, swelling face, localised oedema, peripheral swelling, generalised oedema, eyelid oedema, eye swelling, lymphoedema, oedema genital, scrotal swelling, angioedema, eye oedema, oedema, scrotal oedema, skin oedema, swelling, orbital oedema, testicular swelling, vulvovaginal swelling, orbital swelling, penile oedema, periorbital swelling and swelling of eyelid.
- Fatigue includes fatigue, asthenia and malaise.
- Based on laboratory assessments. Percentage is calculated based on the number of patients with baseline assessment and at least one post-baseline assessment as the denominator.

# Description of selected adverse reactions in patients receiving selpercatinib

#### Aminotransferase elevations (AST / ALT increased)

Based on laboratory assessment, ALT and AST elevations were reported in 59.4% and 61% patients, respectively. Grade 3 or 4 ALT or AST elevations were reported in 14.1% and 9.5% patients respectively.

The median time to first onset was: AST increase 4.7 weeks (range: 0.7, 227.9), ALT increase 4.4 weeks (range: 0.9, 186.1) in LIBRETTO-001, AST increase 5.1 weeks (range: 0.7, 88.1), ALT increase 5.1 weeks (range: 0.7, 110.9) in LIBRETTO-431, and AST increase 6.1 weeks (range: 0.1, 85.1), ALT increase 6.1 weeks (range: 0.1, 85.1) in LIBRETTO-531.

Dose modification is recommended for patients who develop Grade 3 or 4 ALT or AST increase (see section 4.2).

#### QT interval prolongation

In the 837 patients in study LIBRETTO-001 who had ECGs, review of data showed 8.1% of patients had >500 msec maximum post-baseline QTcF value, and 21.6% of patients had a >60 msec maximum increase from baseline in QTcF intervals. In the 156 patients in LIBRETTO-431 who had ECGs, 5.1% of patients had >500 msec maximum post-baseline QTcF value, and 16.7% of patients had a >60 msec maximum increase from baseline in QTcF intervals. In the 191 patients in LIBRETTO-531 who had ECGs, 3.7% of patients had >500 msec maximum post-baseline QTcF value, and 17.8% of patients had a >60 msec maximum increase from baseline in QTcF intervals.

In LIBRETTO-001, LIBRETTO-431 and LIBRETTO-531 studies, there were no reports of *torsades de pointes*, events of Grade  $\geq 3$  or clinically significant treatment-emergent arrhythmias, ventricular tachycardia, ventricular fibrillation, or ventricular flutter. Fatal events of sudden death and cardiac arrest were reported in patients with significant cardiac history. Across all studies, two patients (0.2%) discontinued selpercatinib treatment due to QT prolongation. Retsevmo may require dose interruption or modification (see sections 4.2 and 4.4).

# Hypertension

In the 837 patients who had blood pressure measurements in study LIBRETTO-001, the median maximum increase from baseline systolic pressure was 32 mm Hg (range: –15, +100). Diastolic blood pressure results were similar, but the increases were of lesser magnitude. In LIBRETTO-001, only 10.3% of patients retained their baseline grade during treatment, 40.7% had an increasing shift of 1 grade, 38.5% of 2 grades, and 9.8% of 3 grades. A treatment emergent adverse event of hypertension was reported in 44.8% patients with history of hypertension (28.2% with grade 3, 4) and 41.7% of patients without history of hypertension (14.1% with grade 3, 4).

In the 154 patients treated with selpercatinib who had blood pressure measurements in LIBRETTO-431, 23.4% of patients treated with selpercatinib retained their baseline grade during treatment, 49.4% had an increasing shift of 1 grade, 22.7% had an increasing shift of 2 grades, and 3.3% had an increasing shift of 3 grades.

In the 192 patients treated with selpercatinib who had blood pressure measurements in LIBRETTO-531, 20.8% of patients treated with selpercatinib retained their baseline grade during treatment, 43.8% had an increasing shift of 1 grade, 27.6% had an increasing shift of 2 grades, and 6.8% had an increasing shift of 3 grades.

Overall, a total of 19.8% of patients in LIBRETTO-001, 20.3% of patients in LIBRETTO-431, and 19.2% of patients in LIBRETTO-531 displayed treatment-emergent Grade 3 hypertension (defined as

maximum systolic blood pressure greater than 160 mm Hg). Grade 4 treatment emergent hypertension was reported in 0.1% of patients in LIBRETTO-001, and no reports in LIBRETTO-431 and LIBRETTO-531.

Two patients (0.2%) permanently discontinued treatment due to hypertension in LIBRETTO-001, and no patients in LIBRETTO-431 and LIBRETTO-531. Dose modification is recommended in patients who develop hypertension (see section 4.2). Selpercatinib should be discontinued permanently if medically significant hypertension cannot be controlled with antihypertensive therapy (see section 4.4).

#### Hypersensitivity

Signs and symptoms of hypersensitivity included fever, rash and arthralgias or myalgias with concurrent decreased platelets or increased aminotransferase.

In study LIBRETTO-001, 24.0% (201/837) of patients treated with selpercatinib had previously received anti-PD-1/PD-L1 immunotherapy. Hypersensitivity occurred in a total of 5.7% (48/837) of patients receiving selpercatinib, including Grade 3 hypersensitivity in 1.9% (16/837) of patients. Of the 48 patients with hypersensitivity in LIBRETTO-001, 54.2% (26/48) had NSCLC and had received prior anti-PD-1/PD-L1 immunotherapy.

Grade 3 hypersensitivity occurred in 3.5% (7/201) of the patients previously treated with anti-PD-1/PD-L1 immunotherapy in LIBRETTO-001.

In LIBRETTO-001, the median time to onset was 1.9 weeks (range: 0.7 to 203.9 weeks): 1.7 weeks in patients with previous anti-PD-1/PD-L1 immunotherapy and 4.4 weeks in patients who were anti-PD-1/PD-L1 immunotherapy naïve.

Study LIBRETTO-431 enrolled patients with advanced or metastatic NSCLC. Hypersensitivity occurred in a total of 1.9% (3/158) of patients receiving selpercatinib, including Grade 3 hypersensitivity in 0.6% (1/158) of patients. In an integrated analysis of patients with NSCLC receiving selpercatinib who were previously treated with anti-PD-1/PD-L1 therapy based on studies LIBRETTO-001 and LIBRETTO-431 (N=205), hypersensitivity occurred in 16.6% of patients, including  $\geq$ Grade 3 hypersensitivity in 5.9% of patients.

Study LIBRETTO-531 enrolled patients with advanced or metastatic MTC. Hypersensitivity occurred in 1 patient (0.5% [1/193]) receiving selpercatinib. This 1 patient experienced Grade 3 hypersensitivity.

Retsevmo may require dose interruption or modification (see section 4.2).

#### Haemorrhages

Grade ≥3 haemorrhagic events occurred in 2.5% of patients treated with selpercatinib across studies LIBRETTO-001, LIBRETTO-431 and LIBRETTO-531. In LIBRETTO-001 this included 4 (0.5%) patients with fatal haemorrhagic events, two cases of cerebral haemorrhage, and one case each of tracheostomy site haemorrhage, and haemoptysis. No fatal haemorrhagic events were reported in patients treated with selpercatinib in LIBRETTO-431 or LIBRETTO-531. The median time to onset was 34.1 weeks (range: 0.1 week to 234.6 weeks) in LIBRETTO-001, 16.8 weeks (range: 1.1 to 94.1 weeks) in LIBRETTO-431, and 10.7 weeks (range: 1.0 to 124.1 weeks) in LIBRETTO-531. Selpercatinib should be discontinued permanently in patients with life-threatening or recurrent severe haemorrhage (see section 4.2).

#### Additional information on special populations

#### Paediatric patients

There were 3 patients < 18 years (range: 15-17) of age with RET-mutant MTC in LIBRETTO-001. There were 8 patients < 18 years (range 12-17) of age with RET fusion-positive thyroid cancer in LIBRETTO-121. There was 1 patient 12 years of age with RET-mutant MTC in LIBRETTO-531. Cases of epiphysiolysis of the femoral head have been reported in patients < 18 years of age treated with selpercatinib (see section 4.4). No other unique safety findings in children aged less than 18 years have been identified.

#### *Elderly*

In patients receiving selpercatinib, 24.7% were  $\geq$ 65-74 years of age, 8.6% were 75-84 years of age, and  $1.0\% \geq 85$  years of age in study LIBRETTO-001. In study LIBRETTO-431, 26.6% of patients

receiving selpercatinib were ≥65-74 years of age, 9.5% were 75-84 years of age and 1.3% were ≥85 years of age. In study LIBRETTO-531, 20.2% of patients receiving selpercatinib were ≥65-74 years of age, 5.2% were 75-84 years of age and none were ≥85 years of age. The frequency of serious adverse events reported was higher in patients ≥65-74 years (58.0%), 75-84 years (62.5%), and ≥85 years (100.0%), than in patients <65 years (46.7%) of age in LIBRETTO-001 and in LIBRETTO-431, ≥65-74 years (38.1%), 75-84 years (46.7%), ≥85 years (50.0%), than in patients <65 years (31.3%) of age. In LIBRETTO-531 the frequency of serious adverse events reported was higher in patients 75-84 years (50%) than in patients <65 years (20.8%) and 65-74 years (17.9%).

In study LIBRETTO-001 the frequency of AE leading to discontinuation of selpercatinib was higher in patients ≥65-74 years (10.1%), 75-84 years (19.4%), and ≥85 years (37.5%), than in patients <65 years (7.6%). In study LIBRETTO-431, the frequency of AE leading to discontinuation of selpercatinib was higher in patients ≥65-74 years (14.3%), 75-84 years (20.0%) than in patients <65 years (7.1%) of age. No patients ≥85 years of age discontinued selpercatinib due to AE. In LIBRETTO-531, the frequency of AE leading to discontinuation of selpercatinib was higher in patients 75-84 years (10%), and ≥65-74 years (7.7%) than in patients <65 years (3.5%).

#### Reporting of suspected adverse reactions

Reporting suspected adverse reactions after authorisation of the medicinal product is important. It allows continued monitoring of the benefit/risk balance of the medicinal product. Healthcare professionals are asked to report any suspected adverse reactions via the national reporting system listed in Appendix V.

#### 4.9 Overdose

Symptoms of overdose have not been established. In the event of suspected overdose, supportive care should be provided.

#### 5. PHARMACOLOGICAL PROPERTIES

#### 5.1 Pharmacodynamic properties

Pharmacotherapeutic group: Antineoplastic and immunomodulating agents, antineoplastic agents, protein kinase inhibitors, ATC code: L01EX22

#### Mechanism of action

Selpercatinib is an inhibitor of the rearranged during transfection (*RET*) receptor tyrosine kinase. Selpercatinib inhibited wild-type RET and multiple mutated RET isoforms as well as VEGFR1 and VEGFR3 with IC50 values ranging from 0.92 nM to 67.8 nM. In other enzyme assays, selpercatinib also inhibited FGFR 1, 2, and 3 at higher concentrations that were still clinically achievable. In a binding assay at the concentration of 1 μM selpercatinib, significant antagonist binding activity (>50%) was observed for the 5-HT (serotonin) transporter (70.2% antagonist) and α2C adrenoreceptor (51.7% antagonist). The concentration of 1 μM is approximately 7-fold higher than the maximum unbound plasma concentration of at the efficacious dose of selpercatinib.

Certain point mutations in RET or chromosomal rearrangements involving in-frame fusions of RET with various partners can result in constitutively activated chimeric RET fusion proteins that can act as oncogenic drivers by promoting cell proliferation of tumour cell lines. In *in vitro* and *in vivo* tumour models, selpercatinib demonstrated anti-tumour activity in cells harboring constitutive activation of RET protein resulting from gene fusions and mutations, including CCDC6-RET, KIF5B-RET, RET V804M, and RET M918T. In addition, selpercatinib showed anti-tumour activity in mice intracranially implanted with a patient-derived RET fusion-positive tumour.

#### Pharmacodynamic properties

#### Cardiac electrophysiology

In a thorough QT study with positive control in 32 healthy subjects, no large change (that is, >20 ms) in the QTcF interval was detected at selpercatinib concentrations similar to those observed with a therapeutic dosing schedule. An exposure-response analysis indicated that supra therapeutic concentrations, could lead to an increase in QTc > 20 ms.

In patients receiving selpercatinib, QT interval prolongation was reported. Therefore, dose interruption or modification may be required in patients (see sections 4.2 and 4.4).

# Clinical efficacy and safety

The efficacy of Retsevmo was evaluated in adult patients with advanced RET fusion-positive NSCLC, RET fusion-positive thyroid cancer, other RET fusion-positive solid tumours, and in adult and adolescent patients with RET-mutant MTC enrolled in a phase 1/2, multicenter, open-label, single-arm clinical study: Study LIBRETTO-001. Efficacy of Retsevmo in RET fusion-positive NSCLC was confirmed in the Phase 3 Study LIBRETTO-431 (see section Treatment-naïve RET fusion-positive NSCLC). Efficacy of Retsevmo in RET-mutant MTC was confirmed in the Phase 3 Study LIBRETTO-531 (see section Vandetanib and cabozantinib naïve RET-mutant medullary thyroid cancer (MTC)).

Study LIBRETTO-001 included two parts: phase 1 (dose escalation) and phase 2 (dose expansion). The primary objective of the phase 1 portion was to determine the recommended phase 2 dose of selpercatinib. The primary objective of the phase 2 part was to evaluate the anti-tumour activity of selpercatinib by determining ORR, as assessed by independent review committee. Patients with measurable or non-measurable disease as determined by RECIST 1.1, with evidence of a RET gene alteration in tumour were enrolled. Patients with CNS metastases were eligible if stable, while patients with symptomatic primary CNS tumour, metastases, leptomeningeal carcinomatosis or spinal cord compression were excluded. Patients with known primary driver alteration other than RET, clinically significant active cardiovascular disease or history of myocardial infarction, QTcF interval > 470 msec were excluded.

Patients in the phase 2 portion of the study received Retsevmo 160 mg orally twice daily until unacceptable toxicity or disease progression. Identification of a RET gene alteration was prospectively determined in local laboratories using next generation sequencing (NGS), polymerase chain reaction (PCR), or fluorescence in situ hybridization (FISH). The primary efficacy outcome measure was objective response rate (ORR) according to RECIST v1.1 as evaluated by a Blinded Independent Review Committee (IRC). Secondary efficacy outcomes included duration of response (DOR), progression free survival (PFS) and overall survival (OS).

#### Treatment-naïve RET fusion-positive NSCLC

#### LIBRETTO-431

The efficacy of Retsevmo in RET fusion-positive NSCLC was confirmed in LIBRETTO-431, a phase 3 multicentre, randomised, open-label comparator study, comparing selpercatinib to platinum-based and pemetrexed therapy with or without pembrolizumab in patients with advanced or metastatic RET fusion-positive NSCLC. Adult patients with histologically confirmed, unresectable, locally advanced or metastatic NSCLC with no previous systemic therapy for metastatic disease were eligible. Patients who received adjuvant or neoadjuvant therapy if the last dose of systemic treatment was completed at least 6 months prior to randomisation were also eligible. Patients received 160 mg of selpercatinib twice daily (starting dose) or platinum-based and pemetrexed therapy with or without pembrolizumab. Patients were stratified according to geographic region (East Asia vs. elsewhere), status with respect to investigator assessed brain metastases at baseline (absent or unknown vs present), and whether the investigator had intended (before randomisation) to treat the patient with or without pembrolizumab. The primary efficacy outcome measure was PFS per RECIST 1.1 by BICR. Secondary efficacy outcomes included OS, ORR/DOR/DCR by BICR, intracranial ORR/DOR by BICR, and time to deterioration in pulmonary symptoms by NSCLC-SAQ.

Of the 261 patients enrolled and randomized in Study LIBRETTO-431 intention to treat (ITT) population, 212 were stratified according to whether the investigator would intend for the patient to receive pembrolizumab (before randomisation), to form the ITT-Pembrolizumab population. In the ITT-Pembrolizumab population, 129 patients received selpercatinib while 83 received platinum-based pemetrexed chemotherapy with pembrolizumab. The median age of patients in the ITT-Pembrolizumab population was 61.5 years (range 31 to 84 years). 53.3% of patients were female. 41.3% of patients were White, 56.3% were Asian, 1% were Black. 67.9% were never smokers. In the ITT Pembrolizumab population, 93% had metastatic disease, and 20.3% of patients had CNS metastases at baseline. ECOG performance status was reported as 0-1 (96.7%) or 2 (3.3%). The most common fusion partner was KIF5B (44.8%), followed by CCDC6 (9.9%). The study met its primary endpoint of improving PFS in both the ITT-Pembrolizumab and ITT populations. Primary efficacy results for the ITT-Pembrolizumab population for treatment naïve patients with RET fusion-positive NSCLC are summarised in Table 4 and Figure 1.

Table 4 LIBRETTO-431: Summary of efficacy data (BICR assessment, ITT-Pembrolizumab population)

	Selpercatinib	Control (platinum- based pemetrexed chemotherapy with pembrolizumab)
Progression-free survival	N = 129	N = 83
Median [months] (95% CI)	24.84 (16.89, NE)	11.17 (8.77, 16.76)
Hazard ratio (95% CI)	0.465 (0.309, 0.699)	
Stratified log rank p-value	0.0002	
24 months PFS rate (%) (95% CI)	54.2 (43.6, 63.6)	31.6 (20.1, 43.7)
Objective response (CR + PR)		
% (95% CI)	83.7 (76.2, 89.6)	65.1 (53.8, 75.2)
Complete response n (%)	9 (7.0)	5 (6.0)
Partial response n (%)	99 (76.7)	49 (59.0)
<b>Duration of response*</b>		
Median [months] (95% CI)	24.18 (17.94, NE)	11.47 (9.66, 23.26)
Rate (%) of patients with duration of response		
24 months (95% CI)	59.6 (47.5, 69.8)	22.8 (6.3, 45.5)

NE = not estimable

<sup>\*</sup>Median duration of follow-up was 17.97 months (25<sup>th</sup>, 75<sup>th</sup> percentile: 12.32, 21.03) in the selpercatinib arm and 14.55 months (25<sup>th</sup>, 75<sup>th</sup> percentile: 9.69, 20.73) in the control arm. Data Cut-off date: 01 May 2023.

1.0 0.9 0.8 Progression-Free Survival Probability 0.7 0.6 0.5 0.4 0.3 0.2 ⊥⊥⊥ Retsevmo 0.1 <sup>⊥</sup> <sup>⊥</sup> <sup>⊥</sup> - Chemotherapy + pembrolizumab # At Risk Time from Randomization (Months) Chemotherapy + pembrolizumab

Figure 1. LIBRETTO-431: Kaplan-Meier plot of progression-free survival (BICR assessment, ITT-Pembrolizumab population)

Data Cut-off date: 01 May 2023

OS was not mature at the time of the primary PFS analysis. At the time of an updated descriptive interim analysis of OS (43% of prespecified OS events needed for the final analysis, with a data lock of 1 May 2024), in the ITT population, 75 events were observed across the two arms and the HR was 1.259 ([95% CI: 0.777, 2.040]; p=0.3496). At 30 months the estimated overall survival was 71% (95% CI: 63, 78) and 76% (95% CI: 66, 84) in the selpercatinib arm and the control arm, respectively. OS may be affected by the imbalance in post-progression therapies. Of 68 control arm patients who had disease progression, 50 patients (74%) received selpercatinib at progression. Of 71 selpercatinib arm patients who had disease progression, 16 (23%) received chemotherapy and/or immune checkpoint inhibitor therapy, and 44 (62%) continued receiving selpercatinib.

In the ITT-Pembrolizumab population, selpercatinib significantly delayed time to worsening of patient-reported NSCLC symptoms, as measured by the NSCLC-Symptom Assessment Questionnaire total score (≥ 2-point increase) compared with the control (HR: 0.34 [95% CI: 0.20, 0.55]; median time was not reached for selpercatinib arm versus 1.9 months [95% CI: 0.7, 6.6]) for the control arm. In addition, selpercatinib significantly delayed time to confirmed deterioration of physical function and maintained overall quality of life over time.

# LIBRETTO-001

Of the 362 *RET* fusion-positive NSCLC patients enrolled in LIBRETTO-001, 69 were treatment naïve. The median age was 63 years (range 23 years to 92 years). 62.3% of patients were female. 69.6% of patients were White, 18.8% were Asian, 5.8% were Black and 69.6% were never smokers. Most patients (98.6%) had metastatic disease at enrolment and 23.2% had CNS metastasis at baseline as assessed by investigator. ECOG performance status was reported as 0-1 (94.2%) or 2 (5.8%). The most common fusion partner was KIF5B (69.6%), followed by CCDC6 (14.5%) and then NCOA4 (1.4%). Efficacy results for treatment-naive RET fusion-positive NSCLC patients are summarised in Table 5.

Table 5 LIBRETTO-001: Objective response and duration of response

	Efficacy eligible patients IRC assessment	
N	69	
Objective response (CR + PR)		
% (95% CI)	82.6 (71.6, 90.7)	
Complete response n (%)	5 (7.2)	
Partial response n (%)	52 (75.4)	
<b>Duration of response (months)*</b>		
Median, 95% CI	20.23 (15.4, 29.5)	
Rate (%) of patients with duration of response		
$\geq$ 6 months (95% CI)	87.5 (75.5, 93.8)	
≥ 12 months (95% CI)	66.7 (52.4, 77.6)	

<sup>\*</sup>Median duration of follow-up was 37.09 months (25<sup>th</sup>, 75<sup>th</sup> percentile: 24.0, 45.1) Data Cut-off date: 13 January 2023.

# <u>Previously treated RET fusion-positive NSCLC</u>

A total of 247 patients had received prior platinum-based chemotherapy in Study LIBRETTO-001. The median age was 61 years (range 23 years to 81 years). 56.7% of patients were female. 43.7% of patients were White, 47.8% were Asian, 4.9% were Black, and 66.8% were never smokers. Most patients (98.8%) had metastatic disease at enrolment and 31.2% had CNS metastasis at baseline as assessed by investigator. ECOG performance status was reported as 0-1 (97.1%) or 2 (2.8%). The most common fusion partner was KIF5B (61.9%), followed by CCDC6 (21.5%) and then NCOA4 (2.0%). The median number of prior systemic therapies was 2 (range 1–15) and 43.3% (n = 107/247) received 3 or more prior systemic regimens; prior treatments included anti PD1/PD-L1 therapy (58.3%), multi-kinase inhibitor (MKI) (31.6%) and taxanes (34.8%); 41.3% had other systemic therapy. Efficacy results for previously treated RET fusion-positive NSCLC patients are summarised in Table 6.

Table 6 LIBRETTO-001: Objective response and duration of response

	Efficacy eligible patients IRC assessment	
N	247	
Objective response (CR + PR)		
% (95% CI)	61.5 (55.2, 67.6)	
Complete response n (%)	20 (8.1)	
Partial response n (%)	132 (53.4)	
Duration of response (months)*		
Median (95% CI)	31.6 (20.4, 42.3)	
Rate (%) of patients with duration of response		
≥ 6 months (95% CI)	87.0 (80.4, 91.5)	
≥ 12 months (95% CI)	73.0 (65.0, 79.5)	

<sup>\*</sup>Median duration of follow-up was 39.52 months (25<sup>th</sup>, 75<sup>th</sup> percentile: 24.6, 45.0) Data Cut-off date: 13 January 2023.

#### CNS response in RET fusion-positive NSCLC

In Study LIBRETTO-431 the CNS ORR assessed by BICR was 82.4% (14/17 95% CI: 56.6, 96.2) in the 17 patients with measurable brain metastases at baseline treated with selpercatinib, versus 58.3% (7/12 95% CI: 27.7 to 84.4) in the 12 patients in the control arm of the ITT-Pembrolizumab population. CR was observed in 6/17 (35.3%) of patients in the selpercatinib arm versus 2/12 (16.7%) patients in the control arm. With a median follow up time for DOR of 9.92 months (95% CI: 7.66, 18.10) in the selpercatinib arm and 12.68 months (95% CI: 2.79, NE) in the control arm, the median

DOR was not reached for selpercatinib (95% CI: 7.62, NE) compared to 13.4 months (95% CI: 3.45, NE) with control. In 192 patients with intracranial baseline scans available, the cause-specific hazard ratio for the time to CNS progression, as assessed by BICR, was 0.28; 95% CI: 0.12, 0.68 (HR of 0.17; 95% CI: 0.04, 0.69 for 150 patients without baseline intracranial metastases, and HR of 0.61; 95% CI: 0.19, 1.92 for 42 patients with baseline intracranial metastases). 8 patients (6.7%) in the selpercatinib arm had a first event of CNS progression compared to 13 patients (18.1%) in the control arm.

The CNS ORR assessed by IRC was 84.6% (22/26; 95% CI: 65.1, 95.6) in 26 patients with measurable disease in Study LIBRETTO-001. CR was observed in 7 (26.9%) patients and PR in 15 (57.5%) patients. The median CNS DOR was 9.36 months (95% CI: 7.4, 15.3).

# Systemic treatment-naive RET fusion-positive thyroid cancer

Of the *RET* fusion-positive thyroid cancer patients naive to systemic therapy other than radioactive iodine, and enrolled in LIBRETTO-001, 24 patients had the opportunity to be followed for at least 6 months and were considered efficacy eligible. The median age was 60.5 years (range 20 to 84 years). 58.3% of patients were male. 75% of patients were White. ECOG performance status was reported as 0-1 (95.8%) or 2 (4.2%). 100% of patients had a history of metastatic disease. 22 out of the 24 patients (91.7%) received radioactive iodine prior to enrolment and therefore were considered radioactive iodine refractory. The different histologies represented in the 24 patients included: papillary (n=23) and poorly differentiated (n=1). The most common fusion partner was CCDC6 (62.5%) followed by NCOA4 (29.2%). Efficacy results for systemic treatment-naive *RET* fusion-positive thyroid cancer patients are summarised in Table 7.

Table 7 LIBRETTO-001: Objective response and duration of response

	Efficacy eligible patients IRC assessment	
N	24	
Objective response (CR + PR)		
% (95% CI)	95.8 (78.9, 99.9)	
Complete response n (%)	5 (20.8)	
Partial response n (%)	18 (75.0)	
<b>Duration of response (months)*</b>		
Median (95% CI)	NE (42.8, NE)	
Rate (%) of patients with duration of		
response		
≥ 12 months (95% CI)	100.0 (NE, NE)	
≥ 24 months (95% CI)	90.9 (50.8, 98.7)	

NE = not estimable

Data Cut-off date: 13 January 2023

# Previously treated RET fusion-positive thyroid cancer

Of the *RET* fusion-positive thyroid cancer patients previously treated with systemic therapy other than Radioactive iodine, and enrolled in LIBRETTO-001, 41 patients had the opportunity to be followed for at least 6 months and were considered efficacy eligible. The median age was 58 years (range 25 to 88 years). 43.9% of patients were male. 58.5% of patients were White while 29.3% were Asian and 7.3% were Black. ECOG performance status was reported as 0-1 (92.7%) or 2 (7.3%). 100% of patients had metastatic disease. Patients had received a median of 3 prior systemic therapies (range: 1-7). The most common prior therapies included radioactive iodine (73.2%), MKI (85.4%). 9.8% had other systemic therapy. The different histologies represented in the 41 patients included: papillary (n = 31), poorly differentiated (n = 5), anaplastic (n = 4), and Hurthle cell (n = 1). The most common fusion partner was CCDC6 (61.0%) followed by NCOA4 (19.5%).

Efficacy results for previously treated RET fusion-positive thyroid cancer are summarised in Table 8.

<sup>\*</sup>Median duration of follow-up was 17.81 months (25<sup>th</sup>, 75<sup>th</sup> percentile: 9.2, 42.3)

Table 8 LIBRETTO-001: Objective response and duration of response

	Efficacy eligible patients IRC assessment
N	41
Objective response (CR + PR)	
% (95% CI)	85.4 (70.8, 94.4)
Complete response n (%)	5 (12.2)
Partial response n (%)	30 (73.2)
<b>Duration of response (months)*</b>	
Median (95% CI)	26.7 (12.1, NE)
Rate (%) of patients with duration of	
response	
≥ 12 months (95% CI)	71.7 (52.4, 84.2)
≥ 24 months (95% CI)	50.7 (30.4, 67.8)

NE = not estimable

Data Cut-off date: 13 January 2023.

#### Vandetanib and cabozantinib naïve RET-mutant medullary thyroid cancer (MTC)

#### LIBRETTO-531

The efficacy of Retsevmo in *RET*-mutant MTC was confirmed in LIBRETTO-531, a phase 3 multicenter, randomised, open-label comparator study, comparing selpercatinib to physician's choice of cabozantinib or vandetanib in patients with progressive, advanced, kinase inhibitor naïve, *RET*-mutant MTC. Adult or adolescent patients with histologically confirmed, unresectable, locally advanced, or metastatic MTC with no previous treatment with a kinase inhibitor were eligible. Patients received 160 mg of selpercatinib twice daily (starting dose) or physician's choice of cabozantinib (140 mg once daily) or vandetanib (300 mg once daily). Patients were stratified according to *RET* mutation (M918T vs. other), and the intended treatment if randomised to control arm (cabozantinib vs vandetanib). The primary efficacy outcome measure was PFS per RECIST 1.1 by BICR. Key secondary efficacy outcomes included treatment failure-free survival (TFFS) and comparative tolerability, and other secondary efficacy outcomes included OS and ORR/DOR by BICR.

Of the 291 patients enrolled and randomised in LIBRETTO-531 to form the ITT population, 193 were randomised to the selpercatinib arm, and 98 were randomised to the control arm. Of the 98 patients randomised to the control arm, 73 were stratified to cabozantinib, and 25 were stratified to vandetanib. The median age of patients in the ITT population was 55 years (range: 12 to 84 years). 37.1% of patients were female. 69.4% of patients were White, 27.7% were Asian, 2.9% were Black. Most patients (77%) had metastatic disease at enrolment. ECOG performance status was reported as 0-1 (98.3%) or 2 (1%). The most common mutation was M918T (62.5%). The study met its primary endpoint of improving PFS in the ITT population. Efficacy results for the ITT population are summarized in Table 9 and Figure 2.

<sup>\*</sup>Median duration of follow-up was 33.87 months (25<sup>th</sup>, 75<sup>th</sup> percentile: 12.9, 44.8)

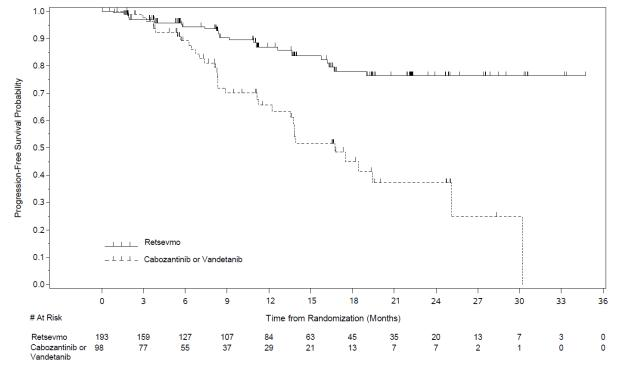
Table 9 LIBRETTO-531: Summary of efficacy data (BICR assessment, ITT population)

	Selpercatinib	Control (Cabozantinib or Vandetanib)
Progression-free survival	N = 193	N = 98
Median [months] (95% CI)	NE (NE, NE)	16.76 (12.22, 25.10)
Hazard ratio (95% CI)	0.280 (0.	165, 0.475)
Stratified log rank p-value	<0.	0001
30 months PFS rate (%) 95% CI	76.4 (66.5, 83.8)	24.8 (6.9, 48.3)
Treatment failure-free survival*	N = 193	N=98
Median [months] (95% CI)	NE (NE, NE)	13.93 (11.27, 25.10)
Hazard ratio (95% CI)	0.254 (0.153, 0.423)	
Stratified log rank p-value	<0.	0001
30 months TFFS rate (%) 95% CI	75.8 (65.9, 83.2)	25.3 (7.2, 48.8)
Objective response (CR + PR)		
% (95% CI)	69.4 (62.4, 75.8)	38.8 (29.1, 49.2)
Complete response n (%)	23 (11.9)	4 (4.1)
Partial response n (%)	111 (57.5)	34 (34.7)
Duration of response#		
Median [months] (95% CI)	NE (NE, NE)	16.56 (10.41, NE)
Rate (%) of patients with duration of		
response		
≥24 months (95% CI)	79.1 (66.9, 87.2)	NE (NE, NE)

 $\overline{NE} = not estimable$ 

Data Cut-off date: 22 May 2023

Figure 2. LIBRETTO-531: Kaplan-Meier plot of progression-free survival (BICR assessment, ITT population)



Data cut off: 22 May 2023

<sup>\*</sup>Treatment failure-free survival is defined as the time from randomization to the first occurrence of: documented radiographic disease progression per RECIST 1.1, or unacceptable toxicity leading to treatment discontinuation as assessed by the investigator, or death due to any cause.

<sup>\*</sup>Median duration of follow-up was 11.14 months (25th, 75th percentile: 5.62, 16.62) in the selpercatinib arm and 12.81 months (25th and 75th percentile: 6.34, 15.51) in the control arm.

At the time of the primary PFS analysis, 18 OS events were observed across the two arms. In the ITT population, the OS HR was 0.374 ([95% CI: 0.147, 0.949]). The censoring rate was 95.9% in the selpercatinib arm and 89.8% in the control arm.

Comparative tolerability was evaluated in 242 patients (selpercatinib arm, N=161; control arm, N=81). The selpercatinib arm had a statistically significantly lower proportion of time on treatment where patients reported "high side effect bother" (8%) than the control arm (24%) (95% CI: -23%, -10%, p<0.0001) as assessed by Functional Assessment of Cancer Therapy item GP5 response 3 "Quite a bit" or 4 "Very much".

At a later OS analysis, with a data lock of 11 March 2024, 26 events were observed across the two arms and the HR was 0.275 (95% CI: 0.124, 0.608). The PFS HR for this analysis was 0.202 (95% CI: 0.128, 0.320) and the ORR for selpercatinib was 82.4% compared to 43.9% for the control arm.

#### LIBRETTO-001

Of the 324 *RET*-mutant MTC patients enrolled in LIBRETTO-001, 143 were naïve to treatment with cabozantinib and vandetanib. Of these 116 were treatment naïve to other systemic therapy and 27 had previously received other systemic therapy. Among patients naïve to cabozantinib and vandetanib, the median age was 57 years (range 15 to 87 years). 2 patients (1.4%) were < 18 years of age. 58.0% of patients were male. 86.7% of patients were White, 5.6% were Asian, 1.4% were Black. Most patients (97.9%) had metastatic disease at enrolment. ECOG performance status was reported as 0-1 (95.9%) or 2 (4.2%). The most common mutation was M918T (60.1%), followed by extracellular cysteine mutations (23.8%). Efficacy results for cabozantinib and vandetanib treatment-naive *RET*-mutant MTC patients are summarised in Table 10.

Table 10 LIBRETTO-001: Objective response and duration of response

	Efficacy eligible patients IRC assessment	
N	143	
Objective response (CR + PR)	113	
% (95% CI)	82.5 (75.3, 88.4)	
Complete response n (%)	34 (23.8)	
Partial response n (%)	84 (58.7)	
<b>Duration of response (months)*</b>		
Median, 95% CI	NE (51.3, NE)	
Rate (%) of duration of response		
≥ 12 months (95% CI)	91.4 (84.6, 95.3)	
≥ 24 months (95% CI)	84.1 (75.9, 89.7)	

NE = not estimable,

#### Previously treated RET-mutant medullary thyroid cancer

Of the RET-mutant MTC patients enrolled in LIBRETTO-001, 152 were previously treated with cabozantinib and/or vandetanib, and considered efficacy eligible. The median age was 58 years (range 17 years to 90 years); 1 patient (0.7%) was < 18 years of age. 63.8% of patients were male. 90.1% of patients were White while 1.3% were Asian, and 1.3% were Black. ECOG performance status was reported as 0-1 (92.7%) or 2 (7.2%). 98.0% of patients had metastatic disease. The most common mutation was M918T (65.1%), followed by extracellular cysteine mutations (15.8%). 100% (n = 152) of patients received prior systemic therapy with a median of 2 prior systemic regimens and 27.6% (n = 42) received 3 or more prior systemic regimens.

Efficacy results for previously treated RET-mutant MTC are summarised in Table 11.

<sup>\*</sup>Median duration of follow-up was 39.4 months (25<sup>th</sup>, 75<sup>th</sup> percentile: 32.3, 45.4). Data cut-off date 13 January 2023.

Table 11 LIBRETTO-001: Objective response and duration of response

	Efficacy eligible patients IRC assessment
N	152
Objective response (CR + PR)	
% (95% CI)	77.6 (70.2, 84.0)
Complete response n (%)	19 (12.5)
Partial response n (%)	99 (65.1)
<b>Duration of response (months)*</b>	
Median (95% CI)	45.3 (33.6, NE)
Rate (%) of duration of response	
≥ 12 months (95% CI)	83.0 (74.6, 88.8)
≥ 24 months (95% CI)	66.4 (56.3, 74.7)

NE = not estimable

#### Other RET Fusion-Positive Solid Tumours

Efficacy was evaluated in 52 patients with *RET* fusion-positive tumours other than NSCLC and thyroid cancer with disease progression on or following prior systemic treatment or who had no satisfactory alternative treatment options. The median age was 54 years (range 21 to 85); 51.9% were female; 67.3% were White, 25.0% were Asian, and 5.8% were Black; ECOG performance status was 0-1 (92.3%) or 2 (7.7%) and 96.2% of patients had metastatic disease. Forty-seven patients (90.4%) received prior systemic therapy with a median of 2 prior systemic therapies (range 0 to 9) and 28.8% received 3 or more prior systemic therapies. No patients had been previously treated with a selective RET inhibitor. The most common cancers were pancreatic (25%), colon (25%), and salivary (7.7%). The most common fusion partners were NCOA4 (34.6%), CCDC6 (17.3%), and KIF5B (11.5%). Efficacy results for *RET* fusion-positive solid tumours other than NSCLC and thyroid cancer are summarized in Table 12 and Table 13.

Table 12 LIBRETTO-001: Objective response and duration of response

	Efficacy eligible patients IRC assessment
N	52
Objective response (CR+PR)	
% (95% CI)	44.2 (30.5, 58.7)
Complete response n (%)	3 (5.8)
Partial response n (%)	20 (38.5)
<b>Duration of Response (months)*</b>	
Median (95% CI)	37.19 (13.3, NE)
Rate (%) of duration of response	
≥ 6 months (95% CI)	84.7 (59.5, 94.8)
≥ 12 months (95% CI)	79 (53.1, 91.6)

<sup>\*</sup>Median duration of follow-up was 28.55 months (25<sup>th</sup>, 75<sup>th</sup> percentile: 11.2, 40.9)

NE = not estimable

Data cut-off date 13 January 2023

<sup>\*</sup>Median duration of follow-up was 38.3 months (25<sup>th</sup>, 75<sup>th</sup> percentile: 23.0, 46.1). Data cut-off date 13 January 2023.

Table 13 LIBRETTO-001: Objective response and duration of response by Tumour Type

	Patients	ORR (IRC asses	ssment)	DOR
Tumour Type	(N = 52)	n (%)	95% CI	Range (months)
Pancreatic	13	7 (53.8)	25.1, 80.8	2.50, 52.14
Colorectal	13	4 (30.8)	9.1, 61.4	1.84+, 13.31
Salivary	4	2 (50.0)	6.8, 93.2	5.72, 37.19
Cholangiocarcinoma	3	1 (33.3)	0.8, 90.6	14.82
Unknown primary	3	1 (33.3)	0.8, 90.6	9.23
Sarcoma	3	1 (33.3)	0.8, 90.6	31.44+
Breast	2	PR, CR	NA	2.30+, 17.28
Xanthogranuloma	2	NE, NE <sup>a</sup>	NA	NA
Carcinoma of the skin	2	NE, PR	NA	14.82+
Carcinoid	1	PR	NA	40.94+
Ovarian	1	PR	NA	28.55+
Pulmonary carcinosarcoma	1	NE	NA	NA
Rectal neuroendocrine	1	NE	NA	NA
Small intestine	1	CR	NA	24.54
Neuroendocrine	1	PR	NA	3.54+
Small cell lung cancer	1	SD	NA	NA

<sup>+</sup> denotes ongoing response.

CI = confidence interval, CR = complete response, DOR = duration of response, NA = not applicable, NE = not evaluable, ORR = objective response rate, PR = partial response, SD = stable disease. Data cut-off date 13 January 2023

Due to the rarity of RET fusion-positive cancer, patients were studied across multiple tumour types with a limited number of patients in some tumour types, causing uncertainty in the ORR estimate per tumour type. The ORR in the total population may not reflect the expected response in a specific tumour type.

# Paediatric population

As of 13 January 2023, 10 patients with *RET* fusion-positive thyroid cancer aged 12 to ≤21 years have been treated in LIBRETTO-121, an ongoing Phase 1/2 study in paediatric patients with an advanced solid or primary CNS tumour harbouring an activating RET alteration. Of these 10 patients, 8 patients were less than 18 years of age. Of the 10 patients, 4 were previously treated with radioactive iodine only, 2 had received prior systemic therapy that did not include radioactive iodine and 4 were not previously treated with any systemic therapy. For all 10 patients, per IRC, objective response rate was 60.0% (95% CI: 26.2, 87.8). 3 patients had confirmed complete response whilst 3 patients had confirmed partial response.

The European Medicines Agency has waived the obligation to submit the results of studies with selpercatinib in patients aged 6 months and below in solid tumours (see section 4.2 for information on paediatric use).

<sup>&</sup>lt;sup>a</sup> One xanthogranuloma patient had disease that could not be evaluated by IRC due to skin being the only site of disease. Based on investigator assessment, this patient had a CR.

The European Medicines Agency has deferred the obligation to submit the results of studies with selpercatinib in one or more subsets of the paediatric population in relapsed/refractory solid tumours, including RET fusion-positive solid tumours, RET-mutant medullary thyroid cancer, and other tumours with RET alteration/activation (see section 4.2 for information on paediatric use).

# Conditional approval

This medicinal product has been authorised under a so-called 'conditional approval' scheme. This means that further evidence on this medicinal product is awaited. The European Medicines Agency will review new information on this medicinal product at least every year and this SmPC will be updated as necessary.

# 5.2 Pharmacokinetic properties

The pharmacokinetics of selpercatinib were evaluated in patients with locally advanced or metastatic solid tumours administered 160 mg twice daily unless otherwise specified. Steady-state selpercatinib AUC and  $C_{max}$  increased in a linear to supra-dose proportional manner over the dose range of 20 mg once daily to 240 mg twice daily.

Steady-state was reached by approximately 7 days and the median accumulation ratio after administration of 160 mg twice daily was 3.4-fold. Mean steady-state selpercatinib [coefficient of variation (CV%)] C<sub>max</sub> was 2 980 (53%) ng/mL and AUC0-24h was 51 600 (58%) ng\*h/mL.

*In vivo* studies indicate that selpercatinib is a mild inhibitor of P-gp.

*In vitro* studies indicate that selpercatinib does not inhibit or induce CYP1A2, CYP2B6, CYP2C9, CYP2C19, or CYP2D6 at clinically relevant concentrations.

*In vitro* studies indicate that selpercatinib inhibits MATE1, and BCRP, but does not inhibit OAT1, OAT3, OCT1, OCT2, OATP1B1, OATP1B3, BSEP, and MATE2-K at clinically relevant concentrations. Selpercatinib may increase serum creatinine by decreasing renal tubular secretion of creatinine via inhibition of MATE1.

The hard capsule and film-coated tablet dosage forms of selpercatinib are bioequivalent.

#### Absorption

After an oral dose of 160 mg, Retsevmo was rapidly absorbed, with  $T_{max}$  of approximately 2 hours. Geometric mean absolute oral bioavailability was 73.2% (range: 60.2-81.5%).

#### Effect of food

Compared to selpercatinib AUC and  $C_{max}$  in the fasted state, selpercatinib AUC was increased by 9% and  $C_{max}$  was reduced by 14% after oral administration of a single 160 mg dose to healthy subjects taken with a high-fat meal. These changes were not considered to be clinically relevant. Therefore, selpercatinib can be taken with or without food.

#### Distribution

Selpercatinib mean (CV%) volume of distribution ( $V_{ss}/F$ ), estimated by Population PK analysis, is 203.1 (69%) L following oral administration of selpercatinib in adult patients. Selpercatinib is 96% bound to human plasma proteins *in vitro* and binding is independent of concentration. The blood-to-plasma concentration ratio is 0.7.

#### Biotransformation

Selpercatinib is metabolized predominantly by CYP3A4. Following oral administration of a single [14C] radiolabeled 160 mg dose of selpercatinib to healthy subjects, unchanged selpercatinib constituted 86% of the measured radioactive components in plasma.

#### Elimination

The mean (CV%) clearance (CL/F) of selpercatinib is 5.5 (45%) L/h and the half-life is 26.5 hours following oral administration of selpercatinib in adult patients. Following oral administration of a single [14C] radiolabeled 160 mg dose of selpercatinib to healthy subjects, 69% (14% unchanged) of the administered radioactivity was recovered in faeces and 24% (11.5% unchanged) was recovered in urine.

#### Special populations

# Age, gender and body weight

Age (range: 12 years to 92 years) or gender had no clinically meaningful effect on the pharmacokinetics of Retsevmo. Patients with a body weight < 50 kg should start Retsevmo treatment with a dose of 120 mg twice daily, while patients  $\ge 50 \text{ kg}$  should start Retsevmo treatment with a dose of 160 mg twice daily.

# Hepatic impairment

Selpercatinib  $AUC_{0-\infty}$  increased by 7% in subjects with mild, 32% in subjects with moderate Child-Pugh classification. Thus, selpercatinib exposure (AUC) in subjects with mild and moderate hepatic impairment (Child-Pugh class A and B) is comparable to exposure in healthy subjects when a dose of 160 mg is administered.

Selpercatinib  $AUC_{0-\infty}$  increased by 77% in subjects with severe hepatic impairment (Child-Pugh class C). There is limited clinical data on the safety of selpercatinib in patients with severe hepatic impairment. Therefore, dose modification is recommended for patients with severe hepatic impairment (section 4.2).

#### Renal impairment

In a clinical pharmacology study using single dose selpercatinib 160 mg, exposure (AUC) was unchanged in subjects with mild, moderate, or severe renal impairment. End stage renal disease (eGFR <15 ml/min) and dialysis patients have not been studied.

#### Paediatric population

Based on limited pharmacokinetic data, the  $C_{max}$  and AUC was similar in adolescent patients, 12-18 years of age, and in adults.

# 5.3 Preclinical safety data

Repeat-dose studies were conducted in juvenile and adolescent/adult rats and adolescent/adult minipigs to characterize toxicity. Target organs of toxicity common to the rat and minipig were hematopoietic system, lymphoid tissues, tongue, pancreas, gastro-intestinal tract, epiphyseal growth plate, and male reproductive tissues. In general, toxicities in these organs were reversible; the exceptions were the testicular toxicity in adolescent/adult and juvenile animals, and changes in growth plates in juvenile rats. Reversible toxicity was observed in the ovaries in minipigs only. At high doses, gastrointestinal toxicity caused morbidity at exposures in minipigs that were generally lower than exposures determined in humans at the recommended dose. In one minipig study, females exhibited a slight, reversible increase in QTc prolongation of approximately 12% compared to controls and 7 % compared to pre-dose values. Target organs of toxicity observed only in rats were incisor tooth, liver, vagina, lungs, Brunner's gland, and multi-tissue mineralization associated with hyperphosphatemia. These toxicities only occurring in these organs in rats were reversible.

# Juvenile toxicity

Selpercatinib exposure approximately 0.5-2 times the exposure in adult humans caused mortality in rats younger than 21 days old. Comparable exposure was tolerated in rats aged 21 days and older.

Juvenile and adolescent/adult rats and adolescent/adult minipigs with open growth plates administered selpercatinib exhibited microscopic changes of hypertrophy, hyperplasia, and dysplasia of growth plate cartilage (physis). In juvenile rats, the dysplasia at the growth plates was irreversible and associated with decreased femur length and reductions in bone mineral density. Skeletal changes were observed at exposure levels equivalent to those seen in adult patients taking the recommended dose of 160 mg BID.

Juvenile male rats administered selpercatinib and allowed to reach reproductive age after cessation of administration, exhibited decreased reproductive performance when mated with untreated female rats. Decreased fertility and copulation indices, increased pre- and post-implantation losses, and decreased number of viable embryos, were observed at an exposure approximately 3.4 times the efficacious exposure in adults.

#### Genotoxicity

Selpercatinib is not genotoxic at therapeutic doses. In an *in vivo* micronucleus assay in rats, selpercatinib was positive at concentrations >7 times the  $C_{max}$  at the human dose of 160 mg twice daily. In an *in vitro* micronucleus assay in human peripheral blood lymphocytes, an equivocal response was observed at a concentration approximately 485 times the  $C_{max}$  at the human dose.

#### Mutagenesis

Selpercatinib did not cause mutations in a bacterial mutagenicity assay.

# Carcinogenesis

Long-term studies to assess the carcinogenic potential of selpercatinib have not been performed.

#### Embryotoxicity / Teratogenicity

Based on data from animal reproduction studies and its mechanism of action, selpercatinib can cause foetal harm when administered to a pregnant woman. Administration of selpercatinib to pregnant rats during organogenesis at maternal exposures that were approximately equal to those observed at the recommended human dose of 160 mg twice daily resulted in embryolethality and malformations.

#### Reproduction toxicity

Results of studies conducted in rats and minipigs suggest that selpercatinib could impair fertility in males and females.

In a fertility study in male rats, dose-dependent germ cell depletion and spermatid retention were observed at subclinical AUC-based exposure levels (0.2 times the clinical exposure at the recommended human dose). These effects were associated with reduced organ weights, reduced sperm motility, and an increase in the number of abnormal sperm at AUC-based exposure levels approximately twice the clinical exposure at the recommended human dose. Microscopic findings in the fertility study in male rats were consistent with effects in repeat dose studies in rats and minipigs, in which dose-dependent, non-reversible testicular degeneration was associated with reduced luminal sperm in the epididymis at subclinical AUC-based exposure levels (0.1 to 0.4 times the clinical exposure at the recommended human dose).

In a fertility and early embryonic study in female rats, a reduction in the number of estrous cycles as well as embryolethality were observed at AUC-based exposure levels approximately equal to clinical exposure at the recommended human dose. In repeat-dose studies in rats, reversible vaginal mucification with individual cell cornification and altered estrous cycles were noted at clinically relevant AUC-based exposure levels. In minipigs, decreased corpora lutea and/or corpora luteal cysts were observed at subclinical AUC-based clinical exposure levels (0.07 to 0.3 times the clinical exposure at the recommended human dose).

#### 6. PHARMACEUTICAL PARTICULARS

# 6.1 List of excipients

# Capsule content

Cellulose, microcrystalline Silica, colloidal anhydrous

#### Capsule shell

Retsevmo 40 mg hard capsules Gelatin Titanium dioxide (E171) Iron Oxide (E172)

Retsevmo 80 mg hard capsules Gelatin Titanium dioxide (E171) Brilliant Blue FCF (E133)

#### Capsules black ink composition

Shellac
Ethanol (96 per cent),
Isopropyl alcohol
Butanol
Propylene glycol
Water, purified
Ammonia solution, concentrated
Potassium hydroxide
Iron oxide black

# 6.2 Incompatibilities

Not applicable.

#### 6.3 Shelf life

3 years.

#### 6.4 Special precautions for storage

This medicinal product does not require any special storage conditions.

#### 6.5 Nature and contents of container

#### Plastic bottle

Each pack contains 1 HDPE bottle with a plastic screw cap.

Retsevmo 40 mg hard capsules

Retsevmo 40 mg hard capsules is supplied as a 60 count HDPE bottle.

Retsevmo 80 mg hard capsules

Retsevmo 80 mg hard capsules is supplied as 60 count HDPE bottle or 120 count HDPE bottle.

# Blister pack

Retsevmo 40 mg hard capsules

Supplied as PCTFE/PVC blisters sealed with an aluminium foil in a blister card, in packs of 14, 42, 56 or 168 hard capsules.

Retsevmo 80 mg hard capsules

Supplied as PCTFE/PVC blisters sealed with an aluminium foil in a blister card, in packs of 14, 28, 56 or 112 hard capsules.

Not all pack sizes may be marketed.

# 6.6 Special precautions for disposal

Any unused medicinal product or waste material should be disposed of in accordance with local requirements.

#### 7. MARKETING AUTHORISATION HOLDER

Eli Lilly Nederland B.V. Papendorpseweg 83 3528BJ Utrecht The Netherlands

# 8. MARKETING AUTHORISATION NUMBER(S)

EU/1/20/1527/001

EU/1/20/1527/002

EU/1/20/1527/003

EU/1/20/1527/004

EU/1/20/1527/005

EU/1/20/1527/006

EU/1/20/1527/007

EU/1/20/1527/008

EU/1/20/1527/009

EU/1/20/1527/010

EU/1/20/1527/011

# 9. DATE OF FIRST AUTHORISATION/RENEWAL OF THE AUTHORISATION

Date of first authorisation: 11 February 2021 Date of latest renewal: 13 January 2025

# 10. DATE OF REVISION OF THE TEXT

Detailed information on this medicinal product is available on the website of the European Medicines Agency <a href="https://www.ema.europa.eu">https://www.ema.europa.eu</a>.

This medicinal product is subject to additional monitoring. This will allow quick identification of new safety information. Healthcare professionals are asked to report any suspected adverse reactions. See section 4.8 for how to report adverse reactions.

#### 1. NAME OF THE MEDICINAL PRODUCT

Retsevmo 40 mg film-coated tablets Retsevmo 80 mg film-coated tablets Retsevmo 120 mg film-coated tablets Retsevmo 160 mg film-coated tablets

# 2. QUALITATIVE AND QUANTITATIVE COMPOSITION

# Retsevmo 40 mg film-coated tablets

Each film-coated tablet contains 40 mg selpercatinib.

#### Retsevmo 80 mg film-coated tablets

Each film-coated tablet contains 80 mg selpercatinib.

#### Retsevmo 120 mg film-coated tablets

Each film-coated tablet contains 120 mg selpercatinib.

#### Retsevmo 160 mg film-coated tablets

Each film-coated tablet contains 160 mg selpercatinib.

For the full list of excipients, see section 6.1.

#### 3. PHARMACEUTICAL FORM

Film-coated tablet (tablet).

# Retsevmo 40 mg film-coated tablets

Light grey, round tablet debossed on one side with "5340" and debossed with "Ret 40" on the other. The diameter of the tablet is approximately 6 mm.

# Retsevmo 80 mg film-coated tablets

Dark red-purple, round tablet debossed on one side with "6082" and debossed with "Ret 80" on the other. The diameter of the tablet is approximately 7.3 mm.

#### Retsevmo 120 mg film-coated tablets

Light purple, round tablet debossed on one side with "6120" and debossed with "Ret 120" on the other. The diameter of the tablet is approximately 8.75 mm.

#### Retsevmo 160 mg film-coated tablets

Light pink, round tablet debossed on one side with "5562" and debossed with "Ret 160" on the other. The diameter of the tablet is approximately 9.75 mm.

#### 4. CLINICAL PARTICULARS

# 4.1 Therapeutic indications

Retsevmo as monotherapy is indicated for the treatment of adults with:

- advanced RET fusion-positive non-small cell lung cancer (NSCLC) not previously treated with a RET inhibitor
- advanced *RET* fusion-positive solid tumours, when treatment options not targeting RET provide limited clinical benefit, or have been exhausted (see sections 4.4 and 5.1)

Retsevmo as monotherapy is indicated for the treatment of adults and adolescents 12 years and older with:

- advanced RET fusion-positive thyroid cancer who are radioactive iodine-refractory (if radioactive iodine is appropriate)
- advanced RET-mutant medullary thyroid cancer (MTC)

#### 4.2 Posology and method of administration

Retsevmo therapy should be initiated and supervised by physicians experienced in the use of anti-cancer therapies.

# **RET** testing

The presence of a *RET* gene mutation (MTC) or fusion (all other tumour types) should be confirmed by a validated test prior to initiation of treatment with Retsevmo.

#### Posology

The recommended dose of Retsevmo based on body weight is:

- Less than 50 kg: 120 mg twice daily.
- 50 kg or greater: 160 mg twice daily.

If a patient vomits or misses a dose, the patient should be instructed to take the next dose at its scheduled time; an additional dose should not be taken.

Treatment should be continued until disease progression or unacceptable toxicity.

The current selpercatinib dose should be reduced by 50% if co-administering with a strong CYP3A inhibitor. If the CYP3A inhibitor is discontinued, the selpercatinib dose should be increased (after 3-5 half-lives of the inhibitor) to the dose that was used before starting the inhibitor.

# Dose adjustments

Management of some adverse reactions may require dose interruption and/or dose reduction. Retsevmo dose modifications are summarised in Table 1 and Table 2.

Table 2 Recommended dose modifications for Retsevmo for adverse reactions based on body weight

Dose modification	Adults and adolescents ≥50 Kg	Adults and adolescents <50 Kg	
Starting dose	160 mg orally twice daily	120 mg orally twice daily	
First dose reduction	120 mg orally twice daily	80 mg orally twice daily	
Second dose reduction	80 mg orally twice daily	40 mg orally twice daily	
Third dose reduction	40 mg orally twice daily	Not applicable	

Table 2 Recommended dose modifications for adverse reactions

Adverse drug		Dose modification
reaction (ADR)		
Increased ALT or AST	Grade 3 or Grade 4	<ul> <li>Suspend dose until toxicity resolves to baseline (see sections 4.4 and 4.8). Resume at a dose reduced by 2 levels.</li> <li>If after at least 2 weeks selpercatinib is tolerated without recurrent increased ALT or AST, increase dosing by 1 dose level.</li> <li>If selpercatinib is tolerated without recurrence for at least 4 weeks, increase to dose taken prior to the onset of Grade 3 or 4 increased AST or ALT.</li> <li>Permanently discontinue selpercatinib if Grade 3 or 4 ALT or AST increases recur despite dose modifications.</li> </ul>
Hypersensitivity	All Grades	<ul> <li>Suspend dose until toxicity resolves and begin corticosteroids at a dose of 1 mg/kg (see sections 4.4 and 4.8). Resume selpercatinib at 40 mg twice daily while continuing steroid treatment. Discontinue selpercatinib for recurrent hypersensitivity.</li> <li>If after at least 7 days, selpercatinib is tolerated without recurrent hypersensitivity, incrementally increase the selpercatinib dose by 1 dose level each week, until the dose taken prior to the onset of hypersensitivity is reached. Taper steroid dose after selpercatinib has been tolerated for at least 7 days at the final dose.</li> </ul>
QT interval prolongation	Grade 3	<ul> <li>Suspend dose for QTcF intervals &gt;500 ms until the QTcF returns to &lt;470 ms or baseline (see section 4.4).</li> <li>Resume selpercatinib treatment at the next lower dose level.</li> </ul>

	Grade 4	Permanently discontinue     selpercatinib if QT prolongation     remains uncontrolled after two dose     reductions or if the patient has signs     or symptoms of serious arrhythmia.
Hypertension	Grade 3	<ul> <li>Patient blood pressure should be controlled before starting treatment.</li> <li>Selpercatinib should be suspended temporarily for medically significant hypertension until controlled with antihypertensive therapy. Dosing should be resumed at the next lower dose if clinically indicated (see sections 4.4 and 4.8).</li> </ul>
	Grade 4	<ul> <li>Selpercatinib should be discontinued permanently if medically significant hypertension cannot be controlled.</li> </ul>
Haemorrhagic events	Grade 3	<ul> <li>Selpercatinib should be suspended until recovery to baseline. Resume at a reduced dose.</li> <li>If Grade 3 events reoccur following dose modification, permanently discontinue selpercatinib.</li> </ul>
	Grade 4	<ul> <li>Permanently discontinue selpercatinib.</li> </ul>
Interstitial lung disease (ILD)/Pneumonitis	Grade 2	<ul> <li>Withhold selpercatinib until resolution.</li> <li>Resume at a reduced dose.</li> <li>Discontinue selpercatinib for recurrent ILD/pneumonitis</li> </ul>
	Grade 3 or Grade 4	Discontinue selpercatinib.
Other adverse reactions	Grade 3 or Grade 4	<ul> <li>Selpercatinib should be suspended until recovery to baseline. Resume at a reduced dose.</li> <li>If Grade 4 events reoccur following dose modification, permanently discontinue selpercatinib.</li> </ul>

# Special populations

# **Elderly**

No dose adjustment is required based on age (see section 5.2).

No overall differences were observed in the treatment emergent adverse events or effectiveness of selpercatinib between patients who were  $\geq$ 65 years of age and younger patients. Limited data are available in patients  $\geq$ 75 years.

# Renal impairment

Dose adjustment is not necessary in patients with mild, moderate or severe renal impairment. There are no data in patients with end stage renal disease, or in patients on dialysis (section 5.2).

# Hepatic impairment

Close monitoring of patients with impaired hepatic function is important. No dose adjustment is required for patients with mild (Child-Pugh class A) or moderate (Child-Pugh class B) hepatic

impairment. Patients with severe (Child-Pugh class C) hepatic impairment should be dosed with 80 mg selpercatinib twice daily (section 5.2).

# Paediatric population

Retsevmo should not be used in children aged less than 12 years.

There is no data in children or adolescents with RET fusion-positive tumours except RET fusion-positive thyroid cancer.

Retsevmo is intended to be used from the age of 12 years for the treatment of patients with RET-mutant MTC and RET fusion-positive thyroid cancer (see section 5.1). In RET-mutant MTC and RET fusion-positive thyroid cancer, there are very limited data available in children or adolescents aged less than 18 years. Patients should be dosed according to body weight (see section 4.2). Based on results from a preclinical study (see section 5.3), open growth plates in adolescent patients should be monitored. Dose interruption or discontinuation should be considered based on the severity of any growth plate abnormalities and an individual risk-benefit assessment.

#### Method of administration

Retseymo is for oral use.

The tablets should be swallowed whole to ensure consistent performance (patients should not crush, chew, or split the tablet before swallowing), and can be taken with or without food. In case of difficulty swallowing the larger tablets whole, patients may consider taking multiple units of the smaller tablets to achieve the required dose.

Patients should take the doses at approximately the same time every day.

Retsevmo must be accompanied by a meal if used concomitantly with a proton pump inhibitor (see section 4.5).

Retsevmo should be administered 2 hours before or 10 hours after H<sub>2</sub> receptor antagonists (see section 4.5).

# 4.3 Contraindications

Hypersensitivity to the active substance or to any of the excipients listed in section 6.1.

#### 4.4 Special warnings and precautions for use

#### Efficacy across tumour types

The benefit of selpercatinib has been established in single arm trials encompassing a relatively small sample of patients whose tumours exhibit RET gene fusions. Favourable effects of selpercatinib have been shown on the basis of objective response rate and response duration in a limited number of tumour types. The effect may be quantitatively different depending on tumour type, as well as on concomitant genomic alterations (see section 5.1). For these reasons, selpercatinib should only be used if there are no treatment options for which clinical benefit has been established, or where such treatment options have been exhausted (i.e., no satisfactory treatment options).

# Interstitial Lung Disease (ILD)/Pneumonitis

Severe, life-threatening, or fatal cases of ILD/pneumonitis have been reported in patients treated with selpercatinib (see section 4.8). Patients should be monitored for pulmonary symptoms indicative of ILD/pneumonitis. Selpercatinib should be withheld, and patients should be promptly investigated for ILD if they present with acute or worsening of respiratory symptoms which may be indicative of ILD (e.g., dyspnoea, cough, and fever), and treated as medically appropriate. Based on the severity of ILD/pneumonitis, the dose of selpercatinib should be interrupted, reduced, or permanently discontinued (see section 4.2).

#### Increased alanine aminotransferase (ALT)/ aspartate aminotransferase (AST)

Grade  $\geq 3$  increased ALT and Grade  $\geq 3$  increased AST were reported in patients receiving selpercatinib (see section 4.8). ALT and AST should be monitored prior to the start of selpercatinib therapy, every 2 weeks during the first 3 months of treatment, monthly for the next 3 months of treatment, and otherwise as clinically indicated. Based on the level of ALT or AST elevations, selpercatinib may require dose modification (see section 4.2).

#### Hypertension

Hypertension was reported in patients receiving selpercatinib (see section 4.8). Patient blood pressure should be controlled before starting selpercatinib treatment, monitored during selpercatinib treatment and treated as needed with standard anti-hypertensive therapy. Based on the level of increased blood pressure, selpercatinib may require dose modification (see section 4.2). Selpercatinib should be discontinued permanently if medically significant hypertension cannot be controlled with antihypertensive therapy.

#### QT interval prolongation

QT interval prolongation was reported in patients receiving selpercatinib (see section 5.1). Selpercatinib should be used with caution in patients with such conditions as congenital long QT syndrome or acquired long QT syndrome or other clinical conditions that predispose to arrhythmias. Patients should have a QTcF interval of ≤470 ms and serum electrolytes within normal range before starting selpercatinib treatment. Electrocardiograms and serum electrolytes should be monitored in all patients after 1 week of selpercatinib treatment, at least monthly for the first 6 months and otherwise, as clinically indicated, adjusting frequency based upon risk factors including diarrhoea, vomiting, and/or nausea. Hypokalaemia, hypomagnesaemia and hypocalcaemia should be corrected prior to initiating selpercatinib and during treatment. Monitor the QT interval with ECGs more frequently in patients who require treatment with concomitant medicinal products known to prolong the QT interval.

Selpercatinib may require dose interruption or modification (see section 4.2).

#### Hypothyroidism

Hypothyroidism has been reported in patients receiving selpercatinib (see section 4.8). Baseline laboratory measurement of thyroid function is recommended in all patients. Patients with pre-existing hypothyroidism should be treated as per standard medical practice prior to the start of selpercatinib treatment. All patients should be observed closely for signs and symptoms of thyroid dysfunction during selpercatinib treatment. Thyroid function should be monitored periodically throughout treatment with selpercatinib. Patients who develop thyroid dysfunction should be treated as per standard medical practice, however patients could have an insufficient response to substitution with levothyroxine (T4) as selpercatinib may inhibit the conversion of levothyroxine to triiodothyronine (T3) and supplementation with liothyronine may be needed (see section 4.5).

#### Strong CYP3A4 inducers

Concomitant use of strong CYP3A4 inducers should be avoided due to the risk of decreased efficacy of selpercatinib (see section 4.5).

# Women of childbearing potential/Contraception in females and males

Women of childbearing potential must use highly effective contraception during treatment and for at least one week after the last dose of selpercatinib. Men with female partners of childbearing potential should use effective contraception during treatment and for at least one week after the last dose of selpercatinib (see section 4.6).

#### Fertility

Based on nonclinical safety findings, male and female fertility may be compromised by treatment with Retsevmo (see sections 4.6 and 5.3). Both men and women should seek advice on fertility preservation before treatment.

# Hypersensitivity

Hypersensitivity was reported in patients receiving selpercatinib with a majority of events observed in patients with NSCLC previously treated with anti-PD-1/PD-L1 immunotherapy (see section 4.8). Signs and symptoms of hypersensitivity included fever, rash and arthralgias or myalgias with concurrent decreased platelets or elevated aminotransferases.

Suspend selpercatinib if hypersensitivity occurs, and begin steroid treatment. Based on the grade of hypersensitivity reactions, selpercatinib may require dose modification (see section 4.2). Steroids should be continued until patient reaches target dose and then tapered. Permanently discontinue selpercatinib for recurrent hypersensitivity.

# Haemorrhages

Serious including fatal haemorrhagic events were reported in patients receiving selpercatinib (see section 4.8).

Permanently discontinue selpercatinib in patients with life-threatening or recurrent severe haemorrhage (see section 4.2).

# Tumour lysis syndrome (TLS)

Cases of TLS have been observed in patients treated with selpercatinib. Risk factors for TLS include high tumour burden, pre-existing chronic renal insufficiency, oliguria, dehydration, hypotension, and acidic urine. These patients should be monitored closely and treated as clinically indicated, and appropriate prophylaxis including hydration should be considered.

# Epiphysiolysis of the femoral head in Paediatric Patients

Epiphysiolysis of the femoral head has been reported in paediatric patients (<18 years of age) receiving selpercatinib (see section 4.8). Patients should be monitored for symptoms indicative of epiphysiolysis of the femoral head and treated as medically and surgically appropriate.

#### Sodium

This medicinal product contains less than 1 mmol sodium (23 mg) per tablet, that is to say essentially 'sodium-free'.

#### 4.5 Interaction with other medicinal products and other forms of interaction

# Effects of other medicinal products on the pharmacokinetics of selpercatinib

Selpercatinib metabolism is through CYP3A4. Therefore, medicinal products that can influence CYP3A4 enzyme activity may alter the pharmacokinetics of selpercatinib.

Selpercatinib is a substrate for P-glycoprotein (P-gp) and Breast Cancer Resistance Protein (BCRP) *in vitro*, however these transporters do not appear to limit the oral absorption of selpercatinib, as its oral bioavailability is 73% and its exposure was increased minimally by co-administration of the P-gp inhibitor rifampicin (increase of approximately 6.5% and 19% in selpercatinib AUC<sub>0-24</sub> and C<sub>max</sub>, respectively).

Agents that may increase selpercatinib plasma concentrations

Co-administration of a single 160 mg selpercatinib dose with itraconazole, a strong CYP3A inhibitor, increased the  $C_{max}$  and AUC of selpercatinib by 30% and 130%, respectively, compared to selpercatinib given alone. If strong CYP3A and/or P-gp inhibitors, including, but not limited to, ketoconazole, itraconazole, voriconazole, ritonavir, saquinavir, telithromycin, posaconazole and nefazodone, have to be co-administered, the dose of selpercatinib should be reduced (see section 4.2).

#### Agents that may decrease selpercatinib plasma concentrations

Co-administration of rifampicin, a strong CYP3A4 inducer resulted in a decrease of approximately 87% and 70% in selpercatinib AUC and  $C_{max}$ , respectively, compared to selpercatinib alone, therefore the concomitant use of strong CYP3A4 inducers including, but not limited to, carbamazepine, phenobarbital, phenytoin, rifabutin, rifampicin and St. John's Wort (*Hypericum perforatum*), should be avoided.

# Effects of selpercatinib on the pharmacokinetics of other medicinal products (increase in plasma concentration)

#### Sensitive CYP2C8 substrates

Selpercatinib increased the  $C_{max}$  and AUC of repaglinide (a substrate of CYP2C8) by approximately 91% and 188% respectively. Therefore, co-administration with sensitive CYP2C8 substrates (e.g., odiaquine, cerivastatin, enzalutamide, paclitaxel, repaglinide, torasemide, sorafenib, rosiglitazone, buprenorphine, selexipag, dasabuvir and montelukast), should be avoided.

#### Sensitive CYP3A4 substrates

Selpercatinib increased C<sub>max</sub> and AUC of midazolam (a CYP3A4 substrate) by approximately 39% and 54%, respectively. Therefore, concomitant use with sensitive CYP3A4 substrates, (e.g., alfentanil, avanafil, buspirone, conivaptan, darifenacin, darunavir, ebastine, lomitapide, lovastatin, midazolam, naloxegol, nisoldipine, saquinavir, simvastatin, tipranavir, triazolam, vardenafil), should be avoided.

# Co-administration with medicinal products that affect gastric pH

Selpercatinib has pH-dependent solubility, with decreased solubility at higher pH. No clinically significant differences in selpercatinib pharmacokinetics were observed when co-administered with multiple daily doses of ranitidine (H<sub>2</sub> receptor antagonist) given 2 hours after the selpercatinib dose.

# Co-administration with medicinal products that are proton pump inhibitors

Co-administration with multiple daily doses of omeprazole (a proton pump inhibitor) decreased selpercatinib  $AUC_{0\text{-}INF}$  and  $C_{max}$  when selpercatinib was administered fasting. Co-administration with multiple daily doses of omeprazole did not significantly change the selpercatinib  $AUC_{0\text{-}INF}$  and  $C_{max}$  when Retsevmo was administered with food.

#### Co-administration with medicinal products that are substrates of transporters

Selpercatinib inhibits the renal transporter multidrug and toxin extrusion protein 1 (MATE1). *In vivo* interactions of selpercatinib with clinically relevant substrates of MATE1, such as creatinine, may occur (see section 5.2).

Selpercatinib is an *in vitro* inhibitor of P-gp and BCRP. *In vivo*, selpercatinib increased Cmax and AUC of dabigatran, a P-gp substrate, by 43% and 38%, respectively. Therefore, caution should be used when taking a sensitive P-gp substrate (e.g., fexofenadine, dabigatran etexilate, colchicine, saxagliptin), and particularly those with a narrow therapeutic index (e.g., digoxin) (see section 5.2).

#### Medicinal products that may be less effective when given with selpercatinib

Selpercatinib could inhibit D2 deiodinase and thereby decrease the conversion of levothyroxine (T4) to triiodothyronine (T3). Patients could therefore have an insufficient response to substitution with levothyroxine and supplementation with liothyronine may be needed (see section 4.4).

# Paediatric population

Interaction studies have only been performed in adults.

## 4.6 Fertility, pregnancy and lactation

# Women of childbearing potential/Contraception in females and males

Women of childbearing potential have to use highly effective contraception during treatment and for at least one week after the last dose of selpercatinib. Men with female partners of childbearing potential should use effective contraception during treatment and for at least one week after the last dose of selpercatinib.

## **Pregnancy**

There are no available data from the use of selpercatinib in pregnant women. Studies in animals have shown reproductive toxicity (see section 5.3). Retsevmo is not recommended during pregnancy and in women of childbearing potential not using contraception. It should only be used during pregnancy if the potential benefit justifies the potential risk to the foetus.

#### Breast-feeding

It is unknown whether selpercatinib is excreted in human milk. A risk to breast-fed newborns/infants cannot be excluded. Breast-feeding should be discontinued during treatment with Retsevmo and for at least one-week after the last dose.

#### **Fertility**

No human data on the effect of selpercatinib on fertility are available. Based on findings from animal studies, male and female fertility may be compromised by treatment with Retsevmo (see section 5.3). Both men and women should seek advice on fertility preservation before treatment.

#### 4.7 Effects on ability to drive and use machines

Retsevmo may have minor influence on the ability to drive and use machines. Patients should be advised to be cautious when driving or using machines in case they experience fatigue or dizziness during treatment with Retsevmo (see section 4.8).

#### 4.8 Undesirable effects

#### Summary of the safety profile

The integrated frequency of ADRs reported in patients treated with selpercatinib from an open-label, multicentre, dose-escalation phase 1/2 study (LIBRETTO-001) and from two open-label, multicentre, randomised phase 3 comparative studies (LIBRETTO-431 and LIBRETTO-531) are summarised. The most common ( $\geq 1.0\%$ ) serious adverse drug reactions (ADRs) are pneumonia (5.3%), haemorrhage (2.4%), abdominal pain (2.1%), blood sodium decreased (2.0%), diarrhoea (1.5%), hypersensitivity (1.4%), vomiting (1.3%), blood creatinine increased (1.3%), pyrexia (1.3%), urinary tract infections (1.3%), ALT increased (1.0%) and AST increased (1.0%).

Permanent discontinuation of Retsevmo for treatment emergent adverse events, regardless of attribution occurred in 8.8% of patients. The most common ADRs resulting in permanent

discontinuation (3 or more patients) were increased ALT (0.7%), fatigue (0.5%), increased AST (0.4%), blood bilirubin increased (0.3%), pneumonia (0.3%), thrombocytopenia (0.3%), haemorrhage (0.3%), and hypersensitivity (0.3%).

# Tabulated list of adverse drug reactions

The integrated frequency and severity of ADRs reported in patients treated with selpercatinib in Study LIBRETTO-001, Study LIBRETTO-431, and Study LIBRETTO-531 are shown in Table 3.

The ADRs are classified according to the MedDRA system organ class and frequency. Frequency groups are defined by the following convention: very common ( $\geq 1/10$ ); common ( $\geq 1/100$ ); uncommon ( $\geq 1/100$ ); rare ( $\geq 1/1000$ ); very rare (< 1/1000), and not known (cannot be estimated from available data).

Median time on treatment with selpercatinib was 30.09 months (Study LIBRETTO-001), 16.7 months (Study LIBRETTO-431), and 14.9 months (Study LIBRETTO-531).

Table 3 Adverse drug reactions in patients receiving selpercatinib (N=1188)

MedDRA system organ class	MedDRA preferred term	Frequency of all Grades	Frequency of Grade ≥ 3	
Infections and infestations	Urinary tract infections <sup>a</sup>	Very common	Common	
	Pneumonia <sup>b</sup>	Very common	Common	
Immune system disorders <sup>c</sup>	Hypersensitivity <sup>d</sup>	Common	Common	
Endocrine disorders	Hypothyroidism	Very common	-	
Metabolism and nutrition disorders	Decreased appetite	Very common	Uncommon	
Nervous system disorders	Headache <sup>e</sup>	Very common	Common	
	Dizziness <sup>f</sup>	Very common	Uncommon	
Cardiac disorders	Electrocardiogram QT prolonged <sup>g</sup>	Very common	Common	
Vascular disorders	Hypertension <sup>h</sup>	Very common	Very common	
	Haemorrhage <sup>i</sup>	Very common	Common	
Respiratory, thoracic and mediastinal disorders	Interstitial lung Common disease/pneumonitis <sup>j</sup>		Uncommon	
	Chylothorax	Common	Uncommon	
Gastrointestinal disorders	Diarrhoea <sup>k</sup>	Very common	Common	
	Dry Mouth <sup>1</sup>	Very common	Uncommon	
	Abdominal pain <sup>m</sup>	Very common	Common	
	Constipation	Very common	Uncommon	
	Nausea	Very common	Common	
	Vomiting <sup>n</sup>	Very common	Common	
	Stomatitiso	Very common	Uncommon	
	Chylous ascites <sup>p</sup>	Common	Uncommon	
Skin and subcutaneous tissue disorders	Rash <sup>q</sup>	Very common	Common	
Musculoskeletal and connective tissue disorders	Epiphysiolysis of the femoral head <sup>r</sup>	Common	Common	
Reproductive system and breast disorders	Erectile dysfunction <sup>s</sup>	Very common	Uncommon	

MedDRA system organ class	MedDRA preferred term	Frequency of all Grades	Frequency of Grade ≥3
General disorders and	Oedema <sup>t</sup>	Very common	Common
administration site	Fatigue <sup>u</sup>	Very common	Common
conditions	Pyrexia	Very common	Uncommon
Investigations <sup>v</sup>	AST increased	Very common	Very common
	ALT increased	Very common	Very common
	Calcium decreased	Very common	Common
	Lymphocyte count decreased	Very common	Very common
	White blood cell count	Very common	Common
	decreased		
	Albumin decreased	Very common	Common
	Creatinine increased	Very common	Common
	Sodium decreased	Very common	Very common
	Alkaline phosphatase increased	Very common	Common
	Platelets decreased	Very common	Common
	Total bilirubin increased	Very common	Common
	Neutrophil count decreased	Very common	Common
	Haemoglobin decreased	Very common	Common
	Magnesium decreased	Very common	Common
	Potassium decreased	Very common	Common

- <sup>a</sup> Urinary tract infections includes urinary tract infection, cystitis, urosepsis, escherichia urinary tract infection, escherichia pyelonephritis, kidney infection, nitrite urine present, pyelonephritis, urinary tract infection bacterial and urogenital infection fungal.
- Pneumonia includes pneumonia, lung infection, pneumonia aspiration, empyema, lung consolidation, pleural infection, pneumonia bacterial, pneumonia staphylococcal, atypical pneumonia, lung abscess, pneumocystis jirovecii pneumonia, pneumonia pneumococcal, pneumonia respiratory syncytial viral, infectious pleural effusion, and pneumonia viral.
- Hypersensitivity reactions were characterised by a maculopapular rash often preceded by a fever with associated arthralgias/myalgias during the patient's first cycle of treatment (typically between Days 7-21).
- Hypersensitivity includes drug hypersensitivity and hypersensitivity.
- <sup>e</sup> Headache includes headache, sinus headache and tension headache.
- Dizziness includes dizziness, vertigo, presyncope and dizziness postural.
- Electrocardiogram QT prolonged includes electrocardiogram QT prolonged and Electrocardiogram QT interval abnormal.
- h Hypertension includes hypertension and blood pressure increased.
  - Haemorrhage includes epistaxis, haemoptysis, contusion, haematuria, rectal haemorrhage, vaginal haemorrhage, cerebral haemorrhage, traumatic haematoma, blood urine present, conjunctival haemorrhage, ecchymosis, gingival bleeding, haematochezia, petechiae, blood blister, spontaneous haematoma, abdominal wall haematoma, anal haemorrhage, angina bullosa haemorrhagica, disseminated intravascular coagulation, eye haemorrhage, gastric haemorrhage, gastrointestinal haemorrhage, haemorrhage intracranial, haemorrhage subcutaneous, haemorrhoidal haemorrhage, hepatic haematoma, intra-abdominal haemorrhage, mouth haemorrhage, oesophageal haemorrhage, pelvic haematoma, periorbital haematoma, periorbital haemorrhage, pharyngeal haemorrhage, pulmonary contusion, purpura, retroperitoneal haematoma, skin haemorrhage, subarachnoid haemorrhage, diverticulum intestinal haemorrhagic, eye haematoma, haematemesis, haemorrhage, haemorrhagic stroke, hepatic haemorrhage, laryngeal haemorrhage, lower gastrointestinal haemorrhage, melaena, menorrhagia, occult blood positive, post procedural haemorrhage, postmenopausal haemorrhage, retinal haemorrhage, scleral haemorrhage, subdural haemorrhage, traumatic haemothorax, tumour haemorrhage, upper gastrointestinal haemorrhage, uterine haemorrhage, vessel puncture site haematoma, haemarthrosis and haematoma.

- Interstitial lung disease/pneumonitis includes interstitial lung disease, pneumonitis, radiation pneumonitis, restrictive pulmonary disease, acute respiratory distress syndrome, alveolitis, bronchiolitis, langerhans' cell histiocytosis, pulmonary radiation injury, cystic lung disease, lung infiltration and lung opacity.
- Diarrhoea includes diarrhoea, anal incontinence, defaecation urgency, frequent bowel movements and gastrointestinal hypermotility.
- Dry mouth includes dry mouth and mucosal dryness.
- <sup>m</sup> Abdominal pain includes abdominal pain, abdominal pain upper, abdominal discomfort, abdominal pain lower and gastrointestinal pain.
- Nomiting includes vomiting, retching and regurgitation.
- Stomatitis includes stomatitis, mouth ulceration, mucosal inflammation and oral mucosal blistering.
- P Chylous ascites includes chylous ascites and ascites chylous (MedDRA LLTs).
- Rash includes rash, rash maculo-papular, dermatitis, skin exfoliation, rash macular, rash erythematous, urticaria, dermatitis allergic, exfoliative rash, rash papular, rash morbilliform, rash pruritic, rash vesicular, butterfly rash, rash follicular, rash generalised, rash pustular and skin reaction.
- Epiphysiolysis of the femoral head has been commonly observed (6.4%) in paediatric patients (<18 years of age) treated with selpercatinib (n=47).
- Erectile dysfunction has been very commonly observed (12.4%) in male patients treated with selpercatinib in clinical trials (n=986)
- Oedema includes oedema peripheral, face oedema, periorbital oedema, swelling face, localised oedema, peripheral swelling, generalised oedema, eyelid oedema, eye swelling, lymphoedema, oedema genital, scrotal swelling, angioedema, eye oedema, oedema, scrotal oedema, skin oedema, swelling, orbital oedema, testicular swelling, vulvovaginal swelling, orbital swelling, penile oedema, periorbital swelling and swelling of eyelid.
- <sup>u</sup> Fatigue includes fatigue, asthenia and malaise.
- Based on laboratory assessments. Percentage is calculated based on the number of patients with baseline assessment and at least one post-baseline assessment as the denominator.

# Description of selected adverse reactions in patients receiving selpercatinib

#### *Aminotransferase elevations (AST/ALT increased)*

Based on laboratory assessment, ALT and AST elevations were reported in 59.4% and 61% patients, respectively. Grade 3 or 4 ALT or AST elevations were reported in 14.1% and 9.5% patients respectively.

The median time to first onset was: AST increase 4.7 weeks (range: 0.7, 227.9), ALT increase 4.4 weeks (range: 0.9, 186.1) in LIBRETTO-001, AST increase 5.1 weeks (range: 0.7, 88.1), ALT increase 5.1 weeks (range: 0.7, 110.9) in LIBRETTO-431, and AST increase 6.1 weeks (range: 0.1, 85.1), ALT increase 6.1 weeks (range: 0.1, 85.1) in LIBRETTO-531.

Dose modification is recommended for patients who develop Grade 3 or 4 ALT or AST increase (see section 4.2).

## QT interval prolongation

In the 837 patients in study LIBRETTO-001 who had ECGs, review of data showed 8.1% of patients had >500 msec maximum post-baseline QTcF value, and 21.6% of patients had a >60 msec maximum increase from baseline in QTcF intervals. In the 156 patients in LIBRETTO-431 who had ECGs, 5.1% of patients had >500 msec maximum post-baseline QTcF value, and 16.7% of patients had a >60 msec maximum increase from baseline in QTcF intervals. In the 191 patients in LIBRETTO-531 who had ECGs, 3.7% of patients had >500 msec maximum post-baseline QTcF value, and 17.8% of patients had a >60 msec maximum increase from baseline in QTcF intervals.

In LIBRETTO-001, LIBRETTO-431 and LIBRETTO-531 studies, there were no reports of *torsades de pointes*, events of Grade ≥3 or clinically significant treatment-emergent arrhythmias, ventricular tachycardia, ventricular fibrillation, or ventricular flutter. Fatal events of sudden death and cardiac arrest were reported in patients with significant cardiac history. Across all studies, two patients (0.2%) discontinued selpercatinib treatment due to QT prolongation. Retsevmo may require dose interruption or modification (see sections 4.2 and 4.4).

#### Hypertension

In the 837 patients who had blood pressure measurements in study LIBRETTO-001, the median maximum increase from baseline systolic pressure was 32 mm Hg (range: –15, +100). Diastolic blood pressure results were similar, but the increases were of lesser magnitude. In LIBRETTO-001, only 10.3% of patients retained their baseline grade during treatment, 40.7% had an increasing shift of 1 grade, 38.5% of 2 grades, and 9.8% of 3 grades. A treatment emergent adverse event of hypertension was reported in 44.8% patients with history of hypertension (28.2% with grade 3, 4) and 41.7% of patients without history of hypertension (14.1% with grade 3, 4).

In the 154 patients treated with selpercatinib who had blood pressure measurements in LIBRETTO-431, 23.4% of patients treated with selpercatinib retained their baseline grade during treatment, 49.4% had an increasing shift of 1 grade, 22.7% had an increasing shift of 2 grades, and 3.3% had an increasing shift of 3 grades.

In the 192 patients treated with selpercatinib who had blood pressure measurements in LIBRETTO-531, 20.8% of patients treated with selpercatinib retained their baseline grade during treatment, 43.8% had an increasing shift of 1 grade, 27.6% had an increasing shift of 2 grades, and 6.8% had an increasing shift of 3 grades.

Overall, a total of 19.8% of patients in LIBRETTO-001, 20.3% of patients in LIBRETTO-431, and 19.2% of patients in LIBRETTO-531 displayed treatment-emergent Grade 3 hypertension (defined as maximum systolic blood pressure greater than 160 mm Hg). Grade 4 treatment emergent hypertension was reported in 0.1% of patients in LIBRETTO-001, and no reports in LIBRETTO-431 and LIBRETTO-531.

Two patients (0.2%) permanently discontinued treatment due to hypertension in LIBRETTO-001, and no patients in LIBRETTO-431 and LIBRETTO-531. Dose modification is recommended in patients who develop hypertension (see section 4.2). Selpercatinib should be discontinued permanently if medically significant hypertension cannot be controlled with antihypertensive therapy (see section 4.4).

#### *Hypersensitivity*

Signs and symptoms of hypersensitivity included fever, rash and arthralgias or myalgias with concurrent decreased platelets or increased aminotransferase.

In study LIBRETTO-001, 24.0% (201/837) of patients treated with selpercatinib had previously received anti-PD-1/PD-L1 immunotherapy. Hypersensitivity occurred in a total of 5.7% (48/837) of patients receiving selpercatinib, including Grade 3 hypersensitivity in 1.9% (16/837) of patients. Of the 48 patients with hypersensitivity in LIBRETTO-001, 54.2% (26/48) had NSCLC and had received prior anti-PD-1/PD-L1 immunotherapy.

Grade 3 hypersensitivity occurred in 3.5% (7/201) of the patients previously treated with anti-PD-1/PD-L1 immunotherapy in LIBRETTO-001.

In LIBRETTO-001, the median time to onset was 1.9 weeks (range: 0.7 to 203.9 weeks): 1.7 weeks in patients with previous anti-PD-1/PD-L1 immunotherapy and 4.4 weeks in patients who were anti-PD-1/PD-L1 immunotherapy naïve.

Study LIBRETTO-431 enrolled patients with advanced or metastatic NSCLC. Hypersensitivity occurred in a total of 1.9% (3/158) of patients receiving selpercatinib, including Grade 3 hypersensitivity in 0.6% (1/158) of patients. In an integrated analysis of patients with NSCLC receiving selpercatinib who were previously treated with anti-PD-1/PD-L1 therapy based on studies LIBRETTO-001 and LIBRETTO-431 (N=205), hypersensitivity occurred in 16.6% of patients, including ≥Grade 3 hypersensitivity in 5.9% of patients.

Study LIBRETTO-531 enrolled patients with advanced or metastatic MTC. Hypersensitivity occurred in 1 patient (0.5% [1/193]) receiving selpercatinib. This 1 patient experienced Grade 3 hypersensitivity.

Retsevmo may require dose interruption or modification (see section 4.2).

#### Haemorrhages

Grade ≥3 haemorrhagic events occurred in 2.5% of patients treated with selpercatinib across studies LIBRETTO-001, LIBRETTO-431 and LIBRETTO-531. In LIBRETTO-001 this included 4 (0.5%) patients with fatal haemorrhagic events, two cases of cerebral haemorrhage, and one case each of tracheostomy site haemorrhage, and haemoptysis. No fatal haemorrhagic events were reported

in patients treated with selpercatinib in LIBRETTO-431 or LIBRETTO-531. The median time to onset was 34.1 weeks (range: 0.1 week to 234.6 weeks) in LIBRETTO-001, 16.8 weeks (range: 1.1 to 94.1 weeks) in LIBRETTO-431, and 10.7 weeks (range: 1.0 to 124.1 weeks) in LIBRETTO-531. Selpercatinib should be discontinued permanently in patients with life-threatening or recurrent severe haemorrhage (see section 4.2).

# Additional information on special populations

#### Paediatric patients

There were 3 patients < 18 years (range: 15-17) of age with RET-mutant MTC in LIBRETTO-001. There were 8 patients < 18 years (range 12-17) of age with RET fusion-positive thyroid cancer in LIBRETTO-121. There was 1 patient 12 years of age with RET-mutant MTC in LIBRETTO-531. Cases of epiphysiolysis of the femoral head have been reported in patients < 18 years of age treated with selpercatinib (see section 4.4). No other unique safety findings in children aged less than 18 years have been identified.

#### **Elderly**

In patients receiving selpercatinib, 24.7% were ≥65-74 years of age, 8.6% were 75-84 years of age, and 1.0% > 85 years of age in study LIBRETTO-001. In study LIBRETTO-431, 26.6% of patients receiving selpercatinib were ≥65-74 years of age, 9.5% were 75-84 years of age and 1.3% were ≥85 years of age. In study LIBRETTO-531, 20.2% of patients receiving selpercatinib were ≥65-74 years of age, 5.2% were 75-84 years of age and none were ≥85 years of age. The frequency of serious adverse events reported was higher in patients  $\geq$ 65-74 years (58.0%), 75-84 years (62.5%), and  $\geq$ 85 years (100.0%), than in patients <65 years (46.7%) of age in LIBRETTO-001 and in LIBRETTO-431,  $\geq$ 65-74 years (38.1%), 75-84 years (46.7%),  $\geq$ 85 years (50.0%), than in patients <65 years (31.3%) of age. In LIBRETTO-531 the frequency of serious adverse events reported was higher in patients 75-84 years (50%) than in patients <65 years (20.8%) and 65-74 years (17.9%). In study LIBRETTO-001 the frequency of AE leading to discontinuation of selpercatinib was higher in patients  $\ge 65-74$  years (10.1%), 75-84 years (19.4%), and  $\ge 85$  years (37.5%), than in patients <65 years of age (7.6%). In study LIBRETTO-431, the frequency of AE leading to discontinuation of selpercatinib was higher in patients ≥65-74 years (14.3%), 75-84 years (20.0%) than in patients <65 years (7.1%) of age. No patients  $\geq$ 85 years of age discontinued selpercatinib due to AE. In LIBRETTO-531, the frequency of AE leading to discontinuation of selpercatinib was higher in patients 75-84 years (10%), and  $\geq$ 65-74 years (7.7%) than in patients <65 years (3.5%).

# Reporting of suspected adverse reactions

Reporting suspected adverse reactions after authorisation of the medicinal product is important. It allows continued monitoring of the benefit/risk balance of the medicinal product. Healthcare professionals are asked to report any suspected adverse reactions via the national reporting system listed in Appendix V.

#### 4.9 Overdose

Symptoms of overdose have not been established. In the event of suspected overdose, supportive care should be provided.

#### 5. PHARMACOLOGICAL PROPERTIES

# 5.1 Pharmacodynamic properties

Pharmacotherapeutic group: Antineoplastic and immunomodulating agents, antineoplastic agents, protein kinase inhibitors, ATC code: L01EX22

# Mechanism of action

Selpercatinib is an inhibitor of the rearranged during transfection (*RET*) receptor tyrosine kinase. Selpercatinib inhibited wild-type RET and multiple mutated RET isoforms as well as VEGFR1 and VEGFR3 with IC50 values ranging from 0.92 nM to 67.8 nM. In other enzyme assays, selpercatinib also inhibited FGFR 1, 2, and 3 at higher concentrations that were still clinically achievable. In a binding assay at the concentration of 1  $\mu$ M selpercatinib, significant antagonist binding activity (>50%) was observed for the 5-HT (serotonin) transporter (70.2% antagonist) and  $\alpha$ 2C adrenoreceptor (51.7% antagonist). The concentration of 1  $\mu$ M is approximately 7-fold higher than the maximum unbound plasma concentration of at the efficacious dose of selpercatinib.

Certain point mutations in RET or chromosomal rearrangements involving in-frame fusions of RET with various partners can result in constitutively activated chimeric RET fusion proteins that can act as oncogenic drivers by promoting cell proliferation of tumour cell lines. In *in vitro* and *in vivo* tumour models, selpercatinib demonstrated anti-tumour activity in cells harboring constitutive activation of RET protein resulting from gene fusions and mutations, including CCDC6-RET, KIF5B-RET, RET V804M, and RET M918T. In addition, selpercatinib showed anti-tumour activity in mice intracranially implanted with a patient-derived RET fusion-positive tumour.

# Pharmacodynamic properties

#### Cardiac electrophysiology

In a thorough QT study with positive control in 32 healthy subjects, no large change (that is, >20 ms) in the QTcF interval was detected at selpercatinib concentrations similar to those observed with a therapeutic dosing schedule. An exposure-response analysis indicated that supra therapeutic concentrations, could lead to an increase in QTc > 20 ms.

In patients receiving selpercatinib, QT interval prolongation was reported. Therefore, dose interruption or modification may be required in patients (see sections 4.2 and 4.4).

#### Clinical efficacy and safety

The efficacy of Retsevmo was evaluated in adult patients with advanced RET fusion-positive NSCLC, RET fusion-positive thyroid cancer, other RET fusion-positive solid tumours, and in adult and adolescent patients with RET-mutant MTC enrolled in a phase 1/2, multicenter, open-label, single-arm clinical study: Study LIBRETTO-001. Efficacy of Retsevmo in RET fusion-positive NSCLC was confirmed in the Phase 3 Study LIBRETTO-431 (see section Treatment-naïve RET fusion-positive NSCLC). Efficacy of Retsevmo in RET-mutant MTC was confirmed in the Phase 3 Study LIBRETTO-531 (see section Vandetanib and cabozantinib naïve RET-mutant medullary thyroid cancer (MTC)).

Study LIBRETTO-001 included two parts: phase 1 (dose escalation) and phase 2 (dose expansion). The primary objective of the phase 1 portion was to determine the recommended phase 2 dose of selpercatinib. The primary objective of the phase 2 part was to evaluate the anti-tumour activity of selpercatinib by determining ORR, as assessed by independent review committee. Patients with measurable or non-measurable disease as determined by RECIST 1.1, with evidence of a RET gene alteration in tumour were enrolled. Patients with CNS metastases were eligible if stable, while patients with symptomatic primary CNS tumour, metastases, leptomeningeal carcinomatosis or spinal cord compression were excluded. Patients with known primary driver alteration other than RET, clinically significant active cardiovascular disease or history of myocardial infarction, QTcF interval > 470 msec were excluded.

Patients in the phase 2 portion of the study received Retsevmo 160 mg orally twice daily until unacceptable toxicity or disease progression. Identification of a RET gene alteration was prospectively determined in local laboratories using next generation sequencing (NGS), polymerase chain reaction (PCR), or fluorescence in situ hybridization (FISH). The primary efficacy outcome measure was objective response rate (ORR) according to RECIST v1.1 as evaluated by a Blinded Independent Review Committee (IRC). Secondary efficacy outcomes included duration of response (DOR), progression free survival (PFS) and overall survival (OS).

## Treatment-naïve RET fusion-positive NSCLC

#### LIBRETTO-431

The efficacy of Retsevmo in RET fusion-positive NSCLC was confirmed in LIBRETTO-431, a phase 3 multicentre, randomised, open-label comparator study, comparing selpercatinib to platinum-based and pemetrexed therapy with or without pembrolizumab in patients with advanced or metastatic RET fusion-positive NSCLC. Adult patients with histologically confirmed, unresectable, locally advanced or metastatic NSCLC with no previous systemic therapy for metastatic disease were eligible. Patients who received adjuvant or neoadjuvant therapy if the last dose of systemic treatment was completed at least 6 months prior to randomisation were also eligible. Patients received 160 mg of selpercatinib twice daily (starting dose) or platinum-based and pemetrexed therapy with or without pembrolizumab. Patients were stratified according to geographic region (East Asia vs. elsewhere), status with respect to investigator assessed brain metastases at baseline (absent or unknown vs present), and whether the investigator had intended (before randomisation) to treat the patient with or without pembrolizumab. The primary efficacy outcome measure was PFS per RECIST 1.1 by BICR. Secondary efficacy outcomes included OS, ORR/DOR/DCR by BICR, intracranial ORR/DOR by BICR, and time to deterioration in pulmonary symptoms by NSCLC-SAQ.

Of the 261 patients enrolled and randomized in Study LIBRETTO-431 intention to treat (ITT) population, 212 were stratified according to whether the investigator would intend for the patient to receive pembrolizumab (before randomisation), to form the ITT-Pembrolizumab population. In the ITT-Pembrolizumab population, 129 patients received selpercatinib while 83 received platinum-based pemetrexed chemotherapy with pembrolizumab. The median age of patients in the ITT-Pembrolizumab population was 61.5 years (range 31 to 84 years). 53.3% of patients were female. 41.3% of patients were White, 56.3% were Asian, 1% were Black. 67.9% were never smokers. In the ITT Pembrolizumab population, 93% had metastatic disease, and 20.3% of patients had CNS metastases at baseline. ECOG performance status was reported as 0-1 (96.7%) or 2 (3.3%). The most common fusion partner was KIF5B (44.8%), followed by CCDC6 (9.9%). The study met its primary endpoint of improving PFS in both the ITT-Pembrolizumab and ITT populations. Primary efficacy results for the ITT-Pembrolizumab population for treatment naïve patients with RET fusion-positive NSCLC are summarised in Table 4 and Figure 1.

Table 4 LIBRETTO-431: Summary of efficacy data (BICR assessment, ITT-Pembrolizumab population)

	Selpercatinib	Control (platinum- based pemetrexed chemotherapy with pembrolizumab)
Progression-free survival	N = 129	N = 83
Median [months] (95% CI)	24.84 (16.89, NE)	11.17 (8.77, 16.76)
Hazard ratio (95% CI)	0.465 (0.309, 0.699)	
Stratified log rank p-value	0.0002	
24 months PFS rate (%) (95% CI)	54.2 (43.6, 63.6)	31.6 (20.1, 43.7)
Objective response (CR + PR)		
% (95% CI)	83.7 (76.2, 89.6)	65.1 (53.8, 75.2)
Complete response n (%)	9 (7.0)	5 (6.0)
Partial response n (%)	99 (76.7)	49 (59.0)
Duration of response*		
Median [months] (95% CI)	24.18 (17.94, NE)	11.47 (9.66, 23.26)
Rate (%) of patients with duration of response		
24 months (95% CI)	59.6 (47.5, 69.8)	22.8 (6.3, 45.5)

NE = not estimable

<sup>\*</sup>Median duration of follow-up was 17.97 months (25<sup>th</sup>, 75<sup>th</sup> percentile: 12.32, 21.03) in the selpercatinib arm and 14.55 months (25<sup>th</sup>, 75<sup>th</sup> percentile: 9.69, 20.73) in the control arm. Data Cut-off date: 01 May 2023

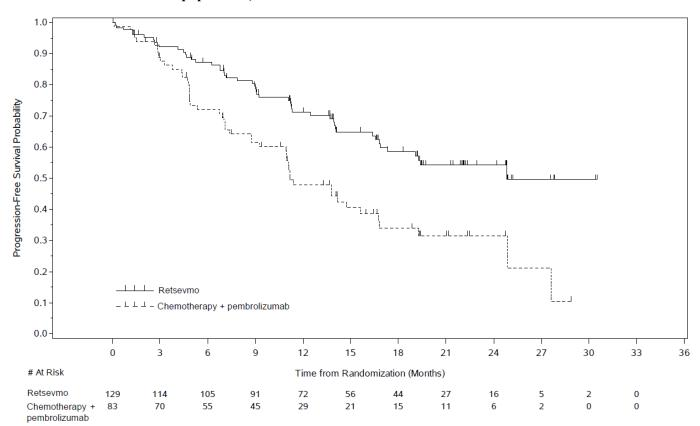


Figure 1. LIBRETTO-431: Kaplan-Meier plot of progression-free survival (BICR assessment, ITT-Pembrolizumab population)

Data Cut-off date: 01 May 2023

OS was not mature at the time of the primary PFS analysis. At the time of an updated descriptive interim analysis of OS (43% of prespecified OS events needed for the final analysis, with a data lock of 1 May 2024), in the ITT population, 75 events were observed across the two arms and the HR was 1.259 ([95% CI: 0.777, 2.040]; p=0.3496). At 30 months the estimated overall survival was 71% (95% CI: 63, 78) and 76% (95% CI: 66, 84) in the selpercatinib arm and the control arm, respectively. OS may be affected by the imbalance in post-progression therapies. Of 68 control arm patients who had disease progression, 50 patients (74%) received selpercatinib at progression. Of 71 selpercatinib arm patients who had disease progression, 16 (23%) received chemotherapy and/or immune checkpoint inhibitor therapy, and 44 (62%) continued receiving selpercatinib.

In the ITT-Pembrolizumab population, selpercatinib significantly delayed time to worsening of patient-reported NSCLC symptoms, as measured by the NSCLC-Symptom Assessment Questionnaire total score (≥ 2-point increase) compared with the control (HR: 0.34 [95% CI: 0.20, 0.55]; median time was not reached for selpercatinib arm versus 1.9 months [95% CI: 0.7, 6.6]) for the control arm. In addition, selpercatinib significantly delayed time to confirmed deterioration of physical function and maintained overall quality of life over time.

#### LIBRETTO-001

Of the 362 *RET* fusion-positive NSCLC patients enrolled in LIBRETTO-001, 69 were treatment naïve. The median age was 63 years (range 23 years to 92 years). 62.3% of patients were female. 69.6% of patients were White, 18.8% were Asian, 5.8% were Black and 69.6% were never smokers. Most patients (98.6%) had metastatic disease at enrolment and 23.2% had CNS metastasis at baseline as assessed by investigator. ECOG performance status was reported as 0-1 (94.2%) or 2 (5.8%). The most common fusion partner was KIF5B (69.6%), followed by CCDC6 (14.5%) and then NCOA4 (1.4%). Efficacy results for treatment-naive RET fusion-positive NSCLC patients are summarised in Table 5.

Table 5 LIBRETTO-001: Objective response and duration of response

	Efficacy eligible patients IRC assessment
N	69
Objective response (CR + PR)	
% (95% CI)	82.6 (71.6, 90.7)
Complete response n (%)	5 (7.2)
Partial response n (%)	52 (75.4)
<b>Duration of response (months)*</b>	
Median, 95% CI	20.23 (15.4, 29.5)
Rate (%) of patients with duration of response	
$\geq$ 6 months (95% CI)	87.5 (75.5, 93.8)
≥ 12 months (95% CI)	66.7 (52.4, 77.6)

<sup>\*</sup>Median duration of follow-up was 37.09 months (25th, 75th percentile: 24.0, 45.1)

Data Cut-off date: 13 January 2023

# Previously treated RET fusion-positive NSCLC

A total of 247 patients had received prior platinum-based chemotherapy in Study LIBRETTO-001. The median age was 61 years (range 23 years to 81 years). 56.7% of patients were female. 43.7% of patients were White, 47.8% were Asian, 4.9% were Black, and 66.8% were never smokers. Most patients (98.8%) had metastatic disease at enrolment and 31.2% had CNS metastasis at baseline as assessed by investigator. ECOG performance status was reported as 0-1 (97.1%) or 2 (2.8%). The most common fusion partner was KIF5B (61.9%), followed by CCDC6 (21.5%) and then NCOA4 (2.0%). The median number of prior systemic therapies was 2 (range 1–15) and 43.3% (n = 107/247) received 3 or more prior systemic regimens; prior treatments included anti PD1/PD-L1 therapy (58.3%), multi-kinase inhibitor (MKI) (31.6%) and taxanes (34.8%); 41.3% had other systemic therapy. Efficacy results for previously treated RET fusion-positive NSCLC patients are summarised in Table 6.

Table 6 LIBRETTO-001: Objective response and duration of response

	Efficacy eligible patients IRC assessment
N	247
Objective response (CR + PR)	
% (95% CI)	61.5 (55.2, 67.6)
Complete response n (%)	20 (8.1)
Partial response n (%)	132 (53.4)
Duration of response (months)*	
Median (95% CI)	31.6 (20.4, 42.3)
Rate (%) of patients with duration of response	
≥ 6 months (95% CI)	87.0 (80.4, 91.5)
≥ 12 months (95% CI)	73.0 (65.0, 79.5)

<sup>\*</sup>Median duration of follow-up was 39.52 months (25<sup>th</sup>, 75<sup>th</sup> percentile: 24.6, 45.0)

Data Cut-off date: 13 January 2023

# CNS response in RET fusion-positive NSCLC

In Study LIBRETTO-431 the CNS ORR assessed by BICR was 82.4% (14/17 95% CI: 56.6, 96.2) in the 17 patients with measurable brain metastases at baseline treated with selpercatinib, versus 58.3% (7/12 95% CI: 27.7 to 84.4) in the 12 patients in the control arm of the ITT-Pembrolizumab population. CR was observed in 6/17 (35.3%) of patients in the selpercatinib arm versus 2/12 (16.7%) patients in the control arm. With a median follow up time for DOR of 9.92 months (95% CI: 7.66, 18.10) in the selpercatinib arm and 12.68 months (95% CI: 2.79, NE) in the control arm, the median

DOR was not reached for selpercatinib (95% CI: 7.62, NE) compared to 13.4 months (95% CI: 3.45, NE) with control. In 192 patients with intracranial baseline scans available, the cause-specific hazard ratio for the time to CNS progression, as assessed by BICR, was 0.28; 95% CI: 0.12, 0.68 (HR of 0.17; 95% CI: 0.04, 0.69 for 150 patients without baseline intracranial metastases, and HR of 0.61; 95% CI: 0.19, 1.92 for 42 patients with baseline intracranial metastases). 8 patients (6.7%) in the selpercatinib arm had a first event of CNS progression compared to 13 patients (18.1%) in the control arm.

The CNS ORR assessed by IRC was 84.6% (22/26; 95% CI: 65.1, 95.6) in 26 patients with measurable disease in Study LIBRETTO-001. CR was observed in 7 (26.9%) patients and PR in 15 (57.5%) patients. The median CNS DOR was 9.36 months (95% CI: 7.4, 15.3).

# Systemic treatment-naive RET fusion-positive thyroid cancer

Of the *RET* fusion-positive thyroid cancer patients naive to systemic therapy other than radioactive iodine, and enrolled in LIBRETTO-001, 24 patients had the opportunity to be followed for at least 6 months and were considered efficacy eligible. The median age was 60.5 years (range 20 to 84 years). 58.3% of patients were male. 75% of patients were White. ECOG performance status was reported as 0-1 (95.8%) or 2 (4.2%). 100% of patients had a history of metastatic disease. 22 out of the 24 patients (91.7%) received radioactive iodine prior to enrolment and therefore were considered radioactive iodine refractory. The different histologies represented in the 24 patients included: papillary (n=23) and poorly differentiated (n=1). The most common fusion partner was CCDC6 (62.5%) followed by NCOA4 (29.2%). Efficacy results for systemic treatment-naive *RET* fusion-positive thyroid cancer patients are summarised in Table 7.

Table 7 LIBRETTO-001: Objective response and duration of response

	Efficacy eligible patients IRC assessment
N	24
Objective response (CR + PR)	
% (95% CI)	95.8 (78.9, 99.9)
Complete response n (%)	5 (20.8)
Partial response n (%)	18 (75.0)
<b>Duration of response (months)*</b>	
Median (95% CI)	NE (42.8, NE)
Rate (%) of patients with duration of	
response	
≥ 12 months (95% CI)	100.0 (NE, NE)
≥ 24 months (95% CI)	90.9 (50.8, 98.7)

NE = not estimable

Data Cut-off date: 13 January 2023

# Previously treated RET fusion-positive thyroid cancer

Of the *RET* fusion-positive thyroid cancer patients previously treated with systemic therapy other than Radioactive iodine, and enrolled in LIBRETTO-001, 41 patients had the opportunity to be followed for at least 6 months and were considered efficacy eligible. The median age was 58 years (range 25 to 88 years). 43.9% of patients were male. 58.5% of patients were White while 29.3% were Asian and 7.3% were Black. ECOG performance status was reported as 0-1 (92.7%) or 2 (7.3%). 100% of patients had metastatic disease. Patients had received a median of 3 prior systemic therapies (range: 1-7). The most common prior therapies included radioactive iodine (73.2%), MKI (85.4%). 9.8% had other systemic therapy. The different histologies represented in the 41 patients included: papillary (n = 31), poorly differentiated (n = 5), anaplastic (n = 4), and Hurthle cell (n = 1). The most common fusion partner was CCDC6 (61.0%) followed by NCOA4 (19.5%).

Efficacy results for previously treated RET fusion-positive thyroid cancer are summarised in Table 8.

<sup>\*</sup>Median duration of follow-up was 17.81 months (25<sup>th</sup>, 75<sup>th</sup> percentile: 9.2, 42.3)

Table 8 LIBRETTO-001: Objective response and duration of response

	Efficacy eligible patients IRC assessment
N	41
Objective response (CR + PR)	
% (95% CI)	85.4 (70.8, 94.4)
Complete response n (%)	5 (12.2)
Partial response n (%)	30 (73.2)
<b>Duration of response (months)*</b>	
Median (95% CI)	26.7 (12.1, NE)
Rate (%) of patients with duration of	
response	
≥ 12 months (95% CI)	71.7 (52.4, 84.2)
≥ 24 months (95% CI)	50.7 (30.4, 67.8)

NE = not estimable

Data Cut-off date: 13 January 2023

# Vandetanib and cabozantinib naïve RET-mutant medullary thyroid cancer (MTC)

#### LIBRETTO-531

The efficacy of Retsevmo in *RET*-mutant MTC was confirmed in LIBRETTO-531, a phase 3 multicenter, randomised, open-label comparator study, comparing selpercatinib to physician's choice of cabozantinib or vandetanib in patients with progressive, advanced, kinase inhibitor naïve, *RET*-mutant MTC. Adult or adolescent patients with histologically confirmed, unresectable, locally advanced, or metastatic MTC with no previous treatment with a kinase inhibitor were eligible. Patients received 160 mg of selpercatinib twice daily (starting dose) or physician's choice of cabozantinib (140 mg once daily) or vandetanib (300 mg once daily). Patients were stratified according to *RET* mutation (M918T vs. other), and the intended treatment if randomised to control arm (cabozantinib vs vandetanib). The primary efficacy outcome measure was PFS per RECIST 1.1 by BICR. Key secondary efficacy outcomes included treatment failure-free survival (TFFS) and comparative tolerability, and other secondary efficacy outcomes included OS and ORR/DOR by BICR.

Of the 291 patients enrolled and randomised in LIBRETTO-531 to form the ITT population, 193 were randomised to the selpercatinib arm, and 98 were randomised to the control arm. Of the 98 patients randomised to the control arm, 73 were stratified to cabozantinib, and 25 were stratified to vandetanib. The median age of patients in the ITT population was 55 years (range: 12 to 84 years). 37.1% of patients were female. 69.4% of patients were White, 27.7% were Asian, 2.9% were Black. Most patients (77%) had metastatic disease at enrolment. ECOG performance status was reported as 0-1 (98.3%) or 2 (1%). The most common mutation was M918T (62.5%). The study met its primary endpoint of improving PFS in the ITT population. Efficacy results for the ITT population are summarized in Table 9 and Figure 2.

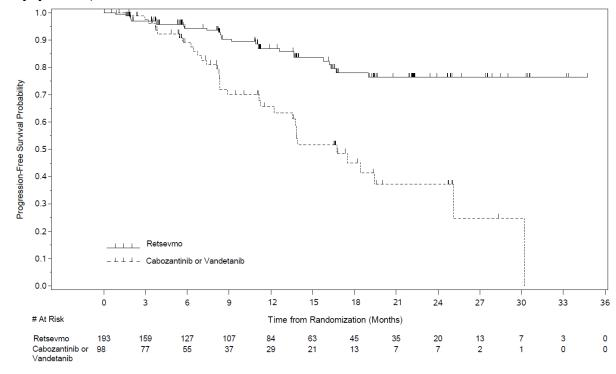
<sup>\*</sup>Median duration of follow-up was 33.87 months (25th, 75th percentile: 12.9, 44.8)

Table 9 LIBRETTO-531: Summary of efficacy data (BICR assessment, ITT population)

	Selpercatinib	Control (Cabozantinib or Vandetanib)	
Progression-free survival	N = 193	N = 98	
Median [months] (95% CI)	NE (NE, NE)	16.76 (12.22, 25.10)	
Hazard ratio (95% CI)	0.280 (0	.165, 0.475)	
Stratified log rank p-value	<(	0.0001	
30 months PFS rate (%) 95% CI	76.4 (66.5, 83.8)	24.8 (6.9, 48.3)	
Treatment failure-free survival*	N = 193	N=98	
Median [months] (95% CI)	NE (NE, NE)	13.93 (11.27, 25.10)	
Hazard ratio (95% CI)	0.254 (0.153, 0.423)		
Stratified log rank p-value	<(	0.0001	
30 months TFFS rate (%) 95% CI	75.8 (65.9, 83.2)	25.3 (7.2, 48.8)	
Objective response (CR + PR)			
% (95% CI)	69.4 (62.4, 75.8)	38.8 (29.1, 49.2)	
Complete response n (%)	23 (11.9)	4 (4.1)	
Partial response n (%)	111 (57.5)	34 (34.7)	
Duration of response#			
Median [months] (95% CI)	NE (NE, NE)	16.56 (10.41, NE)	
Rate (%) of patients with duration of			
response			
≥24 months (95% CI)	79.1 (66.9, 87.2)	NE (NE, NE)	

NE = not estimable

Figure 2. LIBRETTO-531: Kaplan-Meier plot of progression-free survival (BICR assessment, ITT population)



<sup>\*</sup>Treatment failure-free survival is defined as the time from randomization to the first occurrence of: documented radiographic disease progression per RECIST 1.1, or unacceptable toxicity leading to treatment discontinuation as assessed by the investigator, or death due to any cause.

<sup>\*</sup>Median duration of follow-up was 11.14 months (25<sup>th</sup>, 75<sup>th</sup> percentile: 5.62, 16.62) in the selpercatinib arm and 12.81 months (25<sup>th</sup> and 75<sup>th</sup> percentile: 6.34, 15.51) in the control arm. Data Cut-off date: 22 May 2023

Data cut off: 22 May 2023

At the time of the primary PFS analysis, 18 OS events were observed across the two arms. In the ITT population, the OS HR was 0.374 ([95% CI: 0.147, 0.949]). The censoring rate was 95.9% in the selpercatinib arm and 89.8% in the control arm.

Comparative tolerability was evaluated in 242 patients (selpercatinib arm, N=161; control arm, N=81). The selpercatinib arm had a statistically significantly lower proportion of time on treatment where patients reported "high side effect bother" (8%) than the control arm (24%) (95% CI: -23%, -10%, p<0.0001) as assessed by Functional Assessment of Cancer Therapy item GP5 response 3 "Quite a bit" or 4 "Very much".

At a later OS analysis, with a data lock of 11 March 2024, 26 events were observed across the two arms and the HR was 0.275 (95% CI: 0.124, 0.608). The PFS HR for this analysis was 0.202 (95% CI: 0.128, 0.320) and the ORR for selpercatinib was 82.4% compared to 43.9% for the control arm.

#### LIBRETTO-001

Of the 324 *RET*-mutant MTC patients enrolled in LIBRETTO-001, 143 were naïve to treatment with cabozantinib and vandetanib. Of these 116 were treatment naïve to other systemic therapy and 27 had previously received other systemic therapy. Among patients naïve to cabozantinib and vandetanib, the median age was 57 years (range 15 to 87 years). 2 patients (1.4%) were < 18 years of age. 58.0% of patients were male. 86.7% of patients were White, 5.6% were Asian, 1.4% were Black. Most patients (97.9%) had metastatic disease at enrolment. ECOG performance status was reported as 0-1 (95.9%) or 2 (4.2%). The most common mutation was M918T (60.1%), followed by extracellular cysteine mutations (23.8%). Efficacy results for cabozantinib and vandetanib treatment-naive *RET*-mutant MTC patients are summarised in Table 10.

Table 10 LIBRETTO-001: Objective response and duration of response

	Efficacy eligible patients IRC assessment
N	143
Objective response (CR + PR)	113
% (95% CI)	82.5 (75.3, 88.4)
Complete response n (%)	34 (23.8)
Partial response n (%)	84 (58.7)
<b>Duration of response (months)*</b>	
Median, 95% CI	NE (51.3, NE)
Rate (%) of duration of response	
≥ 12 months (95% CI)	91.4 (84.6, 95.3)
≥ 24 months (95% CI)	84.1 (75.9, 89.7)

NE = not estimable,

#### Previously treated RET-mutant medullary thyroid cancer

Of the RET-mutant MTC patients enrolled in LIBRETTO-001, 152 were previously treated with cabozantinib and/or vandetanib, and considered efficacy eligible. The median age was 58 years (range 17 years to 90 years); 1 patient (0.7%) was < 18 years of age. 63.8% of patients were male. 90.1% of patients were White while 1.3% were Asian, and 1.3% were Black. ECOG performance status was reported as 0-1 (92.7%) or 2 (7.2%). 98.0% of patients had metastatic disease. The most common mutation was M918T (65.1%), followed by extracellular cysteine mutations (15.8%). 100% (n = 152) of patients received prior systemic therapy with a median of 2 prior systemic regimens and 27.6% (n = 42) received 3 or more prior systemic regimens.

Efficacy results for previously treated RET-mutant MTC are summarised in Table 11.

<sup>\*</sup>Median duration of follow-up was 39.4 months (25<sup>th</sup>, 75<sup>th</sup> percentile: 32.3, 45.4). Data cut-off date 13 January 2023

Table 11 LIBRETTO-001: Objective response and duration of response

	Efficacy eligible patients IRC assessment
N	152
Objective response (CR + PR)	
% (95% CI)	77.6 (70.2, 84.0)
Complete response n (%)	19 (12.5)
Partial response n (%)	99 (65.1)
<b>Duration of response (months)*</b>	
Median (95% CI)	45.3 (33.6, NE)
Rate (%) of duration of response	
≥ 12 months (95% CI)	83.0 (74.6, 88.8)
≥ 24 months (95% CI)	66.4 (56.3, 74.7)

NE = not estimable

#### Other RET Fusion-Positive Solid Tumours

Efficacy was evaluated in 52 patients with *RET* fusion-positive tumours other than NSCLC and thyroid cancer with disease progression on or following prior systemic treatment or who had no satisfactory alternative treatment options. The median age was 54 years (range 21 to 85); 51.9% were female; 67.3% were White, 25.0% were Asian, and 5.8% were Black; ECOG performance status was 0-1 (92.3%) or 2 (7.7%) and 96.2% of patients had metastatic disease. Forty-seven patients (90.4%) received prior systemic therapy with a median of 2 prior systemic therapies (range 0 to 9) and 28.8% received 3 or more prior systemic therapies. No patients had been previously treated with a selective RET inhibitor. The most common cancers were pancreatic (25%), colon (25%), and salivary (7.7%). The most common fusion partners were NCOA4 (34.6%), CCDC6 (17.3%), and KIF5B (11.5%). Efficacy results for *RET* fusion-positive solid tumours other than NSCLC and thyroid cancer are summarized in Table 12 and Table 13.

Table 12 LIBRETTO-001: Objective response and duration of response

	Efficacy eligible patients IRC assessment	
N	52	
Objective response (CR+PR)		
% (95% CI)	44.2 (30.5, 58.7)	
Complete response n (%)	3 (5.8)	
Partial response n (%)	20 (38.5)	
<b>Duration of Response (months)*</b>		
Median (95% CI)	37.19 (13.3, NE)	
Rate (%) of duration of response		
≥ 6 months (95% CI)	84.7 (59.5, 94.8)	
≥ 12 months (95% CI)	79 (53.1, 91.6)	

<sup>\*</sup>Median duration of follow-up was 28.55 months (25<sup>th</sup>, 75<sup>th</sup> percentile: 11.2, 40.9)

NE = not estimable

Data cut-off date 13 January 2023

<sup>\*</sup>Median duration of follow-up was 38.3 months (25<sup>th</sup>, 75<sup>th</sup> percentile: 23.0, 46.1). Data cut-off date 13 January 2023

Table 13 LIBRETTO-001: Objective response and duration of response by Tumour Type

	Patients	ORR (IRC assessment)		DOR
Tumour Type	(N = 52)	n (%)	95% CI	Range (months)
Pancreatic	13	7 (53.8)	25.1, 80.8	2.50, 52.14
Colorectal	13	4 (30.8)	9.1, 61.4	1.84+, 13.31
Salivary	4	2 (50.0)	6.8, 93.2	5.72, 37.19
Cholangiocarcinoma	3	1 (33.3)	0.8, 90.6	14.82
Unknown primary	3	1 (33.3)	0.8, 90.6	9.23
Sarcoma	3	1 (33.3)	0.8, 90.6	31.44+
Breast	2	PR, CR	NA	2.30+, 17.28
Xanthogranuloma	2	NE, NE <sup>a</sup>	NA	NA
Carcinoma of the skin	2	NE, PR	NA	14.82+
Carcinoid	1	PR	NA	40.94+
Ovarian	1	PR	NA	28.55+
Pulmonary carcinosarcoma	1	NE	NA	NA
Rectal neuroendocrine	1	NE	NA	NA
Small intestine	1	CR	NA	24.54
Neuroendocrine	1	PR	NA	3.54+
Small cell lung cancer	1	SD	NA	NA

<sup>+</sup> denotes ongoing response.

CI = confidence interval, CR = complete response, DOR = duration of response, NA = not applicable, NE = not evaluable, ORR = objective response rate, PR = partial response, SD = stable disease. Data cut-off date 13 January 2023

Due to the rarity of RET fusion-positive cancer, patients were studied across multiple tumour types with a limited number of patients in some tumour types, causing uncertainty in the ORR estimate per tumour type. The ORR in the total population may not reflect the expected response in a specific tumour type.

# Paediatric population

As of 13 January 2023, 10 patients with *RET* fusion-positive thyroid cancer aged 12 to ≤21 years have been treated in LIBRETTO-121, an ongoing Phase 1/2 study in paediatric patients with an advanced solid or primary CNS tumour harbouring an activating RET alteration. Of these 10 patients, 8 patients were less than 18 years of age. Of the 10 patients, 4 were previously treated with radioactive iodine only, 2 had received prior systemic therapy that did not include radioactive iodine and 4 were not previously treated with any systemic therapy. For all 10 patients, per IRC, objective response rate was 60.0% (95% CI: 26.2, 87.8). 3 patients had confirmed complete response whilst 3 patients had confirmed partial response.

The European Medicines Agency has waived the obligation to submit the results of studies with selpercatinib in patients aged 6 months and below in solid tumours (see section 4.2 for information on paediatric use).

<sup>&</sup>lt;sup>a</sup> One xanthogranuloma patient had disease that could not be evaluated by IRC due to skin being the only site of disease. Based on investigator assessment, this patient had a CR.

The European Medicines Agency has deferred the obligation to submit the results of studies with selpercatinib in one or more subsets of the paediatric population in relapsed/refractory solid tumours, including RET fusion-positive solid tumours, RET-mutant medullary thyroid cancer, and other tumours with RET alteration/activation (see section 4.2 for information on paediatric use).

# Conditional approval

This medicinal product has been authorised under a so-called 'conditional approval' scheme. This means that further evidence on this medicinal product is awaited. The European Medicines Agency will review new information on this medicinal product at least every year and this SmPC will be updated as necessary.

# 5.2 Pharmacokinetic properties

The pharmacokinetics of selpercatinib were evaluated in patients with locally advanced or metastatic solid tumours administered 160 mg twice daily unless otherwise specified. Steady-state selpercatinib AUC and  $C_{max}$  increased in a linear to supra-dose proportional manner over the dose range of 20 mg once daily to 240 mg twice daily.

Steady-state was reached by approximately 7 days and the median accumulation ratio after administration of 160 mg twice daily was 3.4-fold. Mean steady-state selpercatinib [coefficient of variation (CV%)] C<sub>max</sub> was 2 980 (53%) ng/mL and AUC0-24h was 51 600 (58%) ng\*h/mL.

*In vivo* studies indicate that selpercatinib is a mild inhibitor of P-gp.

*In vitro* studies indicate that selpercatinib does not inhibit or induce CYP1A2, CYP2B6, CYP2C9, CYP2C19, or CYP2D6 at clinically relevant concentrations.

*In vitro* studies indicate that selpercatinib inhibits MATE1, and BCRP, but does not inhibit OAT1, OAT3, OCT1, OCT2, OATP1B1, OATP1B3, BSEP, and MATE2-K at clinically relevant concentrations. Selpercatinib may increase serum creatinine by decreasing renal tubular secretion of creatinine via inhibition of MATE1.

The hard capsule and film-coated tablet dosage forms of selpercatinib are bioequivalent.

#### Absorption

After an oral dose of 160 mg, Retsevmo was rapidly absorbed, with  $T_{max}$  of approximately 2 hours. Geometric mean absolute oral bioavailability was 73.2% (range: 60.2-81.5%).

#### Effect of food

Compared to selpercatinib AUC and  $C_{max}$  in the fasted state, selpercatinib AUC was increased by 9% and  $C_{max}$  was reduced by 14% after oral administration of a single 160 mg dose to healthy subjects taken with a high-fat meal. These changes were not considered to be clinically relevant. Therefore, selpercatinib can be taken with or without food.

#### Distribution

Selpercatinib mean (CV%) volume of distribution ( $V_{ss}/F$ ), estimated by Population PK analysis, is 203.1 (69%) L following oral administration of selpercatinib in adult patients. Selpercatinib is 96% bound to human plasma proteins *in vitro* and binding is independent of concentration. The blood-to-plasma concentration ratio is 0.7.

#### Biotransformation

Selpercatinib is metabolized predominantly by CYP3A4. Following oral administration of a single [14C] radiolabeled 160 mg dose of selpercatinib to healthy subjects, unchanged selpercatinib constituted 86% of the measured radioactive components in plasma.

#### Elimination

The mean (CV%) clearance (CL/F) of selpercatinib is 5.5 (45%) L/h and the half-life is 26.5 hours following oral administration of selpercatinib in adult patients. Following oral administration of a single [14C] radiolabeled 160 mg dose of selpercatinib to healthy subjects, 69% (14% unchanged) of the administered radioactivity was recovered in faeces and 24% (11.5% unchanged) was recovered in urine.

#### Special populations

# Age, gender and body weight

Age (range: 12 years to 92 years) or gender had no clinically meaningful effect on the pharmacokinetics of Retsevmo. Patients with a body weight < 50 kg should start Retsevmo treatment with a dose of 120 mg twice daily, while patients  $\ge 50 \text{ kg}$  should start Retsevmo treatment with a dose of 160 mg twice daily.

# Hepatic impairment

Selpercatinib  $AUC_{0-\infty}$  increased by 7% in subjects with mild, 32% in subjects with moderate Child-Pugh classification. Thus, selpercatinib exposure (AUC) in subjects with mild and moderate hepatic impairment (Child-Pugh class A and B) is comparable to exposure in healthy subjects when a dose of 160 mg is administered.

Selpercatinib  $AUC_{0-\infty}$  increased by 77% in subjects with severe hepatic impairment (Child-Pugh class C). There is limited clinical data on the safety of selpercatinib in patients with severe hepatic impairment. Therefore, dose modification is recommended for patients with severe hepatic impairment (section 4.2).

#### Renal impairment

In a clinical pharmacology study using single dose selpercatinib 160 mg, exposure (AUC) was unchanged in subjects with mild, moderate, or severe renal impairment. End stage renal disease (eGFR <15 ml/min) and dialysis patients have not been studied.

#### Paediatric population

Based on limited pharmacokinetic data, the  $C_{max}$  and AUC was similar in adolescent patients, 12-18 years of age, and in adults.

# 5.3 Preclinical safety data

Repeat-dose studies were conducted in juvenile and adolescent/adult rats and adolescent/adult minipigs to characterize toxicity. Target organs of toxicity common to the rat and minipig were hematopoietic system, lymphoid tissues, tongue, pancreas, gastro-intestinal tract, epiphyseal growth plate, and male reproductive tissues. In general, toxicities in these organs were reversible; the exceptions were the testicular toxicity in adolescent/adult and juvenile animals, and changes in growth plates in juvenile rats. Reversible toxicity was observed in the ovaries in minipigs only. At high doses, gastrointestinal toxicity caused morbidity at exposures in minipigs that were generally lower than exposures determined in humans at the recommended dose. In one minipig study, females exhibited a slight, reversible increase in QTc prolongation of approximately 12% compared to controls and 7% compared to pre-dose values. Target organs of toxicity observed only in rats were incisor tooth, liver, vagina, lungs, Brunner's gland, and multi-tissue mineralization associated with hyperphosphatemia. These toxicities only occurring in these organs in rats were reversible.

#### Juvenile toxicity

Selpercatinib exposure approximately 0.5-2 times the exposure in adult humans caused mortality in rats younger than 21 days old. Comparable exposure was tolerated in rats aged 21 days and older.

Juvenile and adolescent/adult rats and adolescent/adult minipigs with open growth plates administered selpercatinib exhibited microscopic changes of hypertrophy, hyperplasia, and dysplasia of growth plate cartilage (physis). In juvenile rats, the dysplasia at the growth plates was irreversible and associated with decreased femur length and reductions in bone mineral density. Skeletal changes were observed at exposure levels equivalent to those seen in adult patients taking the recommended dose of 160 mg BID.

Juvenile male rats administered selpercatinib and allowed to reach reproductive age after cessation of administration, exhibited decreased reproductive performance when mated with untreated female rats. Decreased fertility and copulation indices, increased pre- and post-implantation losses, and decreased number of viable embryos, were observed at an exposure approximately 3.4 times the efficacious exposure in adults.

#### Genotoxicity

Selpercatinib is not genotoxic at therapeutic doses. In an *in vivo* micronucleus assay in rats, selpercatinib was positive at concentrations >7 times the  $C_{max}$  at the human dose of 160 mg twice daily. In an *in vitro* micronucleus assay in human peripheral blood lymphocytes, an equivocal response was observed at a concentration approximately 485 times the  $C_{max}$  at the human dose.

#### Mutagenesis

Selpercatinib did not cause mutations in a bacterial mutagenicity assay.

# Carcinogenesis

Long-term studies to assess the carcinogenic potential of selpercatinib have not been performed.

# Embryotoxicity / Teratogenicity

Based on data from animal reproduction studies and its mechanism of action, selpercatinib can cause foetal harm when administered to a pregnant woman. Administration of selpercatinib to pregnant rats during organogenesis at maternal exposures that were approximately equal to those observed at the recommended human dose of 160 mg twice daily resulted in embryolethality and malformations.

#### Reproduction toxicity

Results of studies conducted in rats and minipigs suggest that selpercatinib could impair fertility in males and females.

In a fertility study in male rats, dose-dependent germ cell depletion and spermatid retention were observed at subclinical AUC-based exposure levels (0.2 times the clinical exposure at the recommended human dose). These effects were associated with reduced organ weights, reduced sperm motility, and an increase in the number of abnormal sperm at AUC-based exposure levels approximately twice the clinical exposure at the recommended human dose. Microscopic findings in the fertility study in male rats were consistent with effects in repeat dose studies in rats and minipigs, in which dose-dependent, non-reversible testicular degeneration was associated with reduced luminal sperm in the epididymis at subclinical AUC-based exposure levels (0.1 to 0.4 times the clinical exposure at the recommended human dose).

In a fertility and early embryonic study in female rats, a reduction in the number of estrous cycles as well as embryolethality were observed at AUC-based exposure levels approximately equal to clinical exposure at the recommended human dose. In repeat-dose studies in rats, reversible vaginal mucification with individual cell cornification and altered estrous cycles were noted at clinically relevant AUC-based exposure levels. In minipigs, decreased corpora lutea and/or corpora luteal cysts were observed at subclinical AUC-based clinical exposure levels (0.07 to 0.3 times the clinical exposure at the recommended human dose).

# 6. PHARMACEUTICAL PARTICULARS

# 6.1 List of excipients

#### Tablet core

Cellulose, microcrystalline Mannitol Croscarmellose sodium Hydroxypropylcellulose Sodium stearyl fumarate

# Film-coating

Retsevmo 40 mg film-coated tablets
Polyvinyl alcohol
Titanium dioxide (E171)
Macrogol
Talc
Black iron oxide (E172)

Retsevmo 80 mg film-coated tablets
Polyvinyl alcohol
Titanium dioxide (E171)
Macrogol
Talc
Red iron oxide (E172)
Black iron oxide (E172)

Retsevmo 120 mg film-coated tablets
Polyvinyl alcohol
Titanium dioxide (E171)
Macrogol
Talc
Black iron oxide (E172)
Red iron oxide (E172)

Retsevmo 160 mg film-coated tablets
Polyvinyl alcohol
Titanium dioxide (E171)
Macrogol
Talc
Red iron oxide (E172)

# 6.2 Incompatibilities

Not applicable.

# 6.3 Shelf life

3 years.

#### 6.4 Special precautions for storage

This medicinal product does not require any special storage conditions.

#### 6.5 Nature and contents of container

Cold formable aluminium foil (CFAF) blisters sealed with aluminium foil lidding. Each pack contains 30, 56 or 60 film-coated tablets.

Not all pack sizes may be marketed.

# 6.6 Special precautions for disposal

Any unused medicinal product or waste material should be disposed of in accordance with local requirements.

# 7. MARKETING AUTHORISATION HOLDER

Eli Lilly Nederland B.V. Papendorpseweg 83 3528BJ Utrecht The Netherlands

# 8. MARKETING AUTHORISATION NUMBER(S)

EU/1/20/1527/012

EU/1/20/1527/013

EU/1/20/1527/014

EU/1/20/1527/015

EU/1/20/1527/016

EU/1/20/1527/017

EU/1/20/1527/018

EU/1/20/1527/019

EU/1/20/1527/020

EU/1/20/1527/021

EU/1/20/1527/022

EU/1/20/1527/023

# 9. DATE OF FIRST AUTHORISATION/RENEWAL OF THE AUTHORISATION

Date of first authorisation: 11 February 2021 Date of latest renewal: 13 January 2025

# 10. DATE OF REVISION OF THE TEXT

Detailed information on this medicinal product is available on the website of the European Medicines Agency <a href="https://www.ema.europa.eu">https://www.ema.europa.eu</a>.

#### **ANNEX II**

- A. MANUFACTURER RESPONSIBLE FOR BATCH RELEASE
- B. CONDITIONS OR RESTRICTIONS REGARDING SUPPLY AND USE
- C. OTHER CONDITIONS AND REQUIREMENTS OF THE MARKETING AUTHORISATION
- D. CONDITIONS OR RESTRICTIONS WITH REGARD TO THE SAFE AND EFFECTIVE USE OF THE MEDICINAL PRODUCT
- E. SPECIFIC OBLIGATION TO COMPLETE POST-AUTHORISATION MEASURES FOR THE CONDITIONAL MARKETING AUTHORISATION

#### A. MANUFACTURER RESPONSIBLE FOR BATCH RELEASE

Name and address of the manufacturer responsible for batch release

Lilly, S.A. Avda. de la Industria, 30 28108 Alcobendas, Madrid Spain

#### B. CONDITIONS OR RESTRICTIONS REGARDING SUPPLY AND USE

Medicinal product subject to restricted medical prescription (see Annex I: Summary of Product Characteristics, section 4.2).

# C. OTHER CONDITIONS AND REQUIREMENTS OF THE MARKETING AUTHORISATION

• Periodic safety update reports (PSURs)

The requirements for submission of PSURs for this medicinal product are set out in Article 9 of Regulation (EC) No 507/2006 and, accordingly, the marketing authorisation holder (MAH) shall submit PSURs every 6 months.

The requirements for submission of PSURs for this medicinal product are set out in the list of Union reference dates (EURD list) provided for under Article 107c(7) of Directive 2001/83/EC and any subsequent updates published on the European medicines web-portal.

# D. CONDITIONS OR RESTRICTIONS WITH REGARD TO THE SAFE AND EFFECTIVE USE OF THE MEDICINAL PRODUCT

• Risk management plan (RMP)

The marketing authorisation holder (MAH) shall perform the required pharmacovigilance activities and interventions detailed in the agreed RMP presented in Module 1.8.2 of the marketing authorisation and any agreed subsequent updates of the RMP.

An updated RMP should be submitted:

- At the request of the European Medicines Agency;
- Whenever the risk management system is modified, especially as the result of new information being received that may lead to a significant change to the benefit/risk profile or as the result of an important (pharmacovigilance or risk minimisation) milestone being reached.

# E. SPECIFIC OBLIGATION TO COMPLETE POST-AUTHORISATION MEASURES FOR THE CONDITIONAL MARKETING AUTHORISATION

This being a conditional marketing authorisation and pursuant to Article 14a(4) of Regulation (EC) No 726/2004, the MAH shall complete, within the stated timeframe, the following measures:

Description	Due date
In order to further confirm the efficacy and safety of selpercatinib in the	30 June 2025
treatment of patients with RET fusion-positive thyroid cancer, the MAH should	
submit the final data from the study LIBRETTO-121.	
In order to further confirm the efficacy and safety of selpercatinib in the	31 December
treatment of patients with systemic treatment naïve RET fusion-positive thyroid	2025
cancer, the MAH should submit the final data from the cohort 2 of the pivotal	
study LIBRETTO-001.	
In order to further confirm the efficacy and safety of selpercatinib in the	31 December
treatment of patients with RET fusion-positive solid tumours other than NSCLC	2025
and thyroid cancer, the MAH should submit the final data from patients with	
RET-fusion positive solid tumours other than NSCLC and thyroid cancer	
enrolled in the pivotal study LIBRETTO-001.	

# ANNEX III LABELLING AND PACKAGE LEAFLET

A. LABELLING

DIAG	TIC DOTTLE CADTONS FOR 40 MC HARD CARSH FS
rlas	TIC BOTTLE - CARTONS FOR 40 MG HARD CAPSULES
1.	NAME OF THE MEDICINAL PRODUCT
Retsev	rmo 40 mg hard capsules catinib
2.	STATEMENT OF ACTIVE SUBSTANCE
Each l	nard capsule contains 40 mg selpercatinib.
3.	LIST OF EXCIPIENTS
4.	PHARMACEUTICAL FORM AND CONTENTS
60 har	d capsules
5.	METHOD AND ROUTE OF ADMINISTRATION
Oral u Read t	se. he package leaflet before use.
	SPECIAL WARNING THAT THE MEDICINAL PRODUCT MUST BE STORED OUT OF THE SIGHT AND REACH OF CHILDREN
Keep	out of the sight and reach of children.
7.	OTHER SPECIAL WARNING(S), IF NECESSARY
8.	EXPIRY DATE
EXP	
9.	SPECIAL STORAGE CONDITIONS
	SPECIAL PRECAUTIONS FOR DISPOSAL OF UNUSED MEDICINAL PRODUCTS OR WASTE MATERIALS DERIVED FROM SUCH MEDICINAL PRODUCTS, IF APPROPRIATE

PARTICULARS TO APPEAR ON THE OUTER PACKAGING

Discard unused contents appropriately.

Eli Lilly Nederland B.V., Papendorpseweg 83, 3528BJ Utrecht, The Netherlands.
12. MARKETING AUTHORISATION NUMBER(S)
EU/1/20/1527/001
13. BATCH NUMBER
Lot
14. GENERAL CLASSIFICATION FOR SUPPLY
15. INSTRUCTIONS ON USE
16. INFORMATION IN BRAILLE
Retsevmo 40 mg
17. UNIQUE IDENTIFIER – 2D BARCODE
2D barcode carrying the unique identifier included.
18. UNIQUE IDENTIFIER - HUMAN READABLE DATA
PC SN NN

11. NAME AND ADDRESS OF THE MARKETING AUTHORISATION HOLDER

PARTICULARS TO APPEAR ON THE IMMEDIATE PACKAGING
PLASTIC BOTTLE - LABEL FOR 40 MG HARD CAPSULES
1. NAME OF THE MEDICINAL PRODUCT
Retsevmo 40 mg hard capsules selpercatinib
2. STATEMENT OF ACTIVE SUBSTANCE
Each hard capsule contains 40 mg selpercatinib.
3. LIST OF EXCIPIENTS
4. PHARMACEUTICAL FORM AND CONTENTS
60 hard capsules
5. METHOD AND ROUTE OF ADMINISTRATION
Oral use. Read the package leaflet before use.
6. SPECIAL WARNING THAT THE MEDICINAL PRODUCT MUST BE STORED OUT OF THE SIGHT AND REACH OF CHILDREN
Keep out of the sight and reach of children.
7. OTHER SPECIAL WARNING(S), IF NECESSARY
If inner seal is broken, do not use.
8. EXPIRY DATE
EXP
9. SPECIAL STORAGE CONDITIONS
10. SPECIAL PRECAUTIONS FOR DISPOSAL OF UNUSED MEDICINAL PRODUCTS OR WASTE MATERIALS DERIVED FROM SUCH MEDICINAL PRODUCTS, IF APPROPRIATE

Discard unused contents appropriately.

11.	NAME AND ADDRESS OF THE MARKETING AUTHORISATION HOLDER
Lilly	logo
12.	MARKETING AUTHORISATION NUMBER(S)
EU/1	/20/1527/001
13.	BATCH NUMBER
13.	DATCH NUMBER
Lot	
Lot	
14.	GENERAL CLASSIFICATION FOR SUPPLY
L	
15.	INSTRUCTIONS ON USE
16.	INFORMATION IN BRAILLE
17.	UNIQUE IDENTIFIER – 2D BARCODE
18.	UNIQUE IDENTIFIER - HUMAN READABLE DATA

PARTICULARS TO APPEAR ON THE OUTER PACKAGING
BLISTER PACK - CARTONS FOR 40 MG HARD CAPSULES
1. NAME OF THE MEDICINAL PRODUCT
Retsevmo 40 mg hard capsules selpercatinib
2. STATEMENT OF ACTIVE SUBSTANCE
Each hard capsule contains 40 mg selpercatinib.
3. LIST OF EXCIPIENTS
4. PHARMACEUTICAL FORM AND CONTENTS
14 hard capsules 42 hard capsules 56 hard capsules 168 hard capsules
A METHOD AND DOUTE OF ADMINISTRATION
5. METHOD AND ROUTE OF ADMINISTRATION
Oral use. Read the package leaflet before use.
Oral use.
Oral use. Read the package leaflet before use.  6. SPECIAL WARNING THAT THE MEDICINAL PRODUCT MUST BE STORED OUT
Oral use. Read the package leaflet before use.  6. SPECIAL WARNING THAT THE MEDICINAL PRODUCT MUST BE STORED OUT OF THE SIGHT AND REACH OF CHILDREN
Oral use. Read the package leaflet before use.  6. SPECIAL WARNING THAT THE MEDICINAL PRODUCT MUST BE STORED OUT OF THE SIGHT AND REACH OF CHILDREN  Keep out of the sight and reach of children.
Oral use. Read the package leaflet before use.  6. SPECIAL WARNING THAT THE MEDICINAL PRODUCT MUST BE STORED OUT OF THE SIGHT AND REACH OF CHILDREN  Keep out of the sight and reach of children.
Oral use. Read the package leaflet before use.  6. SPECIAL WARNING THAT THE MEDICINAL PRODUCT MUST BE STORED OUT OF THE SIGHT AND REACH OF CHILDREN  Keep out of the sight and reach of children.  7. OTHER SPECIAL WARNING(S), IF NECESSARY
Oral use. Read the package leaflet before use.  6. SPECIAL WARNING THAT THE MEDICINAL PRODUCT MUST BE STORED OUT OF THE SIGHT AND REACH OF CHILDREN  Keep out of the sight and reach of children.  7. OTHER SPECIAL WARNING(S), IF NECESSARY  8. EXPIRY DATE

10. SPECIAL PRECAUTIONS FOR DISPOSAL OF UNUSED MEDICINAL PRODUCTS OR WASTE MATERIALS DERIVED FROM SUCH MEDICINAL PRODUCTS, IF APPROPRIATE	
Discard unused contents appropriately.	
11. NAME AND ADDRESS OF THE MARKETING AUTHORISATION HOLDER	
Eli Lilly Nederland B.V., Papendorpseweg 83, 3528BJ Utrecht, The Netherlands.	
12. MARKETING AUTHORISATION NUMBER(S)	
EU/1/20/1527/004 (14 hard capsules) EU/1/20/1527/005 (42 hard capsules) EU/1/20/1527/006 (56 hard capsules) EU/1/20/1527/007 (168 hard capsules)	
13. BATCH NUMBER	
Lot	
14. GENERAL CLASSIFICATION FOR SUPPLY	
15. INSTRUCTIONS ON USE	
16. INFORMATION IN BRAILLE	
Retsevmo 40 mg	
17. UNIQUE IDENTIFIER – 2D BARCODE	
2D barcode carrying the unique identifier included.	
18. UNIQUE IDENTIFIER - HUMAN READABLE DATA	
PC SN NN	

MINIMUM PARTICULARS TO APPEAR ON BLISTERS OR STRIPS			
BLIS	BLISTER PACK - BLISTER CARD FOR 40 MG HARD CAPSULES		
1.	NAME OF THE MEDICINAL PRODUCT		
	vmo 40 mg hard capsules reatinib		
2.	NAME OF THE MARKETING AUTHORISATION HOLDER		
Lilly			
3.	EXPIRY DATE		
EXP			
4.	BATCH NUMBER		
Lot			
5.	OTHER		
morni			
eveni	ng		

BLISTER PACK - BLISTER TO BE USED INSIDE THE BLISTER CARDS FOR 40 MG HARD CAPSULES	
1.	NAME OF THE MEDICINAL PRODUCT
	vmo 40 mg reatinib
2.	NAME OF THE MARKETING AUTHORISATION HOLDER
Lilly	
3.	EXPIRY DATE
EXP	
4.	BATCH NUMBER
Lot	
5	OTHER

MINIMUM PARTICULARS TO APPEAR ON BLISTERS OR STRIPS

PLASTIC BOTTLE - CARTONS FOR 80 MG HARD CAPSULES	
1. NAME OF THE MEDICINAL PRODUCT	
Retsevmo 80 mg hard capsules selpercatinib	
2. STATEMENT OF ACTIVE SUBSTANCE	
Each hard capsule contains 80 mg selpercatinib.	
3. LIST OF EXCIPIENTS	
4. PHARMACEUTICAL FORM AND CONTENTS	
60 hard capsules 120 hard capsules	
5. METHOD AND ROUTE OF ADMINISTRATION	
Oral use. Read the package leaflet before use.	
6. SPECIAL WARNING THAT THE MEDICINAL PRODUCT MUST BE STORED OUT OF THE SIGHT AND REACH OF CHILDREN	
Keep out of the sight and reach of children.	
7. OTHER SPECIAL WARNING(S), IF NECESSARY	
8. EXPIRY DATE	
EXP	
9. SPECIAL STORAGE CONDITIONS	
10. SPECIAL PRECAUTIONS FOR DISPOSAL OF UNUSED MEDICINAL PRODUCTS OR WASTE MATERIALS DERIVED FROM SUCH MEDICINAL PRODUCTS, IF APPROPRIATE	
Discard unused contents appropriately.	

PARTICULARS TO APPEAR ON THE OUTER PACKAGING

Eli L	illy Nederland B.V., Papendorpseweg 83, 3528BJ Utrecht, The Netherlands.
12.	MARKETING AUTHORISATION NUMBER(S)
	/20/1527/002 (60 hard capsules) /20/1527/003 (120 hard capsules)
13.	BATCH NUMBER
Lot	
14.	GENERAL CLASSIFICATION FOR SUPPLY
15.	INSTRUCTIONS ON USE
16.	INFORMATION IN BRAILLE
Retse	evmo 80 mg
17.	UNIQUE IDENTIFIER – 2D BARCODE
2D b	arcode carrying the unique identifier included.
18.	UNIQUE IDENTIFIER - HUMAN READABLE DATA
PC SN NN	

NAME AND ADDRESS OF THE MARKETING AUTHORISATION HOLDER

11.

PLASTIC BOTTLE - LABEL FOR 80 MG HARD CAPSULES	
1. NAME OF THE MEDICINAL PRODUCT	
Retsevmo 80 mg hard capsules selpercatinib	
2. STATEMENT OF ACTIVE SUBSTANCE	
Each hard capsule contains 80 mg selpercatinib.	
3. LIST OF EXCIPIENTS	
4. PHARMACEUTICAL FORM AND CONTENTS	
60 hard capsules 120 hard capsules	
5. METHOD AND ROUTE OF ADMINISTRATION	
Oral use. Read the package leaflet before use.	
6. SPECIAL WARNING THAT THE MEDICINAL PRODUCT MUST BE STORED OUT OF THE SIGHT AND REACH OF CHILDREN	
Keep out of the sight and reach of children.	
7. OTHER SPECIAL WARNING(S), IF NECESSARY	
If inner seal is broken, do not use.	
8. EXPIRY DATE	
EXP	
9. SPECIAL STORAGE CONDITIONS	
10. SPECIAL PRECAUTIONS FOR DISPOSAL OF UNUSED MEDICINAL PRODUCTS OR WASTE MATERIALS DERIVED FROM SUCH MEDICINAL PRODUCTS, IF APPROPRIATE	

PARTICULARS TO APPEAR ON THE IMMEDIATE PACKAGING

75

Discard unused contents appropriately.

11.	NAME AND ADDRESS OF THE MARKETING AUTHORISATION HOLDER
Lilly	logo
Lilly	logo
-10	MADVETNIC AVENODICATION NUMBER (C)
12.	MARKETING AUTHORISATION NUMBER(S)
EU/1	/20/1527/002 (60 hard capsules)
	/20/1527/003 (120 hard capsules)
13.	BATCH NUMBER
Lot	
Lot	
14.	GENERAL CLASSIFICATION FOR SUPPLY
1.,	GENERAL CENSOR PONTON FOR SETTER
15.	INSTRUCTIONS ON USE
10.	INSTRUCTIONS ON USE
16.	INFORMATION IN BRAILLE
17.	UNIQUE IDENTIFIER – 2D BARCODE
•	
18.	UNIQUE IDENTIFIER – HUMAN READABLE DATA

PARTICULARS TO APPEAR ON THE OUTER PACKAGING	
BLISTER PACK - CARTONS FOR 80 MG HARD CAPSULES	
1. NAME OF THE MEDICINAL PRODUCT	
Retsevmo 80 mg hard capsules selpercatinib	
2. STATEMENT OF ACTIVE SUBSTANCE	
Each hard capsule contains 80 mg selpercatinib.	
3. LIST OF EXCIPIENTS	
4. PHARMACEUTICAL FORM AND CONTENTS	
14 hard capsules 28 hard capsules 56 hard capsules 112 hard capsules	
5. METHOD AND ROUTE OF ADMINISTRATION	
Oral use. Read the package leaflet before use.	
6. SPECIAL WARNING THAT THE MEDICINAL PRODUCT MUST BE STORED OUT OF THE SIGHT AND REACH OF CHILDREN	
Keep out of the sight and reach of children.	
7. OTHER SPECIAL WARNING(S), IF NECESSARY	
8. EXPIRY DATE	
EXP	
9. SPECIAL STORAGE CONDITIONS	

10. SPECIAL PRECAUTIONS FOR DISPOSAL OF UNUSED MEDICINAL PRODUCTS OR WASTE MATERIALS DERIVED FROM SUCH MEDICINAL PRODUCTS, IF APPROPRIATE		
Discard unused contents appropriately.		
11. NAME AND ADDRESS OF THE MARKETING AUTHORISATION HOLDER		
Eli Lilly Nederland B.V., Papendorpseweg 83, 3528BJ Utrecht, The Netherlands.		
12. MARKETING AUTHORISATION NUMBER(S)		
EU/1/20/1527/008 (14 hard capsules) EU/1/20/1527/009 (28 hard capsules) EU/1/20/1527/010 (56 hard capsules) EU/1/20/1527/011 (112 hard capsules)		
13. BATCH NUMBER		
Lot		
14. GENERAL CLASSIFICATION FOR SUPPLY		
15. INSTRUCTIONS ON USE		
16. INFORMATION IN BRAILLE		
Retsevmo 80 mg		
17. UNIQUE IDENTIFIER – 2D BARCODE		
2D barcode carrying the unique identifier included.		

UNIQUE IDENTIFIER – HUMAN READABLE DATA

18.

PC SN NN

MINIMUM PARTICULARS TO APPEAR ON BLISTERS OR STRIPS			
BLIS	BLISTER PACK - BLISTER CARD FOR 80 MG HARD CAPSULES		
1.	NAME OF THE MEDICINAL PRODUCT		
Retsev selper	Retsevmo 80 mg hard capsules selpercatinib		
2.	NAME OF THE MARKETING AUTHORISATION HOLDER		
Lilly			
3.	EXPIRY DATE		
EXP			
4.	BATCH NUMBER		
Lot			
5.	OTHER		
morni evenin			

BLISTER PACK - BLISTER TO BE USED INSIDE THE BLISTER CARDS FOR 80 MG HARD CAPSULES		
1.	NAME OF THE MEDICINAL PRODUCT	
	vmo 80 mg reatinib	
2.	NAME OF THE MARKETING AUTHORISATION HOLDER	
Lilly		
3.	EXPIRY DATE	
EXP		
4.	BATCH NUMBER	
Lot		
5.	OTHER	

MINIMUM PARTICULARS TO APPEAR ON BLISTERS OR STRIPS

1111	THE OF TEXT TO THE DESCRIPTION OF THE OFFICE OFFICE OF THE OFFICE OFFICE OFFICE OFFICE OFFICE OFFICE	
CAF	RTONS FOR 40 MG FILM-COATED TABLETS	
1.	NAME OF THE MEDICINAL PRODUCT	
	evmo 40 mg film-coated tablets ercatinib	
2.	STATEMENT OF ACTIVE SUBSTANCE	
Each	film-coated tablet contains 40 mg selpercatinib.	
3.	LIST OF EXCIPIENTS	
4.	PHARMACEUTICAL FORM AND CONTENTS	
56 fi	lm-coated tablets lm-coated tablets lm-coated tablets	
5.	METHOD AND ROUTE OF ADMINISTRATION	
Oral Read	use. I the package leaflet before use.	
6.	SPECIAL WARNING THAT THE MEDICINAL PRODUCT MUST BE STORED OUT OF THE SIGHT AND REACH OF CHILDREN	
Кеер	o out of the sight and reach of children.	
7.	OTHER SPECIAL WARNING(S), IF NECESSARY	
8. EXPIRY DATE		
EXP		
9.	SPECIAL STORAGE CONDITIONS	
10.	SPECIAL PRECAUTIONS FOR DISPOSAL OF UNUSED MEDICINAL PRODUCTS OR WASTE MATERIALS DERIVED FROM SUCH MEDICINAL PRODUCTS, IF	

PARTICULARS TO APPEAR ON THE OUTER PACKAGING

Discard unused contents appropriately.

**APPROPRIATE** 

11.	NAME AND ADDRESS OF THE MARKETING AUTHORISATION HOLDER
Eli L	illy Nederland B.V., Papendorpseweg 83, 3528BJ Utrecht, The Netherlands.
12.	MARKETING AUTHORISATION NUMBER(S)
	/20/1527/012 (30 film-coated tablets)
	2/20/1527/013 (56 film-coated tablets) 2/20/1527/014 (60 film-coated tablets)
EU/I	720/1327/014 (60 Him-coated tablets)
13.	BATCH NUMBER
Lot	
Lot	
1.4	CENEDAL CLASSIFICATION FOR SURBLY
14.	GENERAL CLASSIFICATION FOR SUPPLY
15.	INSTRUCTIONS ON USE
16.	INFORMATION IN BRAILLE
	10
Retso	evmo 40 mg
17.	UNIQUE IDENTIFIER – 2D BARCODE
2D b	arcode carrying the unique identifier included.
	1
18.	UNIQUE IDENTIFIER - HUMAN READABLE DATA
PC	
SN NN	
TNTA	

MINIMUM PARTICULARS TO APPEAR ON BLISTERS OR STRIPS		
BLISTERS FOR 40 MG FILM-COATED TABLETS		
1. NAME OF THE MEDICINAL PRODUCT		
Retsevmo 40 mg tablets selpercatinib		
2. NAME OF THE MARKETING AUTHORISATION HOLDER		
Lilly		
3. EXPIRY DATE		
EXP		
4. BATCH NUMBER		
Lot		
5. OTHER		

PARTICULARS TO APPEAR ON THE OUTER PACKAGING
CARTONS FOR 80 MG FILM-COATED TABLETS
1. NAME OF THE MEDICINAL PRODUCT
Retsevmo 80 mg film-coated tablets selpercatinib
2. STATEMENT OF ACTIVE SUBSTANCE
Each film-coated tablet contains 80 mg selpercatinib.
3. LIST OF EXCIPIENTS
4. PHARMACEUTICAL FORM AND CONTENTS
30 film-coated tablets 56 film-coated tablets 60 film-coated tablets
5. METHOD AND ROUTE OF ADMINISTRATION
Oral use. Read the package leaflet before use.
6. SPECIAL WARNING THAT THE MEDICINAL PRODUCT MUST BE STORED OUT OF THE SIGHT AND REACH OF CHILDREN
Keep out of the sight and reach of children.
7. OTHER SPECIAL WARNING(S), IF NECESSARY
8. EXPIRY DATE
EXP
9. SPECIAL STORAGE CONDITIONS
10. SPECIAL PRECAUTIONS FOR DISPOSAL OF UNUSED MEDICINAL PRODUCTS OR WASTE MATERIALS DERIVED FROM SUCH MEDICINAL PRODUCTS, IF

Discard unused contents appropriately.

**APPROPRIATE** 

11.	NAME AND ADDRESS OF THE MARKETING AUTHORISATION HOLDER
Eli L	illy Nederland B.V., Papendorpseweg 83, 3528BJ Utrecht, The Netherlands.
12.	MARKETING AUTHORISATION NUMBER(S)
DI 1/4	(0.0/1.50.7/0.1.5 (0.0.5)
	/20/1527/015 (30 film-coated tablets) /20/1527/016 (56 film-coated tablets)
	/20/1527/010 (50 film-coated tablets)
	, , , , , , , , , , , , , , , , , , ,
13.	BATCH NUMBER
Lot	
Lot	
14.	GENERAL CLASSIFICATION FOR SUPPLY
14.	GENERAL CLASSIFICATION FOR SUPPLY
15.	INSTRUCTIONS ON USE
16.	INFORMATION IN BRAILLE
Data	evmo 80 mg
Keise	evino eo mg
17.	UNIQUE IDENTIFIER – 2D BARCODE
1/.	UNIQUE IDENTIFIER – 2D BARCODE
2D b	arcode carrying the unique identifier included.
18.	UNIQUE IDENTIFIER - HUMAN READABLE DATA
DC.	
PC SN	

MINIMUM PARTICULARS TO APPEAR ON BLISTERS OR STRIPS		
BLISTERS FOR 80 MG FILM-COATED TABLETS		
1. NAME OF THE MEDICINAL PRODUCT		
Retsevmo 80 mg tablets selpercatinib		
2. NAME OF THE MARKETING AUTHORISATION HOLDER		
Lilly		
3. EXPIRY DATE		
EXP		
4. BATCH NUMBER		
Lot		
5 OTHER		

PARTICULARS TO APPEAR ON THE OUTER PACKAGING		
CARTONS FOR 120 MG FILM-COATED TABLETS		
1. NAME OF THE MEDICINAL PRODUCT		
Retsevmo 120 mg film-coated tablets selpercatinib		
2. STATEMENT OF ACTIVE SUBSTANCE		
Each film-coated tablet contains 120 mg selpercatinib.		
3. LIST OF EXCIPIENTS		
4. PHARMACEUTICAL FORM AND CONTENTS		
30 film-coated tablets 56 film-coated tablets 60 film-coated tablets		
5. METHOD AND ROUTE OF ADMINISTRATION		
Oral use. Read the package leaflet before use.		
6. SPECIAL WARNING THAT THE MEDICINAL PRODUCT MUST BE STORED OUT OF THE SIGHT AND REACH OF CHILDREN		
Keep out of the sight and reach of children.		
7. OTHER SPECIAL WARNING(S), IF NECESSARY		
8. EXPIRY DATE		
EXP		
9. SPECIAL STORAGE CONDITIONS		

10.	OR WASTE MATERIALS DERIVED FROM SUCH MEDICINAL PRODUCTS, IF APPROPRIATE
Disca	ard unused contents appropriately.
11.	NAME AND ADDRESS OF THE MARKETING AUTHORISATION HOLDER
Eli Li	illy Nederland B.V., Papendorpseweg 83, 3528BJ Utrecht, The Netherlands.
12.	MARKETING AUTHORISATION NUMBER(S)
EU/1.	/20/1527/018 (30 film-coated tablets) /20/1527/019 (56 film-coated tablets) /20/1527/020 (60 film-coated tablets)
13.	BATCH NUMBER
Lot	
14.	GENERAL CLASSIFICATION FOR SUPPLY
15.	INSTRUCTIONS ON USE
16.	INFORMATION IN BRAILLE
Retse	vmo 120 mg
17.	UNIQUE IDENTIFIER – 2D BARCODE
2D ba	arcode carrying the unique identifier included.
18.	UNIQUE IDENTIFIER - HUMAN READABLE DATA
PC SN NN	

MINIMUM PARTICULARS TO APPEAR ON BLISTERS OR STRIPS		
BLISTERS FOR 120 MG FILM-COATED TABLETS		
1. NAME OF THE MEDICINAL PRODUCT		
Retsevmo 120 mg tablets selpercatinib		
2. NAME OF THE MARKETING AUTHORISATION HOLDER		
Lilly		
3. EXPIRY DATE		
EXP		
4. BATCH NUMBER		
Lot		
5 OTHER		

PARTICULARS TO APPEAR ON THE OUTER PACKAGING		
CARTONS FOR 160 MG FILM-COATED TABLETS		
1. NAME OF THE MEDICINAL PRODUCT		
Retsevmo 160 mg film-coated tablets selpercatinib		
2. STATEMENT OF ACTIVE SUBSTANCE		
Each film-coated tablet contains 160 mg selpercatinib.		
3. LIST OF EXCIPIENTS		
4. PHARMACEUTICAL FORM AND CONTENTS		
30 film-coated tablets 56 film-coated tablets 60 film-coated tablets		
5. METHOD AND ROUTE OF ADMINISTRATION		
Oral use. Read the package leaflet before use.		
6. SPECIAL WARNING THAT THE MEDICINAL PRODUCT MUST BE STORED OUT OF THE SIGHT AND REACH OF CHILDREN		
Keep out of the sight and reach of children.		
7. OTHER SPECIAL WARNING(S), IF NECESSARY		
8. EXPIRY DATE		
EXP		
9. SPECIAL STORAGE CONDITIONS		

10.	SPECIAL PRECAUTIONS FOR DISPOSAL OF UNUSED MEDICINAL PRODUCTS OR WASTE MATERIALS DERIVED FROM SUCH MEDICINAL PRODUCTS, IF APPROPRIATE		
Disca	ard unused contents appropriately.		
11.	NAME AND ADDRESS OF THE MARKETING AUTHORISATION HOLDER		
Eli L	Eli Lilly Nederland B.V., Papendorpseweg 83, 3528BJ Utrecht, The Netherlands.		
12.	MARKETING AUTHORISATION NUMBER(S)		
EU/1	/20/1527/021 (30 film-coated tablets) /20/1527/022 (56 film-coated tablets) /20/1527/023 (60 film-coated tablets)		
13.	BATCH NUMBER		
Lot			
14.	GENERAL CLASSIFICATION FOR SUPPLY		
15.	INSTRUCTIONS ON USE		
16.	INFORMATION IN BRAILLE		
Retse	evmo 160 mg		
17.	UNIQUE IDENTIFIER – 2D BARCODE		
2D ba	arcode carrying the unique identifier included.		
18.	UNIQUE IDENTIFIER - HUMAN READABLE DATA		
PC SN NN			

MINIMUM PARTICULARS TO APPEAR ON BLISTERS OR STRIPS		
BLISTERS FOR 160 MG FILM-COATED TABLETS		
1. NAME OF THE MEDICINAL PRODUCT		
Retsevmo 160 mg tablets selpercatinib		
2. NAME OF THE MARKETING AUTHORISATION HOLDER		
Lilly		
3. EXPIRY DATE		
EXP		
4. BATCH NUMBER		
Lot		
5. OTHER		

B. PACKAGE LEAFLET

## Package leaflet: Information for the patient

# Retsevmo 40 mg hard capsules Retsevmo 80 mg hard capsules

selpercatinib

This medicine is subject to additional monitoring. This will allow quick identification of new safety information. You can help by reporting any side effects you may get. See the end of section 4 for how to report side effects.

# Read all of this leaflet carefully before you start taking this medicine because it contains important information for you.

- Keep this leaflet. You may need to read it again.
- If you have any further questions, ask your doctor, pharmacist or nurse.
- This medicine has been prescribed for you only. Do not pass it on to others. It may harm them, even if their signs of illness are the same as yours.
- If you get any side effects, talk to your doctor, pharmacist or nurse. This includes any possible side effects not listed in this leaflet. See section 4.
- This leaflet has been written as though the person taking the medicine is reading it. If you are giving this medicine to your child, please replace "you" with "your child" throughout.

#### What is in this leaflet

- 1. What Retsevmo is and what it is used for
- 2. What you need to know before you take Retsevmo
- 3. How to take Retseymo
- 4. Possible side effects
- 5. How to store Retseymo
- 6. Contents of the pack and other information

#### 1. What Retseymo is and what it is used for

Retsevmo is an anticancer medicine containing the active substance selpercatinib.

It is used to treat the following cancers which are caused by certain abnormal changes in the RET gene and which have spread and/or cannot be removed by surgery:

- A type of lung cancer called non-small cell lung cancer, in adults who have not previously been treated with a *RET* inhibitor medicine.
- Thyroid cancer (any type) in adults and adolescents 12 years and older if radioactive iodine treatment, when appropriate, has failed to control your cancer.
- A rare type of thyroid cancer called medullary thyroid cancer in adults and adolescents 12 years and older.
- Solid tumours (cancer) in other parts of the body in adults after prior therapies have failed to control the cancer.

Your doctor will perform a test to check if your cancer has a change in the RET gene to make sure that Retsevmo is right for you.

## **How Retseymo works**

In patients whose cancer has an altered RET gene, the change in the gene causes the body to make an abnormal RET protein, which can lead to uncontrolled cell growth and cancer. Retsevmo blocks the action of the abnormal RET protein and so may slow or stop the growth of the cancer. It may also help to shrink the cancer.

If you have any questions about how Retsevmo works or why this medicine has been prescribed for you, ask your doctor.

# 2. What you need to know before you take Retsevmo

#### Do not take Retsevmo

- if you are allergic to selpercatinib or any of the other ingredients of this medicine (listed in section 6).

# Warnings and precautions

Talk to your doctor before taking Retsevmo:

- If you have lung or breathing problems other than lung cancer.
- If you have high blood pressure.
- If you have been told that you have an abnormality of your heart tracing after an electrocardiogram (ECG) known as prolonged QT interval.
- If you have problems with your thyroid or levels of thyroid hormone.
- Retsevmo may affect fertility in females and males, which may affect your ability to have children. Talk to your doctor if this is a concern for you.
- If you have a recent history of significant bleeding.

Retsevmo may cause hypersensitivity reactions such as fever, rash and pain. If you experience any of these reactions, talk to your doctor. After checking your symptoms, your doctor may ask you to take corticosteroids until your symptoms are better.

A fast breakdown of cancer cells (tumour lysis syndrome, TLS) can occur when you are taking Retsevmo. This can cause irregular heartbeat, kidney failure or abnormal blood test results. Talk to your doctor if you have a history of kidney problems or low blood pressure, because this may increase the risks associated with TLS.

Retsevmo may cause irregular hip joint growth or damage in paediatric patients (<18 years of age). If you experience pain in the hip or knee or have an unexplained limp, talk to your doctor.

See section 4, "Possible side effects", and talk to your doctor if you have any symptoms.

## What your doctor will check before and during your treatment

- Retsevmo may cause severe, life-threatening, or fatal inflammation of the lungs. Your doctor will monitor you before and during treatment with Retsevmo for symptoms. Tell your doctor right away if you notice any symptoms of lung problems including breathlessness, cough and raised temperature.
- Retsevmo may affect your blood pressure. You will have your blood pressure measured before and during treatment with Retsevmo.
- Retsevmo may affect the way your liver works. Tell your doctor right away if you develop symptoms of liver problems including: jaundice (yellow discoloration of the skin and eyes), loss of appetite, nausea or vomiting, or pain on the upper right side of your stomach area.
- Retsevmo may result in abnormal ECGs. You will have an ECG taken before and during your treatment with Retsevmo. Tell your doctor if you experience fainting as it may be a symptom of abnormal ECG.
- Retsevmo may affect how your thyroid works. Your doctor will monitor your thyroid function before and during treatment with Retsevmo.
- You will have regular blood tests before and during treatment with Retsevmo, to check your liver function and electrolytes (such as sodium, potassium, magnesium and calcium) in your blood.
- If you are under 18 years of age, your doctor may monitor your growth during treatment. If you have hip, knee, or other leg pain let your doctor know.

#### Children and adolescents

Retsevmo is not intended for use in patients less than 18 years of age in lung cancer.

The thyroid cancer (including medullary thyroid cancer) indications do not cover children younger than 12 years of age.

#### Other medicines and Retsevmo

Tell your doctor or pharmacist if you are taking, have recently taken or might take any other medicines.

In particular, tell your doctor or pharmacist before taking Retsevmo if you are taking the following:

- medicines that may increase the concentration of Retsevmo in the blood:
  - o Clarithromycin (used to treat bacterial infections)
  - Itraconazole, ketoconazole, posaconazole, voriconazole (used to treat fungal infections)
  - o Atazanavir, ritonavir, cobicistat (used to treat HIV infections/AIDS)
- medicines that may reduce the effectiveness of Retsevmo:
  - o Carbamazepine (used to treat epilepsy, nerve pain, bipolar disorder)
  - o Rifampicin (used to treat tuberculosis (TB) and some other infections)
  - o St. John's wort (a herbal product used to treat mild depression and anxiety)
  - Omeprazole, lansoprazole, or other proton pump inhibitors used to treat heartburn, ulcers, and acid reflux. If you are taking any of these medicines, then take Retsevmo with a full meal
  - Ranitidine, famotidine or other H2 blockers used to treat ulcers and acid reflux. If you
    are taking any of these medicines, then you need to take them 2 hours after taking
    Retseymo
  - medicines whose concentration in the blood might be increased by Retsevmo:
    - o Repaglinide (used to treat type 2 diabetes and control blood sugar)
    - o Dasabuvir (used to treat hepatitis C)
    - o Selexipag (used to treat pulmonary arterial hypertension)
    - o Digoxin (used to treat heart disorders)
    - o Lovastatin and simvastatin (used to treat high cholesterol)
    - o Dabigatran (used to prevent and treat blood clots)
    - medicines that may be less effective when taken with Retsevmo:
      - Levothyroxine (used to treat hypothyroidism)

## Pregnancy, breast-feeding and fertility

#### Pregnancy

If you are pregnant, think you may be pregnant or are planning to have a baby, ask your doctor before taking this medicine.

You should not use Retsevmo during pregnancy, since the effect of Retsevmo on the unborn is not known.

## **Breast-feeding**

Do not breast-feed during treatment with Retsevmo as Retsevmo could harm a breast-feed baby. It is not known if Retsevmo passes into breast milk. You should not breast-feed for at least one week after your last dose of Retsevmo.

#### Contraception

It is recommended that women avoid becoming pregnant and that men do not father children during treatment with Retsevmo, because this medicine could harm the baby. If there is any possibility that the person taking this medicine may become pregnant or father a child, they must use adequate contraception during treatment and for at least one week after the last dose of Retsevmo.

#### **Fertility**

Retsevmo can affect your ability to have children. Talk to your doctor to seek advice about fertility preservation prior to treatment.

#### **Driving and using machines**

You should take special care when driving and using machines as you may feel tired or dizzy while taking Retsevmo.

## 3. How to take Retseymo

Always take this medicine exactly as your doctor or pharmacist has told you, at the dose prescribed for you. Check with your doctor or pharmacist if you are not sure.

#### How much to take

Your doctor will prescribe the right dose for you. The maximum recommended dose is as follows:

- Less than 50 kg body weight: 120 mg twice daily.
- 50 kg body weight or greater: 160 mg twice daily.

Retsevmo is taken twice a day at about the same time every day, preferably in the morning and evening.

If you get certain side effects while you are taking Retsevmo your doctor may lower your dose or stop treatment temporarily or permanently.

You can take the capsules either with or without food. Swallow the capsule whole with a glass of water. Do not chew, crush or split the capsule before swallowing.

Retsevmo is available in blister packs and in bottles. The bottle is protected by a plastic screw cap:

To open the bottle, push down the plastic screw cap while turning it anticlockwise as shown in the picture.



To close the bottle, turn the cap clockwise tightly.



# If you take more Retsevmo than you should

If you take too many capsules, or if someone else takes your medicine, contact a doctor or hospital for advice. Medical treatment may be necessary.

## If you forget to take Retsevmo

If you vomit after taking the dose or forget a dose, take your next dose at your usual time. Do not take a double dose to make up for the forgotten or vomited dose.

# If you stop taking Retsevmo

Do not stop taking Retsevmo unless your doctor tells you to.

If you have any further questions on the use of this medicine, ask your doctor or pharmacist.

## 4. Possible side effects

Like all medicines, this medicine can cause side-effects, although not everybody gets them.

Contact your doctor immediately for any of the following:

- Lung or breathing problems other than lung cancer with symptoms such as breathlessness, cough and raised temperature (which may affect more than 1 in 10 people)
- Liver problems (which may affect more than 1 in 10 people and can be associated with abnormalities in liver blood tests, such as increased liver enzymes) including: yellow discoloration of the skin and eyes (jaundice), darkening of the urine, loss of appetite, nausea or vomiting, or pain on the upper right side of your stomach area
- Allergic reaction typically shown by fever and muscle and joint pain followed by rash (which may affect up to 1 in 10 people)
- High blood pressure (which may affect more than 1 in 10 people)
- Bleeding with symptoms such as coughing up blood

Tell your doctor, pharmacist or nurse if you notice any of the following side effects:

# Very common (may affect more than 1 in 10 people)

- Low blood levels of calcium
- Reduced number of white blood cells (e.g., lymphocytes, neutrophils, etc.)
- Low blood levels of albumin
- Fluid retention that may cause swelling in your hands or ankles (oedema)
- Diarrhoea
- Increased blood levels of creatinine in tests, which may indicate that kidneys are not working properly (renal disorders)
- Fatigue or tiredness
- Dry mouth
- Low blood levels of sodium
- Reduced number of blood platelets, which may cause bleeding and/bruising
- Rash
- Pain in the belly
- Constipation
- Low levels of haemoglobin, which may cause anaemia
- Low blood levels of magnesium
- Nausea (feeling sick)
- Headache
- Vomiting
- Bleeding symptoms
- Impotence
- Decreased appetite
- Abnormal ECG
- Low blood levels of potassium
- Dizziness
- Infection of the urinary tract
- Fever or high temperature
- Inflammation of the mucous membrane of the mouth
- Reduced thyroid activity

# Common (may affect more than 1 in 100 people)

- Lymph fluid may build up in the lining of your lungs or your stomach cavity, which may cause breathing problems or enlargement of the stomach
- Irregular hip joint growth or damage causing pain or limp in patients < 18 years of age

# **Reporting of side effects**

If you get any side effects, talk to your doctor or pharmacist. This includes any possible side effects not listed in this leaflet. You can also report side effects directly via the national reporting system listed in <u>Appendix V</u>. By reporting side effects, you can help provide more information on the safety of this medicine.

#### 5. How to store Retseymo

Keep this medicine out of the sight and reach of children.

Do not use this medicine after the expiry date which is stated on the bottle label or blister card and carton after "EXP". The expiry date refers to the last day of that month.

This medicine does not require any special storage conditions.

Do not use this medicine if you notice that the inner seal is broken or shows signs of tampering.

Do not throw away any medicines via wastewater or household waste. Ask your pharmacist how to throw away medicines you no longer use. These measures will help protect the environment.

## 6. Contents of the pack and other information

#### What Retsevmo contains

The active substance is selpercatinib. Each hard capsule contains 40 or 80 mg selpercatinib.

The other ingredients are:

- Capsule content: colloidal anhydrous silica, microcrystalline cellulose
- Capsule shell 40 mg: gelatin, titanium dioxide (E171), and iron oxide (E172).
- Capsule shell 80 mg: gelatin, titanium dioxide (E171), and brilliant blue FCF (E133).
- Black ink: Shellac, Ethanol (96 per cent), Isopropyl alcohol, Butanol, Propylene glycol, Water, purified, Ammonia solution (concentrated), Potassium hydroxide, Iron oxide black

# What Retsevmo looks like and contents of the pack

Retsevmo 40 mg is supplied as grey opaque hard gelatin capsule, with black "Lilly", "3977" and "40 mg" script.

Retsevmo 80 mg is supplied as blue opaque hard gelatin capsule, with black "Lilly", "2980" and "80 mg" script.

Retsevmo is available in a white opaque bottle with a plastic screw cap, containing 60 hard capsules of 40 mg and either 60 or 120 hard capsules of 80 mg. Each carton contains one bottle.

Retsevmo is available in blister packs of 14, 42, 56 or 168 hard capsules of 40 mg and 14, 28, 56 or 112 hard capsules of 80 mg.

Not all the pack sizes may be marketed.

# **Marketing Authorisation Holder**

Eli Lilly Nederland B.V., Papendorpseweg 83, 3528BJ Utrecht, The Netherlands.

## Manufacturer

Lilly S.A., Avda. de la Industria 30, 28108 Alcobendas, Madrid, Spain For any information about this medicine, please contact the local representative of the Marketing Authorisation Holder:

Belgique/België/Belgien

Eli Lilly Benelux S.A./N.V. Tél/Tel: + 32-(0)2 548 84 84

България

ТП "Ели Лили Недерланд" Б.В. - България тел. + 359 2 491 41 40

Česká republika

ELI LILLY ČR, s.r.o. Tel: + 420 234 664 111

**Danmark** 

Eli Lilly Danmark A/S Tlf.: +45 45 26 60 00

**Deutschland** 

Lilly Deutschland GmbH Tel. + 49-(0) 6172 273 2222

**Eesti** 

Eli Lilly Nederland B.V. Tel: +372 6 817 280

Ελλάδα

ΦΑΡΜΑΣΕΡΒ-ΛΙΛΛΥ Α.Ε.Β.Ε. Τηλ: +30 210 629 4600

España

Lilly S.A.

Tel: +34-91 663 50 00

France

Lilly France

Tél: +33-(0) 1 55 49 34 34

Hrvatska

Eli Lilly Hrvatska d.o.o. Tel: +385 1 2350 999

**Ireland** 

Eli Lilly and Company (Ireland) Limited Tel: +353-(0) 1 661 4377

Ísland

Icepharma hf.

Sími + 354 540 8000

Italia

Eli Lilly Italia S.p.A. Tel: + 39- 055 42571

Κύπρος

Phadisco Ltd

Τηλ: +357 22 715000

Lietuva

Eli Lilly Lietuva Tel. +370 (5) 2649600

Luxembourg/Luxemburg

Eli Lilly Benelux S.A./N.V. Tél/Tel: + 32-(0)2 548 84 84

Magyarország

Lilly Hungária Kft. Tel: + 36 1 328 5100

Malta

Charles de Giorgio Ltd. Tel: + 356 25600 500

Nederland

Eli Lilly Nederland B.V. Tel: + 31-(0) 30 60 25 800

Norge

Eli Lilly Norge A.S. Tlf: + 47 22 88 18 00

Österreich

Eli Lilly Ges.m.b.H. Tel: +43-(0) 1 711 780

Polska

Eli Lilly Polska Sp. z o.o. Tel: +48 22 440 33 00

**Portugal** 

Lilly Portugal Produtos Farmacêuticos, Lda Tel: +351-21-4126600

România

Eli Lilly România S.R.L. Tel: + 40 21 4023000

Slovenija

Eli Lilly farmacevtska družba, d.o.o. Tel: +386 (0)1 580 00 10

Slovenská republika

Eli Lilly Slovakia s.r.o. Tel: + 421 220 663 111

Suomi/Finland

Oy Eli Lilly Finland Ab Puh/Tel: + 358-(0) 9 85 45 250

**Sverige** 

Eli Lilly Sweden AB Tel: + 46-(0) 8 7378800

# Latvija

Eli Lilly (Suisse) S.A Pārstāvniecība Latvijā Tel: +371 67364000

# This leaflet was last revised in.

This medicine has been given 'conditional approval'. This means that there is more evidence to come about this medicine.

The European Medicines Agency will review new information on this medicine at least every year and this leaflet will be updated as necessary.

# Other sources of information

Detailed information on this medicine is available on the European Medicines Agency web site: <a href="https://www.ema.europa.eu">https://www.ema.europa.eu</a>.

## Package leaflet: Information for the patient

Retsevmo 40 mg film-coated tablets Retsevmo 80 mg film-coated tablets Retsevmo 120 mg film-coated tablets Retsevmo 160 mg film-coated tablets selpercatinib

This medicine is subject to additional monitoring. This will allow quick identification of new safety information. You can help by reporting any side effects you may get. See the end of section 4 for how to report side effects.

# Read all of this leaflet carefully before you start taking this medicine because it contains important information for you.

- Keep this leaflet. You may need to read it again.
- If you have any further questions, ask your doctor, pharmacist or nurse.
- This medicine has been prescribed for you only. Do not pass it on to others. It may harm them, even if their signs of illness are the same as yours.
- If you get any side effects, talk to your doctor, pharmacist or nurse. This includes any possible side effects not listed in this leaflet. See section 4.
- This leaflet has been written as though the person taking the medicine is reading it. If you are giving this medicine to your child, please replace "you" with "your child" throughout.

#### What is in this leaflet

- 1. What Retseymo is and what it is used for
- 2. What you need to know before you take Retsevmo
- 3. How to take Retsevmo
- 4. Possible side effects
- 5. How to store Retsevmo
- 6. Contents of the pack and other information

#### 1. What Retseymo is and what it is used for

Retsevmo is an anticancer medicine containing the active substance selpercatinib.

It is used to treat the following cancers which are caused by certain abnormal changes in the RET gene and which have spread and/or cannot be removed by surgery:

- A type of lung cancer called non-small cell lung cancer, in adults who have not previously been treated with a *RET* inhibitor medicine.
- Thyroid cancer (any type) in adults and adolescents 12 years and older if radioactive iodine treatment, when appropriate, has failed to control your cancer.
- A rare type of thyroid cancer called medullary thyroid cancer in adults and adolescents 12 years and older.
- Solid tumours (cancer) in other parts of the body in adults after prior therapies have failed to control the cancer.

Your doctor will perform a test to check if your cancer has a change in the RET gene to make sure that Retsevmo is right for you.

#### How Retseymo works

In patients whose cancer has an altered RET gene, the change in the gene causes the body to make an abnormal RET protein, which can lead to uncontrolled cell growth and cancer. Retsevmo blocks the action of the abnormal RET protein and so may slow or stop the growth of the cancer. It may also help to shrink the cancer.

If you have any questions about how Retsevmo works or why this medicine has been prescribed for you, ask your doctor.

## 2. What you need to know before you take Retseymo

#### Do not take Retsevmo

- if you are allergic to selpercatinib or any of the other ingredients of this medicine (listed in section 6).

## Warnings and precautions

Talk to your doctor before taking Retsevmo:

- If you have lung or breathing problems other than lung cancer.
- If you have high blood pressure.
- If you have been told that you have an abnormality of your heart tracing after an electrocardiogram (ECG) known as prolonged QT interval.
- If you have problems with your thyroid or levels of thyroid hormone.
- Retsevmo may affect fertility in females and males, which may affect your ability to have children. Talk to your doctor if this is a concern for you.
- If you have a recent history of significant bleeding.

Retsevmo may cause hypersensitivity reactions such as fever, rash and pain. If you experience any of these reactions, talk to your doctor. After checking your symptoms, your doctor may ask you to take corticosteroids until your symptoms are better.

A fast breakdown of cancer cells (tumour lysis syndrome, TLS) can occur when you are taking Retsevmo. This can cause irregular heartbeat, kidney failure or abnormal blood test results. Talk to your doctor if you have a history of kidney problems or low blood pressure, because this may increase the risks associated with TLS.

Retsevmo may cause irregular hip joint growth or damage in paediatric patients (<18 years of age). If you experience pain in the hip or knee or have an unexplained limp, talk to your doctor.

See section 4, "Possible side effects", and talk to your doctor if you have any symptoms.

#### What your doctor will check before and during your treatment

- Retsevmo may cause severe, life-threatening, or fatal inflammation of the lungs. Your doctor will monitor you before and during treatment with Retsevmo for symptoms. Tell your doctor right away if you notice any symptoms of lung problems including breathlessness, cough and raised temperature.
- Retsevmo may affect your blood pressure. You will have your blood pressure measured before and during treatment with Retsevmo.
- Retsevmo may affect the way your liver works. Tell your doctor right away if you develop symptoms of liver problems including: jaundice (yellow discoloration of the skin and eyes), loss of appetite, nausea or vomiting, or pain on the upper right side of your stomach area.
- Retsevmo may result in abnormal ECGs. You will have an ECG taken before and during your treatment with Retsevmo. Tell your doctor if you experience fainting as it may be a symptom of abnormal ECG.
- Retsevmo may affect how your thyroid works. Your doctor will monitor your thyroid function before and during treatment with Retsevmo.
- You will have regular blood tests before and during treatment with Retsevmo, to check your liver function and electrolytes (such as sodium, potassium, magnesium and calcium) in your blood.
- If you are under 18 years of age, your doctor may monitor your growth during treatment. If you have hip, knee, or other leg pain let your doctor know.

#### Children and adolescents

Retsevmo is not intended for use in patients less than 18 years of age in lung cancer.

The thyroid cancer (including medullary thyroid cancer) indications do not cover children younger than 12 years of age.

#### Other medicines and Retsevmo

Tell your doctor or pharmacist if you are taking, have recently taken or might take any other medicines.

In particular, tell your doctor or pharmacist before taking Retsevmo if you are taking the following:

- medicines that may increase the concentration of Retsevmo in the blood:
  - o Clarithromycin (used to treat bacterial infections)
  - Itraconazole, ketoconazole, posaconazole, voriconazole (used to treat fungal infections)
  - o Atazanavir, ritonavir, cobicistat (used to treat HIV infections/AIDS)
- medicines that may reduce the effectiveness of Retsevmo:
  - o Carbamazepine (used to treat epilepsy, nerve pain, bipolar disorder)
  - o Rifampicin (used to treat tuberculosis (TB) and some other infections)
  - o St. John's wort (a herbal product used to treat mild depression and anxiety)
  - Omeprazole, lansoprazole, or other proton pump inhibitors used to treat heartburn, ulcers, and acid reflux. If you are taking any of these medicines, then take Retsevmo with a full meal
  - Ranitidine, famotidine or other H2 blockers used to treat ulcers and acid reflux. If you
    are taking any of these medicines, then you need to take them 2 hours after taking
    Retsevmo
  - medicines whose concentration in the blood might be increased by Retsevmo:
    - o Repaglinide (used to treat type 2 diabetes and control blood sugar)
    - o Dasabuvir (used to treat hepatitis C)
    - o Selexipag (used to treat pulmonary arterial hypertension)
    - o Digoxin (used to treat heart disorders)
    - o Lovastatin and simvastatin (used to treat high cholesterol)
    - O Dabigatran (used to prevent and treat blood clots)
  - medicines that may be less effective when taken with Retsevmo:
    - Levothyroxine (used to treat hypothyroidism)

# Pregnancy, breast-feeding and fertility

# **Pregnancy**

If you are pregnant, think you may be pregnant or are planning to have a baby, ask your doctor before taking this medicine.

You should not use Retsevmo during pregnancy, since the effect of Retsevmo on the unborn is not known.

# **Breast-feeding**

Do not breast-feed during treatment with Retsevmo as Retsevmo could harm a breast-feed baby. It is not known if Retsevmo passes into breast milk. You should not breast-feed for at least one week after your last dose of Retsevmo.

#### Contraception

It is recommended that women avoid becoming pregnant and that men do not father children during treatment with Retsevmo, because this medicine could harm the baby. If there is any possibility that the person taking this medicine may become pregnant or father a child, they must use adequate contraception during treatment and for at least one week after the last dose of Retsevmo.

#### **Fertility**

Retsevmo can affect your ability to have children. Talk to your doctor to seek advice about fertility preservation prior to treatment.

# Driving and using machines

You should take special care when driving and using machines as you may feel tired or dizzy while taking Retsevmo.

#### Retsevmo contains sodium

This medicine contains less than 1 mmol sodium (23 mg) per tablet, that is to say essentially 'sodium-free'.

#### 3. How to take Retseymo

Always take this medicine exactly as your doctor or pharmacist has told you, at the dose prescribed for you. Check with your doctor or pharmacist if you are not sure.

#### How much to take

Your doctor will prescribe the right dose for you. The maximum recommended dose is as follows:

- Less than 50 kg body weight: 120 mg twice daily.
- 50 kg body weight or greater: 160 mg twice daily.

Retsevmo is taken twice a day at about the same time every day, preferably in the morning and evening.

If you get certain side effects while you are taking Retsevmo your doctor may lower your dose or stop treatment temporarily or permanently.

You can take the tablets either with or without food. Swallow the tablet whole with a glass of water. Do not chew, crush or split the tablet before swallowing to ensure you receive the correct dose.

In case you have difficulty swallowing larger tablets whole, talk to your doctor about taking multiple smaller tablets instead to achieve your prescribed dose.

## If you take more Retsevmo than you should

If you take too many tablets, or if someone else takes your medicine, contact a doctor or hospital for advice. Medical treatment may be necessary.

#### If you forget to take Retsevmo

If you vomit after taking the dose or forget a dose, take your next dose at your usual time. Do not take a double dose to make up for the forgotten or vomited dose.

# If you stop taking Retsevmo

Do not stop taking Retsevmo unless your doctor tells you to.

If you have any further questions on the use of this medicine, ask your doctor or pharmacist.

# 4. Possible side effects

Like all medicines, this medicine can cause side-effects, although not everybody gets them.

Contact your doctor immediately for any of the following:

- Lung or breathing problems other than lung cancer with symptoms such as breathlessness, cough and raised temperature (which may affect more than 1 in 10 people)

- Liver problems (which may affect more than 1 in 10 people and can be associated with abnormalities in liver blood tests, such as increased liver enzymes) including: yellow discoloration of the skin and eyes (jaundice), darkening of the urine, loss of appetite, nausea or vomiting, or pain on the upper right side of your stomach area
- Allergic reaction typically shown by fever and muscle and joint pain followed by rash (which may affect up to 1 in 10 people)
- High blood pressure (which may affect more than 1 in 10 people)
- Bleeding with symptoms such as coughing up blood

Tell your doctor, pharmacist or nurse if you notice any of the following side effects:

# Very common (may affect more than 1 in 10 people)

- Low blood levels of calcium
- Reduced number of white blood cells (e.g., lymphocytes, neutrophils, etc.)
- Low blood levels of albumin
- Fluid retention that may cause swelling in your hands or ankles (oedema)
- Diarrhoea
- Increased blood levels of creatinine in tests, which may indicate that kidneys are not working properly (renal disorders)
- Fatigue or tiredness
- Dry mouth
- Low blood levels of sodium
- Reduced number of blood platelets, which may cause bleeding and/bruising
- Rash
- Pain in the belly
- Constipation
- Low levels of haemoglobin, which may cause anaemia
- Low blood levels of magnesium
- Nausea (feeling sick)
- Headache
- Vomiting
- Bleeding symptoms
- Impotence
- Decreased appetite
- Abnormal ECG
- Low blood levels of potassium
- Dizziness
- Infection of the urinary tract
- Fever or high temperature
- Inflammation of the mucous membrane of the mouth
- Reduced thyroid activity

## Common (may affect more than 1 in 100 people)

- Lymph fluid may build up in the lining of your lungs or your stomach cavity, which may cause breathing problems or enlargement of the stomach
- Irregular hip joint growth or damage causing pain or limp in patients < 18 years of age

## Reporting of side effects

If you get any side effects, talk to your doctor or pharmacist. This includes any possible side effects not listed in this leaflet. You can also report side effects directly via the national reporting system listed in Appendix V. By reporting side effects, you can help provide more information on the safety of this medicine.

## 5. How to store Retseymo

Keep this medicine out of the sight and reach of children.

Do not use this medicine after the expiry date which is stated on the blister and carton after "EXP". The expiry date refers to the last day of that month.

This medicine does not require any special storage conditions.

Do not use this medicine if you notice that the inner seal is broken or shows signs of tampering.

Do not throw away any medicines via wastewater or household waste. Ask your pharmacist how to throw away medicines you no longer use. These measures will help protect the environment.

## 6. Contents of the pack and other information

#### What Retseymo contains

The active substance is selpercatinib. Each film-coated tablet contains 40, 80, 120 or 160 mg selpercatinib.

The other ingredients are:

- Tablet content: microcrystalline cellulose, mannitol, croscarmellose sodium, hydroxypropylcellulose, sodium stearyl fumarate
- Film-coating: polyvinyl alcohol, titanium dioxide (E171), macrogol, talc, red iron oxide (E172) [80 mg, 120 mg and 160 mg tablets only], and black iron oxide (E172) [40 mg, 80 mg and 120 mg tablets only].

## What Retsevmo looks like and contents of the pack

Retsevmo 40 mg is supplied as a light grey, round film-coated tablet debossed on one side with "5340" and debossed with "Ret 40" on the other.

Retsevmo 80 mg is supplied as a dark red-purple, round film-coated tablet debossed on one side with "6082" and debossed with "Ret 80" on the other.

Retsevmo 120 mg is supplied as a light purple, round film-coated tablet debossed on one side with "6120" and debossed with "Ret 120" on the other.

Retsevmo 160 mg is supplied as a light pink, round film-coated tablet debossed on one side with "5562" and debossed with "Ret 160" on the other.

Retsevmo is available in blister packs of 30, 56 or 60 film-coated tablets of 40 mg, 80 mg, 120 mg and 160 mg.

Not all the pack sizes may be marketed.

# **Marketing Authorisation Holder**

Eli Lilly Nederland B.V., Papendorpseweg 83, 3528BJ Utrecht, The Netherlands.

#### Manufacturer

Lilly S.A., Avda. de la Industria 30, 28108 Alcobendas, Madrid, Spain

For any information about this medicine, please contact the local representative of the Marketing Authorisation Holder:

Belgique/België/Belgien

Eli Lilly Benelux S.A./N.V. Tél/Tel: + 32-(0)2 548 84 84

България

ТП "Ели Лили Недерланд" Б.В. - България тел. + 359 2 491 41 40

Česká republika

ELI LILLY ČR, s.r.o. Tel: + 420 234 664 111

**Danmark** 

Eli Lilly Danmark A/S Tlf.: +45 45 26 60 00

**Deutschland** 

Lilly Deutschland GmbH Tel. + 49-(0) 6172 273 2222

**Eesti** 

Eli Lilly Nederland B.V. Tel: +372 6 817 280

Ελλάδα

ΦΑΡΜΑΣΕΡΒ-ΛΙΛΛΥ Α.Ε.Β.Ε. Τηλ: +30 210 629 4600

España

Lilly S.A.

Tel: +34-91 663 50 00

France

Lilly France

Tél: +33-(0) 1 55 49 34 34

Hrvatska

Eli Lilly Hrvatska d.o.o. Tel: +385 1 2350 999

**Ireland** 

Eli Lilly and Company (Ireland) Limited Tel: +353-(0) 1 661 4377

Ísland

Icepharma hf.

Sími + 354 540 8000

Italia

Eli Lilly Italia S.p.A. Tel: + 39- 055 42571

Κύπρος

Phadisco Ltd

Τηλ: +357 22 715000

Lietuva

Eli Lilly Lietuva Tel. +370 (5) 2649600

Luxembourg/Luxemburg

Eli Lilly Benelux S.A./N.V. Tél/Tel: + 32-(0)2 548 84 84

Magyarország

Lilly Hungária Kft. Tel: + 36 1 328 5100

Malta

Charles de Giorgio Ltd. Tel: + 356 25600 500

Nederland

Eli Lilly Nederland B.V. Tel: + 31-(0) 30 60 25 800

Norge

Eli Lilly Norge A.S. Tlf: + 47 22 88 18 00

Österreich

Eli Lilly Ges.m.b.H. Tel: +43-(0) 1 711 780

Polska

Eli Lilly Polska Sp. z o.o. Tel: +48 22 440 33 00

**Portugal** 

Lilly Portugal Produtos Farmacêuticos, Lda

Tel: + 351-21-4126600

România

Eli Lilly România S.R.L. Tel: + 40 21 4023000

Slovenija

Eli Lilly farmacevtska družba, d.o.o. Tel: +386 (0)1 580 00 10

101. 1500 (0)1 500 00 10

**Slovenská republika** Eli Lilly Slovakia s.r.o.

Tel: + 421 220 663 111

Suomi/Finland

Oy Eli Lilly Finland Ab Puh/Tel: + 358-(0) 9 85 45 250

**Sverige** 

Eli Lilly Sweden AB Tel: + 46-(0) 8 7378800

# Latvija

Eli Lilly (Suisse) S.A Pārstāvniecība Latvijā Tel: +371 67364000

# This leaflet was last revised in

This medicine has been given 'conditional approval'. This means that there is more evidence to come about this medicine.

The European Medicines Agency will review new information on this medicine at least every year and this leaflet will be updated as necessary.

# Other sources of information

Detailed information on this medicine is available on the European Medicines Agency web site: <a href="https://www.ema.europa.eu">https://www.ema.europa.eu</a>.