

- 1 13 March 2015
- 2 3 EMA/710019/2014
- Veterinary Medicines Division

#### Principles on assignment of defined daily dose for animals 4

#### (DDDA) and defined course dose for animals (DCDA) 5

Draft 6

7

Draft agreed by European Surveillance of Veterinary Antimicrobial Consumption (ESVAC) drafting group	9 March 2015
Start of public consultation	16 March 2015
End of consultation (deadline for comments)	13 May 2015

8

Comments should be provided using this template. The completed comments form should be sent to ESVAC@ema.europa.eu

9

10



An agency of the European Union

## 11 Table of contents

12	1. Summary	4
13	2. Summary – recommendations principles	6
14	3. Acknowledgements	7
15	4. Terms and abbreviations	8
16	5. Introduction	9
17	6. Aim of assignment of DDDA and DCDA in the context of AMR	11
18 19	7. Antimicrobial agents and animal species for which DDDAs and DCDA will be assigned	
20	8. Definitions and units	13
21	8.1. Definitions DDDA and DCDA	
22	8.2. Definitions of administration routes/forms for list of DDDAs and DCDAs	13
23	8.3. DDDA and DCDA units	13
24	9. General principles	14
25	9.1. Assignment of DDDAs	14
26	9.1.1. Single substance products – oral products and injectables	
27	9.1.2. Combinations - oral and injectable products	
28 29	9.1.4. Intrauterine devices	
30	9.2. Assignment of DCDA	
31	9.2.1. Single substance products - oral products and injectables	15
32	9.2.2. Combinations – oral products and injectables	
33 34	9.2.3. Intramammary products	
-		
35	Appendix 1	17
36	1. Assignment of preliminary DDDAs and DCDAs	
37	1.1. Collection and analysis of data on dosing	17
38	1.2. Quality check, validation and management of the data	17
39	1.3. Numbers of observations - species, administration routes/forms and antimicrobial	
40	agents for assignment of preliminary DDDAs and DCDAs	
41	1.4. Calculation of preliminary DDDA and DCDA	
42	2. Definition of DDDA and DCDA	20
43	3. Administration routes/forms and combination VMPs	
44	3.1. Administration routes/forms	
45	3.1.1. Oral forms.	
46 47	3.1.2. Injectables 3.1.3. Intramammary products and intrauterine devices	
47	3.2. Combination VMPs – oral and injectable products	
49	4. Impact analyses and other assessments	
50	4.1. DDDAs - single substance products	
51	4.1.1. Oral forms	28

52 53	4.1.2. Injectables 4.2. DDDAs - combination products	
54 55 56 57	<ul> <li>4.2.1. Oral forms</li></ul>	40 41
58 59 60	<ul><li>4.3.1. Oral forms</li><li>4.3.2. Injectables</li><li>4.4. DCDA – combination products</li></ul>	. 47
61 62 63	<ul><li>4.4.1. Oral forms</li><li>4.4.2. Injectables</li><li>4.4.3. Synergistic combinations</li></ul>	51
64	5. Discussion on preliminary DDDAs - ESVAC	52
65	6. Reporting consumption of antimicrobials in animals	
66	6.1. Aim of reporting	
67 68	6.1.1. Measuring changes within and across countries	
69	Appendix 2	58
70	1. General instructions for the filling of the template	58
71	2. Detailed instructions	59
72	2.1. Main indication unclear	. 59
73	2.2. Therapeutic or preventive use	. 59
74	2.3. Daily dose	
75	2.4. Treatment duration	
76	2.5. Other issues	
77	Appendix 3	62
78	1. References	62
79	Appendix 4	63
79 80	Appendix 4      1. Water and feed intake	
		63

## 1. Summary

- 85 These draft principles describe the approach suggested for the assignment of defined daily dose for
- 86 animals (DDDA) and defined course dose for animals (DCDA) for antimicrobial veterinary medicinal
- 87 products (VMP) and the principles themselves. The principles aim to guide EMA on the assignment of
- 88 DDDAs and DCDAs. A summary of the suggested principles is included in Chapter 2.
- These principles may be subjected to exceptions that will be clearly identified when publishing theDDDA and DCDA values.
- 91 The definitions and units suggested to be applied are described in Chapter 8 and the general principles
- 92 in Chapter 9. These principles are based on the aim of assignment of DDDAs and DCDAs (Chapter 6).
- 93 Impact analyses as well as other assessments and considerations are outlined in Appendix 1, including
- 94 some examples for reporting of data by use of DDDA and DCDA.
- 95 The development of the draft principles has been assisted by an ad hoc working group on technical
- 96 units of measurement that also participated in the development of the "ESVAC reflection paper on
- 97 collecting data on consumption of antimicrobial agents per animal species, on technical units of
- 98 measurement and indicators for reporting consumption of antimicrobial agents in animals"
- 99 (EMA/ESVAC, 2013b).
- 100 The suggested principles for assigning DDDAs for veterinary medicinal products have, to the extent
- 101 possible, been harmonised with principles for human medicinal products in order to facilitate
- 102 comparability of antimicrobial consumption in animals with consumption in humans.
- 103 Although the principles are developed based on data for antimicrobial agents, they are in general
- 104 considered to be applicable in the future for other veterinary therapeutic agents. For some therapeutic
- agents such as antiparasitics with an intermittent dosing schedule, the approach and recommendations
- 106 would have to be further explored.
- 107 Antimicrobial growth promoters (AGPs) are not authorised in the European Union and European
- 108 Economic Area (EU/EEA) countries and thus the principles do not address AGPs; the DDDAs and
- 109 DCDAs should not be used to analyse and report consumption of AGPs since dosing of these is
- 110 generally much lower than the therapeutic dosing.
- 111 Data on dosing (daily dose and number of days of treatment) obtained from Summaries of Product
- 112 Characteristics (SPCs) for antimicrobial veterinary medicinal products were provided for broilers, cattle
- and pigs by nine EU-countries: Czech Republic, Denmark, Finland, France, Germany, the Netherlands,
- 114 Spain, Sweden and United Kingdom using a predesigned template. These nine countries covered
- approximately 65% of the food-producing animals in the EU in 2012. The data cover the following
- administration routes/forms: bolus, tablets, oral paste, oral powder, oral solution and premix (long-
- 117 acting) injectables, intramammary products and intrauterine devices.
- 118 The data obtained on dosing were validated in terms of quality and harmonization across the nine
- 119 countries and preliminary DDDAs and DCDAs were assigned following exclusion of outliers. The final
- data sets on oral and injectables consisted of 2,199 unique records containing information on daily
- dose and number of treatment days for single substance VMPs indicated for either broiler, cattle or pig;
- 122 for VMPs containing active substances in combination (with the majority containing 2 ingredients) the
- 123 data sets consisted of 688 unique records for each substance in a combination VMP.

- 124 Preliminary DDDAs and DCDAs and the sales data for 26 EU/EEA countries and specific Member States
- 125 (MSs) in 2012 were used for various impact analyses and other assessments, and the outputs of these
- 126 as well as general considerations served as the basis for the development of the draft principles.
- 127 DDDAs and DCDAs will be assigned per kg animal for oral and injectable products providing a basis for 128 calculation and reporting DDDAs and DCDAs by weight group.
- 129 It is suggested to assign separate DDDAs for injectables, intramammary products, intra-uterine 130 devices and oral products for each substance and species.
- 131 The impact analyses (see Appendix 1) have shown that similar approaches and principles can be
- 132 applied to derive DDDA and DCDA for antimicrobials used in veterinary medicine as are applied to
- 133 derive DDD in human medicine. However, there are differences in the type of products sold, such as
- 134 much greater sales of combination antimicrobial products in veterinary medicine, and the way in which
- 135 products are used, such as a much greater range of oral dosage forms in veterinary medicines. These
- 136 differences mean that different assumptions are sometimes necessary when deciding how particular
- 137 DDDAs and DCDAs are assigned.
- 138 Overall, there is a much larger number of 'use cases' for antimicrobials in veterinary medicine than
- human medicine due to both the need to treat different species and to the need for a wider range of
- 140 dose forms to be able to treat animals of different species and animals of the same species kept under
- 141 different husbandry conditions.
- 142 In defining DDDA and DCDA a degree of pragmatism is therefore required to reach the right balance
- between having a highly complex but accurate system in which a DDDA/DCDA is defined for every
- possible 'use case' and having a more simple system in which similar 'use cases' are combined
- 145 requiring fewer DDDAs/DCDAs to be defined.
- Based on analyses of actual data on consumption, these principles have been able to show those
  situations where 'use cases' can, and cannot, be combined without having a major impact on the
  outcome in terms of estimated DDDA or DCDA. Taking into account that DDDA and DCDA are technical
- 149 units of measurement and not measurements of actual consumption, the principles and methods put
- 150 forward in this document are considered to represent the optimum balance between accuracy and
- 151 practicability.
- Note that in this document DDDA and DCDA refers to the value assigned per kg animal unlessotherwise indicated.
- 154 It should be noted that DDDA and DCDA are technical units of measurement solely intended
- 155 for the purpose of drug consumption studies. They should not necessarily be assumed to
- 156 reflect the daily doses recommended or prescribed. The assigned DDDA and DCDA values
- 157 will nearly always be a compromise. Established DDDAs or DCDAs are not applicable for
- 158 commercial use such as pricing and analyses of drug costs.
- 159
- . . . .
- 160
- 161

## 162 **2. Summary – recommendations principles**

163 Table 1 summarize the general principles recommended for the assignment of DDDAs and DCDA. The

164 general principles (chapter 9) and Appendix 1 suggest exceptions from these rules for example for

165 synergistic combinations and assignment of separate DCDAs for premix for pigs. Exception to the

166 principles will be explained in the lists of DDDAs and DCDAs.

167 **Table 1.** Summary of the calculation of DDDAs and DCDAs and the suggested general principles for

- assignment of DDDAs and DCDAs for each combination of substance, species and form. Single equals
- 169 to VMPs with one active substance; Combinations equals to VMPs with two (or more) active substances

Unit of measurement	Calculation	Oral single	Oral combinations	Injectables single	Injectables combinations
• DDDA	<ul> <li>Calculated as average of all observations on daily dose by species, substance and form.</li> </ul>	<ul> <li>Assign the same DDDA for all oral forms.</li> </ul>	<ul> <li>Assign the same DDDA as for oral single forms.</li> </ul>	<ul> <li>Assign the same DDDA for injectables and long- acting injectables.</li> <li>Prodrugs will be assigned separate DDDA.</li> </ul>	<ul> <li>Assign the same DDDA as for single injectables, long-acting injectables and prodrugs.</li> </ul>
• DCDA	<ul> <li>Calculated as average of all observations         <ul> <li>daily dose multiplied by number treatment days – by species, substance and form.</li> </ul> </li> </ul>	<ul> <li>Assign the same DCDA for all oral forms.</li> </ul>	• Assign the same DCDA as for oral single forms.	<ul> <li>Assign the same DCDA for injectables and long-acting injectables.</li> <li>Prodrugs will be assigned separate DCDA.</li> </ul>	<ul> <li>Assign the same DCDA as for single injectables, long-acting injectables and prodrugs.</li> </ul>

## 171 **3. Acknowledgements**

172 The members of the ESVAC ad hoc working group on technical units Inge van Geijlswijk, Christina

173 Greko, Erik Jacobsen, Irene Litleskare, Gérard Moulin (chair) and Cedric Müntener are thankfully

acknowledged for assisting the development of this project as well providing scientific advice andvaluable comments during the development of these principles.

176 Furthermore, Anne Chevance, Inge van Geijlswijk, Christina Greko, Rüdiger Hauck, Erik Jacobsen,

177 Laura Mie Jensen, Katariina Kivilahti-Mäntylä, Cristina Muñoz Madero, Gérard Moulin, Inke Reimer

178 Lucie Pokludová, Hannah Reeves and Jürgen Wallmann are gratefully acknowledged for providing data

- 179 on dosing of antimicrobial veterinary medicinal products.
- 180 The European Medicines Agency staff members Kari Grave, Marian Bos, Jordi Torren-Edo, Arno Muller

and David Mackay are gratefully acknowledged for the production of these draft principles and Kristine
 Ignate and Zoltan Kunsagi for assisting the editing of the report.

183
184
185
186
187
188
189
190
191 Correspondence: ESVAC@ema.europa.eu
192

## 193 **4. Terms and abbreviations**

- Average = weighted arithmetic mean
- ATC = Anatomical Therapeutic Chemical classification system
- ATCvet = Anatomical Therapeutic Chemical classification system for veterinary medicinal products
- Broilers = slaughter chicken
- 198 CIA = critically important antimicrobials
- Combination VMP = veterinary medicinal product that contains more than one antimicrobial active substance
- DCDA = defined course dose animal
- DDD = defined daily dose (human)
- DDDA = defined daily dose animal
- Dosing = daily dose and number of treatment days
- DC = dry cow (period) = period between the end of lactation and calving
- Duration of effect = time period during which a VMP is active in the treated animal; longer than 24 hours for long-acting products
- Injectables long-acting (LA) = duration of effect of one dose > 24 hours
- EC = European Commission
- ESAC-Net = European Surveillance of Antimicrobial Consumption Network
- ESVAC = European Surveillance of Veterinary Antimicrobial Consumption
- ESVAC national sales register = register of antimicrobial VMPs: name, form, pack size, active ingredient(s) and strength(s)
- EU/EEA = European Union and European Economic Area
- MS = Member State
- Observation = one record containing information on daily dose and number of treatment days for one substance in a VMP for one species
- PDD = prescribed daily doses
- Prodrug = inactive or less than fully active chemical form converted to its active chemical form
   through a normal metabolic process, such as hydrolysis of an ester, after administration
- Single substance VMP = veterinary medicinal product that contains only one antimicrobial active substance
- SD = standard deviation
- Treatment duration = number of treatment days
- UD = unit dose
- VMP = veterinary medicinal product
- WHO = World Health Organization
- WHO CC = WHO Collaborating Centre for Drug Statistic Methodology

## 229 **5. Introduction**

230 The European Surveillance of Veterinary Antimicrobial Consumption (ESVAC) project was launched in

231 September 2009, following a request form the European Commission (EC) to develop an approach for

the harmonised collection and reporting of data on the use of antimicrobial agents in animals in the
 MSs [SANCO/E2/KDS/rz D(2008) 520915]. Through the terms of reference from the EC, the Agency

234 was requested, among other activities:

- To develop a harmonised approach for the collection and reporting of data based on national sales figures, combined with estimations of usage in at least major groups of species (poultry, pigs, veal calves, other ruminants, pets and fish);
- To collect the data from Member States and manage the database;
- To draft and publish a summary annual report with the data from Member States.
- 240 With regard to the data collection:
- Comparability with the sale/use of antimicrobials in humans should be ensured.
- As a first step existing data from nine European countries (2005-2009) were collected and published in

a harmonised manner (EMA/ESVAC, 2011). Furthermore, ESVAC has implemented a system for the

collection of harmonised and validated data on national sales figures of veterinary antimicrobial agents

245 detailed at package level. Such data have been published annually for the years 2010-2012.

246 (EMA/ESVAC, 2011; EMA/ESVAC, 2012; EMA/ESVAC, 2013a; EMA/ESVAC, 2014). These data provide 247 information on overall sales, sales by antimicrobial class/subclass and sales by pharmaceutical form.

248 In order to develop a harmonised approach for collecting data by species, an "ESVAC reflection paper

on collecting data on consumption of antimicrobial agents per animal species, on technical units of

250 measurement and indicators for reporting consumption of antimicrobial agents in animals" was

developed and published on 10 October 2013 (EMA/ESVAC, 2013b). It suggests collecting data on

consumption for cattle, pigs and poultry and as a first step a pilot collecting data on consumption in

- 253 pigs in volunteering EU/EEA countries is planned to be rolled out mid-2015.
- Following the suggestion of the reflection paper, ESVAC will as a first step collect data on consumption for the following species: broiler, cattle and pigs and consequently assignment of DDDAs and DCDAs for these species-production categories is prioritized.
- The reflection paper further suggests applying DDDA and DCDA for the analysis of consumption data by species in order to take into account differences in dosing (daily dosing and length of treatment) for the various antimicrobials when reporting data. Furthermore, it is proposed to apply information on dosing (daily dose and number of days of treatment) obtained from SPCs as the basis for establishing the same DDDA and DCDA for similar products – i.e. active substance and pharmaceutical form by species – as these are available for all MSs and the information is generally available on the websites
- 263 of the national medicines agencies, thus ensuring transparency.
- This document suggests principles for the assignment of DDDA and DCDA for veterinary antimicrobial agents. The impact analyses, other assessments and considerations supporting the suggested
- 266 principles are described in Appendix 1.
- These principles are in general thought to be applicable if in the future DDDAs and DCDAs will be assigned for other veterinary therapeutic agents; however, for some therapeutic agents such as for

- 269 antiparasitic medicines with an intermittent dosing schedule, this has to be further explored and the 270 principles revised if required.
- The list of DDDAs and DCDAs will be used to analyse and report data on consumption by species collated by ESVAC.
- 273 Reporting consumption of antimicrobials in animals using DDDA or DCDA represents a substantial
- 274 improvement over reporting consumption by weight (mass) of active substance. DDDA and DCDA take
- into account that the number of animals that can be treated with a fixed weight of an antimicrobial
- varies greatly depending on the dose (in terms of mass) that is required for each treatment.

# Aim of assignment of DDDA and DCDA in the context of AMR

In human medicine the defined daily dose (DDD) was established in the mid-1970s for the purpose of
drug consumption studies, mainly in order to follow therapeutic trends. This aim is reflected in the
Guidelines for ATC classification and DDD assignment published by the World Health Organization
Collaborating Centre for Drug Statistics Methodology (WHO CC) (WHO, 2015b). The WHO CC was
established in Oslo in 1982 and is responsible for maintaining the guidelines as well as maintaining the

- list of DDDs.
- The aim of surveillance of antimicrobial consumption in animals is multiple as described in the
   Appendix of the request from the EC to the Agency to take the lead in collecting data on the use of
   antimicrobials in animals:
- 289 1. To aid interpretation of patterns and trends regarding antibacterial resistance;
- 290 2. As a basis for risk profiling and risk assessment regarding antibacterial drug resistance;
- 291 3. As a basis for setting risk management priorities;
- 4. As a basis for evaluation of the effectiveness of control measures being implemented;
- To identify emerging use of antibacterial drugs, e.g. of specific drug classes such as critically
   important antibiotics;
- 295
   6. To aid comparison of usage of antibacterial drugs between and within countries and between
   296 time periods etc.;
- 297 7. To assess the spread and effect of antibacterial drug pollution of the environment;
- 298 8. As a basis for focused and targeted research and development.

The WHO guidelines (WHO, 2015b) emphasize that the DDD is nearly always a compromise based on review of the available information on dosing; furthermore, it underlines that the DDD is a technical unit of measurement solely intended for drug consumption studies and therefore cannot be assumed to represent the real daily doses applied. This is also applicable for veterinary medicine.

- Through the terms of reference from the EC, the Agency was requested, among other, to ensure comparability with human medicine.
- 305 In order to facilitate comparison of the consumption of antimicrobials by humans and animals, the
- 306 principles for assignment of DDDAs (and DCDAs) are harmonized with the principles for assignment of
- 307 DDDs in human medicine to the greatest extent possible. It should be noted that in human medicine
- 308 only DDDs have been assigned and not defined course doses.

# Antimicrobial agents and animal species for which DDDAs and DCDAs will be assigned

- 312 DDDA and DCDA will be assigned for antimicrobial agents belonging to the ATCvet groups shown in
- 313 Table 2 for oral, injectable, intramammary injectors and intrauterine devices.
- 314 DDDAs and DCDAs will not be assigned for topical pharmaceutical forms (dermatological products,
- those for eye and ear and cutaneous spray) as it is complex to establish the dose. This is in line with
- the approach applied for human medicine (WHO, 2015b). It should be noted that ESVAC data from five
- 317 EU/EEA countries show that sales of topical forms for animals accounted for between 0.002%-0.49%
- of total sales in 2012 (EMA/ESVAC, 2014).
- 319 DDDAs and DCDAs are intended to be assigned for broilers, cattle and pigs.
- 320 **Table 2**. Veterinary antimicrobial agents for which DDDA and DCDA will be assigned according to
- 321 ATCvet codes) (WHO, 2015a)

Groups of antimicrobial agents	ATCvet codes
Antimicrobial agents for intestinal use	QA07AA; QA07AB
Antimicrobial agents for intrauterine use	QG01AA; QG01AE; QG01BA; QG01BE
	QG51AA; QG51AG
Antimicrobial agents for systemic use	QJ01
Antimicrobial agents for intramammary use	QJ51
Antimicrobial agents used as antiparasitic agents	QP51AG

322

## 324 8. Definitions and units

## 325 8.1. Definitions DDDA and DCDA

- 326 The basic definitions of the units are:
- The DDDA is the assumed average dose per kg animal per species per day;
- The DCDA is the assumed average dose per kg animal per species per treatment course.

## 8.2. Definitions of administration routes/forms for list of DDDAs and DCDAs

- Parenteral (P) = injectables and long-acting injectables;
- Oral (O) = bolus, tablet, oral powder, oral paste, oral solution and premix;
- Intramammary dry cow (IM-DC);
- Intramammary lactating cow (IM-LC);
- 335 Intrauterine devices (IUD).

## 336 8.3. DDDA and DCDA units

- The units used for DDDAs and DCDAs will be
- Oral and injectable products = mg/kg animal;
- Intramammary products lactating cow = Units (UD)/teat (dairy cow);
- Intramammary products dry cow = Units (UD)/udder (dairy cow);
- Intrauterine devices = Units (UD)/animal.
- 342

## 343 9. General principles

The DDDAs and DCDAs will usually be assigned according to the declared strength (content) given in the label/name or SPC of the product.

346 Various salts of a substance will usually be assigned the same DDDA and DCDA. Exceptions will be 347 explained in the list of DDDAs and DCDAs.

348 DDDAs will usually be assigned by species and <u>kg animal</u>. Exceptions are intramammary products and 349 intrauterine devices.

350 The assignment of DDDAs and DCDAs will usually be based on the average (arithmetic mean) of all

351 observations of veterinary medicinal products for each species, substance and administration

- 352 route/form in question given by the SPCs.
- 353

354

Average =  $(a_1+a_2 + a_3... + a_n)/n$ 

For each observation of long-acting injectables the dose per day for the substance and species will be calculated by dividing the (single) dose by the number of days of duration of the therapeutic effect of the substance. The same approach will be applied for substances for oral use that are long-acting due to their long biological half-life.

Review of a DDDA or DCDA should be considered if the dosing changes substantially from the one

360 identified, in e.g. the Summary of Product Characteristics (SPC) of a substance, pharmaceutical form

and/or species. As changes of DDDAs or DCDAs can have major implications for long-term studies on

362 consumption of veterinary medicinal products these should be kept to a minimum.

The principles will be used to assign new DDDAs or DCDAs and when existing DDDAs or DCDAs need to be revised.

## 365 9.1. Assignment of DDDAs

## **9.1.1. Single substance products – oral products and injectables**

367 Oral and injectable products will be assigned separate DDDAs.

## 368 Oral products

369 For each combination of species and substance for oral VMPs containing a single substance, the DDDAs

- 370 will usually be assigned based on the average dose (arithmetic mean) of the daily doses given in the
- 371 SPCs per species and substance e.g. pigs/colistin/oral products and cattle/flumequine/oral products.
- 372 Exceptions to these rules will be given in the list of DDDAs.

## 373 Injectables

- 374 Injectables and long-acting injectables will usually be given the same DDDA for each combination of
- 375 species and substance and will be based on the average dose (arithmetic mean) of all observations of
- injectables and long-acting injectables on daily dose given for each combination of species and
- substance e.g. cattle/oxytetracycline/injectables. Exceptions will be described in the list of DDDAs.
- 378 Separate DDDAs will be assigned for injectable prodrugs and their active substance e.g. for procaine
- benzylpenicillin and benzylpenicillin.

## 380 9.1.2. Combinations - oral and injectable products

Substances in combination products (2<sup>nd</sup> and 3<sup>rd</sup> ingredient) will be assigned the same DDDA as
 assigned for the single substance product for the same administration route (oral products and
 injectables) and species. Exceptions will be described in the list of DDDAs (e.g. synergistic
 combinations).

## 385 9.1.3. Intramammary products

#### 386 9.1.3.1. Intramammary – lactating cow

The DDDA for VMPs used to treat lactating cows will be assigned as the number of intramammaryinjectors per teat per day.

#### 389 **9.1.3.2.** Intramammary – dry cow

390 For VMPs used in the dry cow period no DDDAs will be assigned (see 9.2.3.2.).

#### 391 9.1.4. Intrauterine devices

392 The DDDA will be assigned as the number of intrauterine devices per animal per day.

#### 393 9.2. Assignment of DCDA

## **9.2.1.** Single substance products - oral products and injectables

#### 395 Oral products

- 396 For each combination of species and substance for oral products containing a single substance, the
- 397 DCDAs will be assigned based on the average of course doses given by the SPCs (dose multiplied with
- number of treatment days for each observation). Exceptions to these principles will be explained in the
- 399 list of DCDAs (e.g. premixes for pigs).

#### 400 Injectables

- 401 Injectables and long-acting injectables will be assigned the same DCDAs e.g.
- 402 pigs/oxytetracycline/injectable. Exceptions to these rules will be explained in the list of DCDAs.
- 403 Injectable prodrugs will be given separate DCDAs e.g. procaine benzylpenicillin and benzylpenicillin.

## 404 **9.2.2.** Combinations – oral products and injectables

#### 405 **Oral products**

- 406 Substances in oral combination products will usually be assigned the same DCDA as the one assigned
- for the single substance product. Exceptions will be explained in the list of DCDAs (e.g. synergisticcombinations).
- 409 Injectables
- 410 Substances in injectable combination products will be assigned the same DCDAs as the substance in
- 411 single substance products. This principle will also apply for injectable prodrugs. Exceptions will be
- 412 explained in the list of DCDAs (e.g. synergistic combinations).

## 413 9.2.3. Intramammary products

#### 414 9.2.3.1. Intramammary – lactating cow

The DCDA for lactating cows will be assigned as the number of intramammary injectors (UD) per teat per treatment course.

#### 417 9.2.3.2. Intramammary – dry cow

418 DCDAs will be assigned as 1 DCDA = 4 intramammary injectors (4 UD).

## 419 9.2.4. Intrauterine devices

420 DCDA will be assigned as numbers of units (UD) per animal per treatment course.

421

## 423 Appendix 1

424 This appendix provides general considerations and impact analyses supporting the suggested principles

for assignment of DDDAs and DCDAs. First, the data that produce the basis for the impact analyses and considerations are described.

## 1. Assignment of preliminary DDDAs and DCDAs

## 428 **1.1.** Collection and analysis of data on dosing

With the aim to assist the development of the general principles for the assignment of DDDA and
DCDA as well as for their actual assignment, data sourced from SPCs on dosing (daily dose and
number of days of treatment) of antimicrobial VMPs were provided by nine volunteer EU countries in
2014: Czech Republic, Denmark, Finland, France, Germany, the Netherlands, Spain, Sweden and
United Kingdom. These countries cover approximately 65% of the food-producing animals of the EU
MSs.

435 A template was developed to collect the SPC information on dosing (SPC template). The main reasons 436 for using a template for collection of dosing information were to ensure that all data required for 437 assignment of DDDAs and DCDAs were provided for all products marketed for broilers, cattle and pigs 438 and to obtain standardized data for the purpose of further quality check and analysis of the data. The 439 ESVAC sales template<sup>1</sup> was used as a basis for the development of the SPC template. The final SPC 440 template included the following administration routes/forms: bolus/tablets, injection, injection long-441 acting, intramammary products, intrauterine devices, oral paste, oral powder, oral solution and 442 premix. 443 In human medicine a DDD is usually established according to the declared content (strength) of the

- In human medicine a DDD is usually established according to the declared content (strength) of the
  product (WHO, 2015b). Various salts of a substance are usually not given different DDDs. Exceptions
  are described in the guidelines for the different ATC groups. For example, the DDDs for anti-malarias
  are expressed as the base. This uniformity principle is applicable for veterinary medicine as well and
  therefore data on dosing were provided according to the declared strength/label of the VMP.
- 448 Prior to the call for data the SPC template was tested by four countries (France, the Netherlands,
- Sweden and Switzerland) and training on how to fill in the template was provided for the ninevolunteer MSs.
- 451 The national ESVAC sales register was used to prepare country specific SPC templates.
- 452 Based on the experience from testing of the template and the feedback from the training, instructions
- on how to fill in the template in a harmonised/standardized manner were developed assisted by the ad
- 454 hoc working group on technical units of measurement (see Appendix 2).

## 455 **1.2.** Quality check, validation and management of the data

- 456 Each national data set was initially subjected to quality check, including identification of missing
- 457 information and whether the data were harmonised and standardized across the nine MSs. The
- 458 individual data sets were further validated in terms of identification of extreme values. In case of

<sup>&</sup>lt;sup>1</sup> Available from

http://www.ema.europa.eu/ema/index.jsp?curl=pages/regulation/document\_listing/document\_listing\_000302.jsp&mid=WC 0b01ac0580153a00&jsenabled=true

Principles on assignment of defined daily dose for animals (DDDA) and defined course dose for animals (DCDA) EMA/710019/2014

- 459 missing information, extreme values or non-compliance in terms of harmonization and standardization,460 the MS in question was asked to revise the data.
- In cases where a country provided dosing information for different pack sizes of the same antimicrobial
   VMP (name, strength and form) only one pack size was included in the final data set for the country in
   question.

After aggregating the data sets from the nine MSs, the data were further validated in terms of identification of outliers for dosing or treatment duration by use of R (R open source software version 3.1.0; R foundation for Statistical Computing, Vienna, Austria). Outliers (extreme values) were defined as values greater/smaller than the average dose (or duration)  $\pm 2$  Standard Deviation (SD). For observations identified as outliers, the SPC information for the particular VMP was used to revise the data; if values were correct, the outliers were excluded from the data (93 observations were outlier for

dose; 89 observations were outlier for treatment duration; 18 observations were outlier for both).

## 471 1.3. Numbers of observations - species, administration routes/forms and 472 antimicrobial agents for assignment of preliminary DDDAs and DCDAs

Following the quality check, validation of the data and exclusion of outliers the data sets from the nine countries consisted of a total of 2,887 observations: for single substance VMPs the data sets from the

475 volunteer MSs consisted of 2,199 observations for antimicrobial, species and administration

476 route/forms for which the data were collected and for combination VMPs of 688 observations for

477 antimicrobials (almost solely 2nd ingredient), species and administration route/form (Table 3, Table 4).

478 These data were applied to assign the preliminary DDDAs and DCDAs.

479 **Table 3.** Number of observations per species per administration route/form for single substance

Injection Oral Oral Oral Bolus/ Species Injection Premix Total solution tablet long-acting paste powder 102 257 49 **Broilers** 408 Cattle 18 329 83 54 95 15 595 1 Pigs 3 419 82 3 189 292 208 1,197 Total 21 748 165 4 345 644 272 2,199

## 481

480

482 **Table 4.** Number of observations per species per administration route/form for combination products

483 in the data sets from nine MSs

products in the data sets from 9 MSs

Species	Bolus/ tablet	Injection	Oral paste	Oral powder	Oral solution	Premix	Total
Broilers				14	43	19	76
Cattle	12	125		23	17	14	191
Pigs		195	2	61	85	78	421
Total	12	320	2	98	145	111	688

## 484 **1.4.** Calculation of preliminary DDDA and DCDA

485 An example of dosing information given for two different amoxicillin oral solution VMPs is shown in

Table 5. When the dosing was given as a range for an observation – i.e. for one VMP (antimicrobial,
species and administration route) - the "fixed" daily dose and "fixed" number of treatment days was
calculated for each observation as the mean of the range.

Table 5. Example of dosing information provided by the nine MSs for two observations: amoxicillin
 VMPs (oral solution) and pigs

Range da giv	aily dose 'en	Fixed daily dose given	Daily dose	Range number of treatment days given				Fixed number of treatment days given	Number of treatment days	Course dose
Daily dose mg/kg min	Daily dose mg/kg max	Daily dose mg/kg	Daily dose mg/kg	Treatment days min	Treatment days max	Treatment days	Treatment days	Course dose mg/kg		
10	20		15*			5	5	75**		
		20	20	3	5		4*	80**		

491 \*Daily dose/number treatment days calculated by ESVAC; \*\*Course dose calculated by ESVAC

492 When daily dose was given as e.g. 200 g Premix X/1,000 kg feed or 200 g Oral solution Y/1,000 l

493 water, the daily dose per kg animal for each observation was calculated by use of a standardized feed

494 and water intake per kg body weight, respectively (Appendix 3). When the daily dosing was given in

495 IU/kg, the dose was calculated to provide the dose in mg/kg by use of the conversion factors applied

- 496 for the ESVAC sales data (EMA/ESVAC, 2014).
- The course dose for each observation was calculated by multiplying the daily dose by the number oftreatment days (Table 5).
- For long-acting injectables the daily dose for each observation was calculated as shown in the following example:

• 20 mg/kg oxytetracycline injection with a duration of effect of 2 days = daily dose 10 mg/kg.

502 In human medicine, the DDDs are calculated as average of the daily doses given for the substance and 503 administration route in question.

504 For the DDDA the average (arithmetic mean) of all observations for each unique combination of

505 species, antimicrobial substance and administration route/form included in the data sets – e.g.

506 pig/colistin/oral forms was calculated by use of the following formula:

507

508

Average =  $(a_1 + a_2 + a_3 \dots + a_n)/n$ 

509 The same approach was applied for the calculation of DCDAs (average of all observations on course510 dose).

## 512 **2. Definition of DDDA and DCDA**

513 In human medicine DDDs are assigned by the WHO International Working Group for Drug Statistics 514 Methodology and the unit is defined as follows: "The DDD is the assumed average maintenance dose 515 per day for a drug used for its main indication in adults" (WHO, 2015b). The DDDs are assigned for a 516 person of 70 kg.

517 For many antimicrobial VMPs, in particular old products, the information given in the SPC on the

- indication might be very general e.g. "to treat bacterial infections". In the instructions on how to fill
   in the SPC data (Appendix 2) it reads that if the main indication is clear, dosing should always be
- 520 entered for this. The MSs providing SPC information on dosing were not requested to indicate if it was
- 521 given for the main indication therefore the number of observations for which the dosing was given for
- 522 the main indication is not known. It can only be assumed that the dosing is given for the main
- 523 indication when available, and that the assigned preliminary DDDAs and DCDAs to a certain extent
- 524 reflect the dosing for the main indication.
- 525 The instructions for filling the SPC information in the predesigned template guided the recording of
- 526 information for various difficult cases such as when a different dose is given for preventive and 527 therapeutic use or for young versus adult animals (Appendix 2).
- 528 Since data on consumption of antimicrobials in animals will typically be collected and reported by

529 various weight group (e.g. finisher pigs) the DDDAs and DCDAs will be assigned by kg animal allowing

- 530 for further calculations of numbers of DDDA and DCDA consumed by weight group.
- 531 DDDA and DCDA will generally be assigned <u>by kg</u> animals based on the following definitions:
- The DDDA is the assumed average dose per kg animal per species per day;
- The DCDA is the assumed average dose per kg animal per species per treatment.

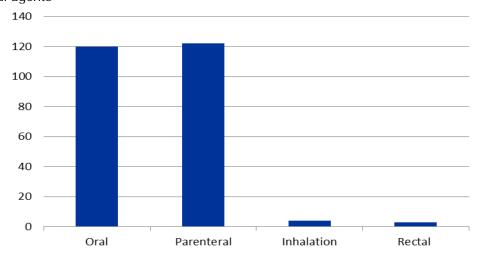
## **3. Administration routes/forms and combination VMPs**

535 In human medicine, DDDs are assigned for four administration routes/forms (Figure 1) and the

number of DDDs assigned for single substance products is 249. In addition DDDs have been assignedfor 20 combination products.

## 538 **Figure 1.** Numbers of DDDs assigned for single substance **human** medicinal products containing

539 antimicrobial agents



540

541 In order to have detailed data available for impact analyses, SPC information on dosing for

542 antimicrobial VMPs was collected for the following administration routes/forms: bolus, tablets,

543 injection, injection long-acting, intramammary products, intrauterine devices, oral paste, oral powder,

544 oral solution and premix. If DDDAs and DCDAs were to be assigned separately for each of these

545 administration routes/forms for single substance VMPs for broilers, cattle and pigs, estimations based

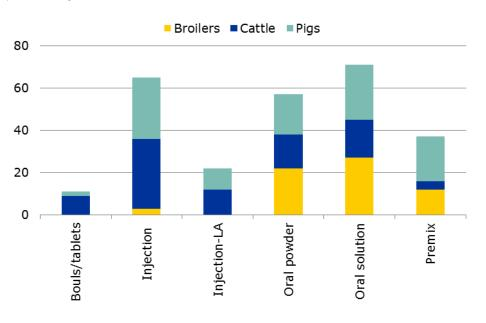
546 on the data on dosing obtained from the nine MSs show that the total number would be approximately

547 530 (Figure 2). Assignment of DDDAs and DCDAs for substances in combination VMPs would add to the

548 number by 272 (Figure 3).

549 **Figure 2.** Numbers of DDDAs to be assigned for single substance products of antimicrobial agents for

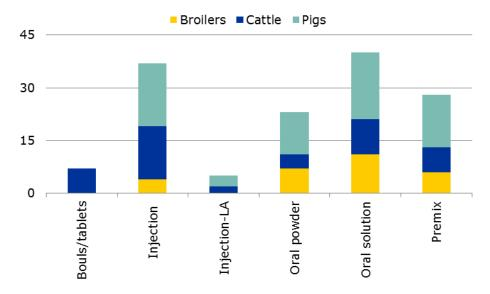
550 veterinary medicinal products (N = 265), estimated from data provided by nine EU MSs. Note that the 551 numbers are preliminary.



553 **Figure 3.** Numbers of DDDAs to be assigned for substances in combination VMPs of antimicrobial

agents for **veterinary** medicinal products (N = 136), estimated from data provided by nine EU MSs.

555 Note that the numbers are preliminary.



#### 556

557 In total, more than 800 DDDAs and DCDAs would have to be assigned if they are assigned by species 558 and separately for each oral form, injectables and long-acting injectables and for single substance

559 VMPs as well as for combination VMPs. In addition, DDDAs and DCDAs for intramammary products and 560 intrauterine devices would still add to that number.

561 In order to make the list of DDDAs and DCDAs manageable for analyses and reporting of data the

562 impact of e.g. assigning the same DDDA and DCDA for each unique combination of antimicrobial,

563 species and oral forms was assessed.

## 564 **3.1.** Administration routes/forms

## 565 **3.1.1. Oral forms**

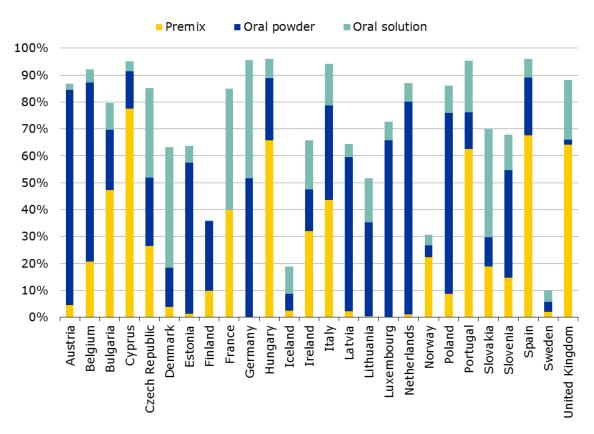
566 The proportion of sales, in mg per population correction unit (mg/PCU), accounted for by the main oral 567 forms (oral powder, oral solution and premix) varies substantially between the 26 EU/EEA countries

568 that provided data for ESVAC in 2012 (Figure 4).

569 **Figure 4**. Premixes, oral powders and oral solutions, as percentages of total sales, in mg/PCU, of

veterinary antimicrobial agents for food-producing animals (including horses), by country, for 2012

571 (EMA/ESVAC, 2014)



572

573 If the daily dose and number of treatment days varies substantially between these forms, this could 574 have an impact on the reported output in terms of numbers of DDDAs and DCDAs.

## 575 **3.1.2.** Injectables

576 In human medicine assignment of the same DDD for oral and parenteral forms of antibiotics is 577 common, since parenteral formulations are often only used initially in the treatment course. In the 578 current Guidelines for ATC classification and DDD assignment 2014 (WHO, 2015b) in human medicine, 579 it reads (page 24): "The DDD is often identical for various dosage forms of the same drug. Different 580 DDDs may be established when the bioavailability is substantially different for various routes of 581 administration (e.g. oral and parenteral administration of morphine) or if the dosage forms are used 582 for different indications. When the use of parenteral formulations represents only a minor fraction of 583 the total use for a specific indication, these products do not receive a separate DDD even if the 584 bioavailability of the oral form is substantially different."

In veterinary medicine, the proportion of antimicrobial agents sold as injectable antimicrobial VMPs in
 some countries in the EU/EEA area is high, in particular in the Nordic countries (Figure 5), and
 injections are frequently used as the only administration route for treatment of the food producing

588 animals.

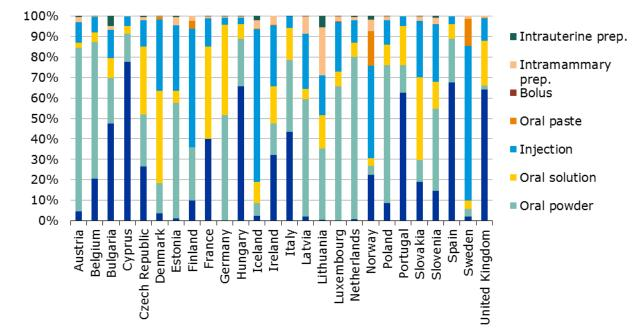


Figure 5. Distribution of sales of veterinary antimicrobial agents for food-producing animals (including
 horses), in mg/PCU, by pharmaceutical form, by country, for 2012

591

592 Of the sales of injectable antimicrobial agents for food-producing animals in 26 EU/EEA countries in

593 2012, the most sold substances (in weight of active substance) were benzylpenicillin (as prodrugs),

594 dihydrostreptomycin (almost solely in combination VMPs), amoxicillin, oxytetracycline and florfenicol.

595 Preliminary data show that the DDDAs for e.g. injectable amoxicillin and oxytetracycline are about 2

and 4 times higher than for the oral forms, respectively. **Therefore, it is suggested to assign** 

597 DDDAs and DCDAs separately for injectables and oral forms.

## 598 3.1.2.1. Long-acting injectables

599 In human medicine the only long-acting substances for injectables specified as such are some 600 sulfonamides and a macrolide (azithromycin) which indicates that the number of long-acting 601 antimicrobials in human medicine is low (WHO, 2015b).

In veterinary medicine, the consumption of long-acting injectable VMPs is much higher than in human
 medicine and some substances have a much longer biological half-life than the sulfonamides previously
 mentioned. Therefore it should be assessed whether DDDA and DCDA should be assigned separately
 for long-acting injectables.

## 606 3.1.2.2. Injectables - prodrugs

In human medicine, DDDs are always linked to the ATC code and prodrugs are usually assigned a
separate ATC code and DDD if the doses used are different and/or the non-proprietary name of the
prodrug and the active drugs are different. Depot formulations (e.g. sustained release formulations)
are usually assigned the same DDDs as the ordinary dosage forms.

611 In the EU/EEA area injectable benzylpenicillin prodrugs account for the major proportion of sales

612 expressed as benzylpenicillin and is almost solely accounted for by procaine benzylpenicillin (ESVAC,

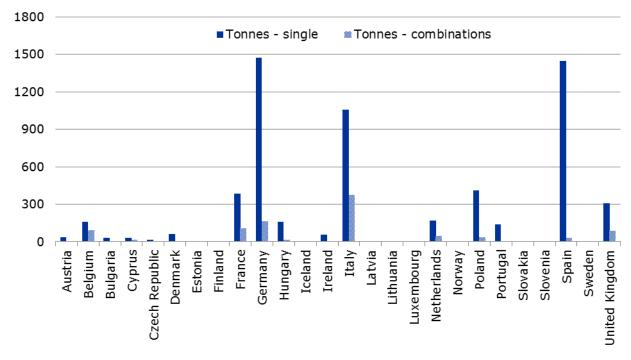
- 613 unpublished data). It is therefore suggested to assign separate DDDAs and DCDAs for
- 614 injectable prodrugs.

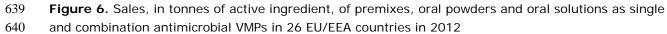
## 615 **3.1.3.** Intramammary products and intrauterine devices

- 616 Most of the intramammary VMPs sold in the EU/EEA are combination products. In the human ATC/DDD
- 617 system DDDs for e.g. vaginal creams containing more than one active ingredient are given in UDs.
- That means that for vaginal creams (applied with a dose applicator) 1 application equals 1 UD (WHO,
- 619 2015b).
- 620 A similar approach is suggested for intramammary VMPs and intrauterine devices.
- 621 The suggested units for reporting of e.g. intramammary products are:
- Intramammary products lactating cow = Units (UD)/teat (dairy cow);
- Intramammary products dry cow = Units (UD)/udder (dairy cow);
- 624 The suggested indicator to report consumption of intramammary products is:
- Number of injectors of the VMP/1,000 dairy cows/year.

## 626 **3.2.** Combination VMPs – oral and injectable products

- 627 In human medicine the DDDs assigned for combination products are based on the main principle of
- 628 counting the combination as one daily dose (main indication), regardless of the number of active
- 629 ingredients included in the combination: "If a treatment schedule for a patient includes e.g. two single
- 630 ingredient products, then the consumption will be measured by counting the DDDs of each single
- 631 ingredient product separately" (WHO, 2015b).
- 632 In the EU/EEA countries the type/number of combination antimicrobial products in human medicine is
- 633 negligible compared to veterinary medicine and consists mainly of sulfonamide-trimethoprim
- 634 combinations and antibiotics combined with an enzyme inhibitor.
- 635 The sales of antimicrobial VMP combinations applicable for group treatment (oral powder, oral solution
- and premix) were shown to represent 14.2% of the sales of these pharmaceutical forms in 26 EU/EEA
- 637 countries in 2012 (EMA/ESVAC, 2014) (Figure 6). Of these, a large proportion consists of combinations
- 638 that in principle could be regarded as treatment with two different antimicrobial VMPs.





641

In particular for the analyses of data on prevalence of antimicrobial resistance by species together with
 data on consumption in the same species, it is important to assess the consumption of each substance
 in a combination VMP.

645 An example on output, in numbers of DDDAs calculated by use of invented figures of consumption of

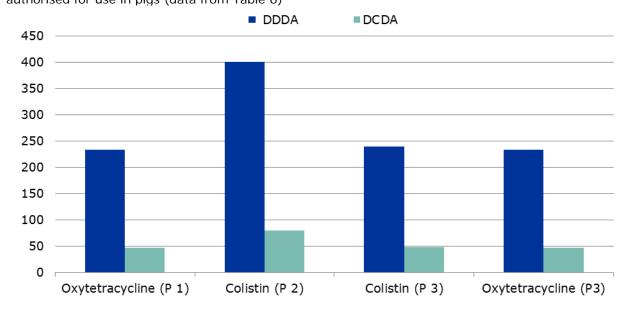
colistin and oxytetracycline in single and combination VMPs as oral powders (real products) is shown in

647 Table 6 and Figure 7.

**Table 6.** Calculated numbers of DDDAs (thousands) and DCDAs (thousands) per kg pig of three

649 different products consumed in pigs

	Substance	Pack size	Strength	No. sold	DDDA (1000)	DCDA (1000)
Prod 1	Oxytetracycline	1,000 g	70 mg/g	100	233	47
Prod 2	Colistin	1,000 g	20 mg/g	100	400	80
Prod 3	Colistin	1,000 g	12 mg/g	100	240	48
	Oxytetracycline	1,000 g	70 mg/g	100	233	47



**Figure 7.** Calculated numbers of DDDAs and DCDAs (thousands) per kg pig of three different products authorised for use in pigs (data from Table 6)

652

653 In case the 2nd ingredient for product 3 (oxytetracycline) is not included in the analyses only half of

the consumption (selection pressure) of oxytetracycline would have been identified. Note that the

same DDDA and DCDA have been used for single and combination VMP in this analysis.

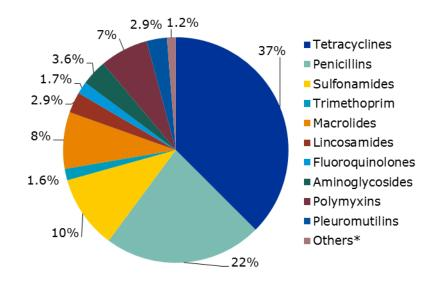
## It is suggested to assign and report DDDA and DCDA also for the 2nd (and 3rd) ingredient for combination VMPs.

## 4. Impact analyses and other assessments

In order to make the list DDDAs and DCDAs manageable for the analyses and reporting of data on
 consumption by animal species – i.e. to limit the numbers to be assigned - various impact and other
 assessments were performed. The impact analyses address the major administration forms – i.e. oral
 and injectable products, including:

- 663 1. Whether the same DDDA could be assigned for each antimicrobial and species for all oral forms664 and injectables, respectively;
- Whether the DDDAs assigned for single antimicrobial VMPs could be applied for the same
   antimicrobial, species and oral forms and injectables, respectively, in combinations products;
- 3. Whether the same DCDA could be assigned for each antimicrobial and species for all oral formsand injectables, respectively;
- 4. Whether the DCDAs assigned for single antimicrobial products could be applied for same
   antimicrobial, species and oral forms and injectables, respectively, in combinations products.
- 671 Sales data for 2012 in 26 EU/EEA countries were used as a basis for selecting the antimicrobials for the
- 672 impact analyses (Figure 8). Since the oral forms account for the major proportion of the sales (Figure
- 673 9), these forms as well as injectables were addressed for the impact analyses.

**Figure 8.** Sales of antimicrobial agents by antimicrobial class as percentage of the total sales for food-producing species (including horses), in mg/PCU, aggregated by 26 countries, for 2012

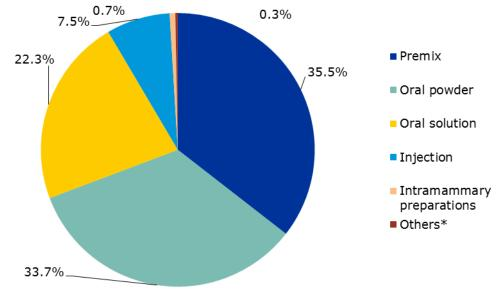


676

677

678 **Figure 9.** Distribution of sales, in mg/PCU, of the various pharmaceutical forms of veterinary

antimicrobial agents for food-producing animals (including horses) aggregated by 26 EU/EEA countriesfor 2012



681

<sup>\*</sup> Oral paste, bolus and intrauterine products.

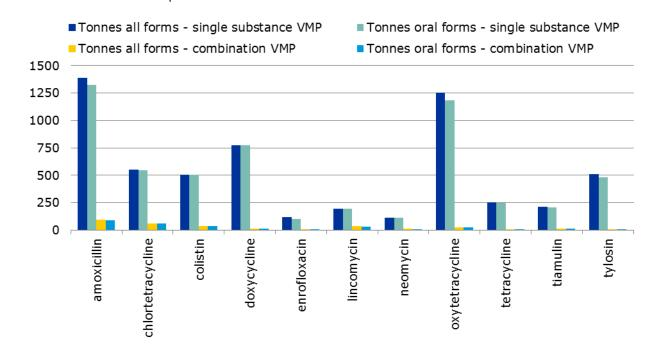
## 683 4.1. DDDAs - single substance products

## 684 **4.1.1. Oral forms**

In a study by Postma et al. (2015) on assigning DDDAs by use of SPC data from four EU MSs, oral
forms were aggregated; it was however suggested to consider assigning a separate DDDA for oral
solution and for oral powder and premix. An impact analysis was performed by ESVAC to identify the

688 influence of assigning DDDAs separately for oral solutions compared to applying the same DDDAs for689 all oral forms.

Figure 10. Total sales (tonnes) of the most-selling single antimicrobial VMPs (sales of more than 100 tonnes) for all pharmaceutical forms and for all oral forms; total sales of the same substances as
 combination VMPs of all pharmaceutical forms and for oral forms in 26 EU/EEA countries in 2012



#### 693

Amoxicillin and oxytetracycline were selected for the analyses as these substances were the overall most-selling antimicrobial agents, in tonnes, in the 26 countries providing data to ESVAC for 2012 (Figure 10). The tonnes sold of oral powder, oral solution and premix of amoxicillin and oxytetracycline in 26 EU/EEA countries in 2012 as well as in two specifically chosen MSs as provided to ESVAC 2012 were used for the impact analyses. The complete amount was considered as sold for one animal species (pigs). The aim of analysing "DDDA average oral powder and premix/DDDA oral solution" was to identify the impact of assessing consumption of oral solution separately from the other oral forms.

701

Explanation of the labels of the axis shown in Figure 11, Figure 12, Figure 13, and Figure 14

- DDDA by oral form = (tonnes oral powder sold substance X/DDDA oral powder) + (tonnes oral solution sold substance X/DDDA oral solution) + (tonnes premix sold substance X/DDDA premix)
- DDDA average oral powder and premix/DDDA oral solution = (tonnes oral powder + premix sold of substance X)/(average DDDA of oral powder + premix) + (tonnes oral solution sold of substance X/DDDA oral solution)
- DDDA average oral forms = (tonnes oral powder + oral solution + premix sold of substance X)
   /(average DDDA of all oral forms).

## 709 **4.1.1.1. Amoxicillin**

710 Preliminary DDDAs for single substance VMPs of amoxicillin for pigs for oral solution, oral powder and

711 premix shown in Table 7 were used for the various impact analyses.

- 712 **Table 7.** Preliminary DDDAs (mg/kg) for amoxicillin single substance VMPs for pigs for the major oral
- 713 forms and DDDA average of oral powder and premix)

	Oral powder	Oral solution	Premix	Average oral powder and premix	Average all oral forms
Pigs	20	16	16	18	17

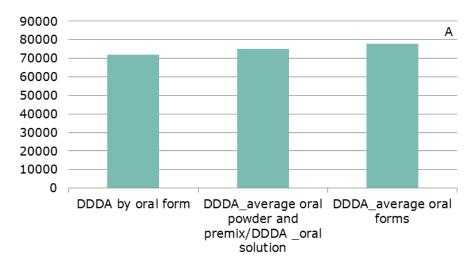
## 714 Annual outputs

- The preliminary DDDAs and sales data shown in Table 7 and Table 8, respectively, were applied for the
- 716 impact analyses on annual output.
- 717 **Table 8.** Sales (tonnes) of amoxicillin in single substance VMPs oral solution, oral powder and premix
- 718 in 2012 in 26 EU/EEA countries (A) and two different MSs (B and C). It was assumed that all sales
- 719 were used for pigs

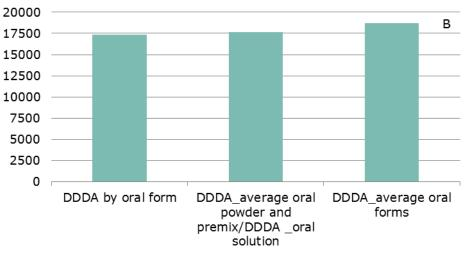
	Oral powder	Oral solution	Premix
A. Sales 26 EU/EEA countries	863	265	194
B. Sales MS 1	198	< 0.5	120
C. Sales MS 2	333	153	<0.5

- 720 Figure 11. Calculated numbers of DDDAs (millions) sold of single amoxicillin VMPs as oral powder, oral
- solution and premix in 26 EU/EEA countries (A) and two different MSs (B and C) in 2012 assuming that

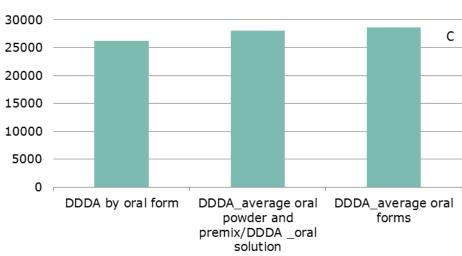
the total amounts sold were used for pigs



723







Principles on assignment of defined daily dose for animals (DDDA) and defined course dose for animals (DCDA)  ${\rm EMA}/710019/2014$ 

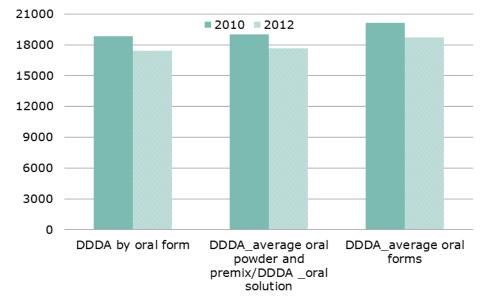
- The numbers of DDDAs amoxicillin calculated by application of DDDA for each oral form was 5%, 2%
- and 7% lower for A, B and C, respectively, compared to the output when oral solution was calculated
- separately (Figure 11).
- The numbers of DDDAs calculated by application of DDDA for each oral from was 8%, 7% and 9%
- 730 lower for A, B and C, respectively, compared to the output when average DDDAs were applied.

## 731 Changes across time

- 732 In order to assess the impact of applying DDDA as average of oral forms compared to applying DDDAs
- by the various oral forms on identifying changes in consumption across time, sales data for amoxicillin
- single substance VMPs from one MS for 2010 and 2012 were applied (Table 9).
- Table 9. Sales (tonnes) of amoxicillin in single substance VMPs oral solution, oral powder and premix
   in 2010 and 2012 in one MS

	Oral powder	Oral solution	Premix
2010	207	<0.5	135
2012	198	<0.5	120

- 737 **Figure 12.** Calculated numbers of DDDAs (millions) sold of single amoxicillin VMPs as oral powder, oral
- solution and premix. Sales data for one EU MS in 2010 and 2012 were applied for the calculation and it



739 was assumed that the total amounts sold were used for pigs

- The difference in the output was small and a 7.6% reduction in consumption from 2010 to 2012 was
- observed when DDDAs for the three oral forms were applied to analyse sales by these forms. When
- vul using average DDDAs for these forms the estimated decline was 7.3% (Figure 12).
- Preliminary DDDAs for single substance VMPs of oxytetracycline for pigs for oral solution, oral powder
- and premix shown in Table 10 were used for the impact analyses.

746 **Table 10.** Preliminary DDDAs (mg/kg) for oxytetracycline for the major oral forms for pigs

	Oral powder	Oral solution	Premix	Average oral powder and premix	Average all oral forms
Pigs	27	20	30	29	26

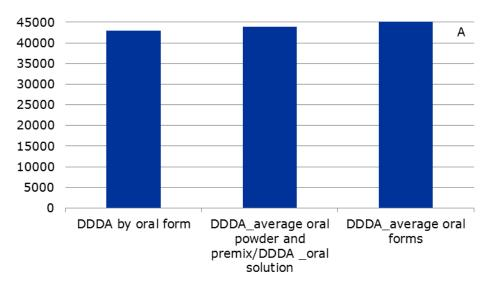
## 747 Annual output

The sales data shown in Table 11 were used for the impact analyses.

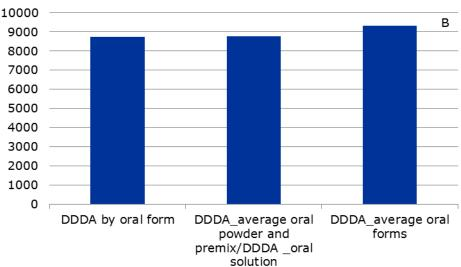
- 749 **Table 11.** Sales (tonnes) of oxytetracycline in single substance VMPs oral solution, oral powder and
- premix in 2012 in 26 EU/EEA countries (A) and two different MSs (B and C). It was assumed that all
- 751 sales were for use in pigs

	Oral powder	Oral solution	Premix
A. Sales 26 EU/EEA countries	227	161	797
B. Sales MS 1	97	19	127
C. Sales MS 2	11	0	0

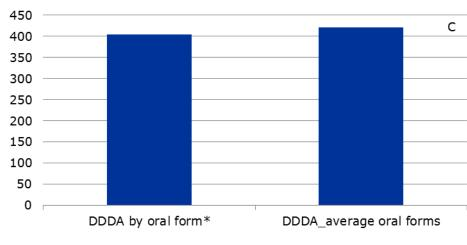
- 752 **Figure 13.** Calculated numbers of DDDAs (millions) sold of single oxytetracycline VMPs as oral
- powder, oral solution and premix in 26 EU/EEA countries (A) and two different MSs (B and C) in
   assuming that the total amounts sold were used in pigs











758 \*Represent sales of oral powder (see Table 11)

- The numbers of DDDAs oxytetracycline calculated by application of DDDA for each oral form was 2%
- and 0.4% lower for A and B, respectively, compared to the output when oral solution was calculated
- separately (Figure 13). The numbers of DDDAs calculated by using DDDA for each oral form was 6%,
- 762 7% and 4% lower for A, B and C, respectively, compared to the output when average DDDAs were
- applied.

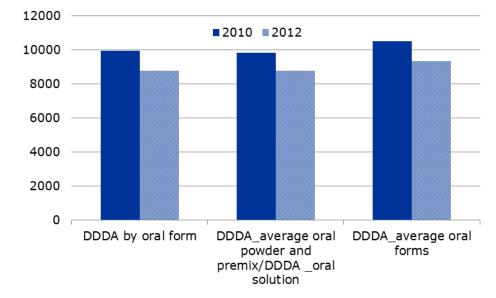
## 764 Changes across time

- In order to assess the impact of using DDDA as average for all oral forms compared to applying DDDAs
   for each form and to identify changes in consumption across time sales data for oxytetracycline single
   substance VMPs from one MS for 2010 and 2012 were used (Table 12).
- **Table 12.** Sales (tonnes) of oxytetracycline in single substance VMPs of oral solution, oral powder and
   premix in 2010 and 2012 in one MS

	Oral powder	Oral solution	Premix
2010	158	33	198
2012	97	19	127

770 Figure 14. Calculated numbers of DDDAs (millions) sold of single oxytetracycline VMPs as oral powder,

oral solution and premix. Sales data for one specific EU MS in 2010 and 2012 were used for the



calculation and it was assumed that the total amounts sold were used for pigs

773

- The difference in the output was small as a 12.1% reduction in sales from 2010 to 2012 was observed when specific DDDAs for the three oral forms were applied to analyse sales; when the average DDDAs of these forms were applied the estimated reduction was 11.3% (Figure 14). The results indicate that
- applying the DDDA as average of all oral forms for pigs for amoxicillin and oxytetracycline,
- respectively, had a relatively minor impact on the output compared to when the form-specific DDDAs
- were used. This is also the case when oral solutions are analysed separately.
- Applying the average DDDA oral forms for the estimation on changes across years had almost no
- 781 impact compared to when the "form"-specific DDDAs were used to analyse sales of oral powder, oral
- 782 solution and premix.

## 783 It is suggested to assign the single DDDA for the same substance in a combination VMP.

## 784 **4.1.2.** Injectables

785 The data sets provided by the nine MSs comprise information on dosing for injectables and for

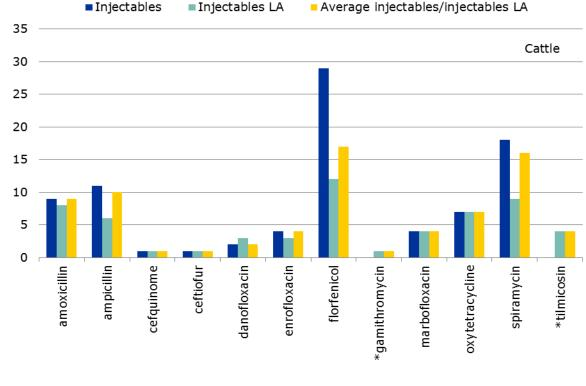
786 long-acting injectables by antimicrobial and species. For the collection of data on dosing from the nine

787 MSs (Chapter 1) injectables were defined as long-acting when the duration of activity is above

788 24 hours. An antimicrobial VMP may be long-acting either because of its long biological half-life, its

formulation or sometimes because of both – e.g. procaine-penicillin can be "short-acting" because of

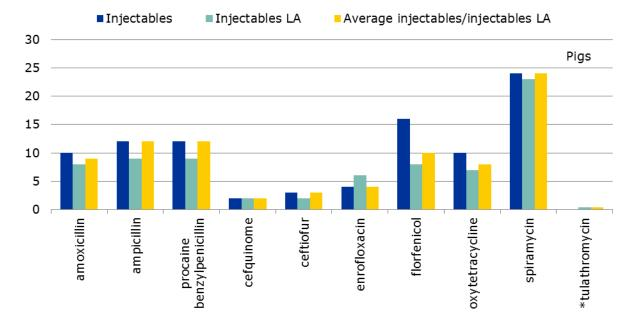
- an intermediate half-life (<24 hours) and long-acting because of the formulation. The substances
- identified with long biological half-life are gamithromycin, tilmicosin and tulathromycin (macrolides).
- The data sets provided by the nine MSs consisted of 15 substances for which the single substance
- injectable VMPs were given as long-acting; 12 for cattle and 10 for pigs (Figure 15, Figure 16).
- Figure 15. Preliminary DDDAs (mg/kg) for injectables, long-acting injectables and average DDDA ofthese for cattle



797 \* Long-acting only

798

Figure 16. Preliminary DDDAs (mg/kg) for injectables, long-acting injectables and average DDDA ofthese for pigs



801

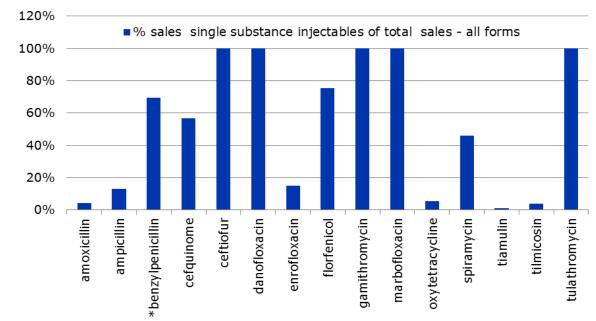
802 \* Long-acting only

The ESVAC sales data of injectables are not stratified into injectables and long-acting injectables. As it would be very time-consuming to stratify sales into injectables and long-acting injectables by use of the "raw" sales data provided at product level for the 26 EU/EEA countries, similar impact analyses as for oral forms have not been completed.

Figure 17 shows the percentage sales as injectables of total sales for those antimicrobials that arespecified as long-acting injectables in the data sets provided by the nine MSs.

Figure 17. Percentage sales (in tonnes active substance) of injectables and long-acting injectables
 single substance VMPs of total sales (all forms), for those substances that were specified as long-acting

812 in the data sets from the nine MSs



#### 813

#### 814 \*Major part sold as procaine benzylpenicillin

815 For the most-selling injectable substances – amoxicillin and oxytetracycline - minor differences are 816 observed between the preliminary DDDAs (mg/kg) for injectables and long-acting injectables. This is 817 also the case for the CIAs with highest priority for human medicine. Notable differences are seen 818 between the preliminary DDDAs for injectables and long-acting injectables for ampicillin, florfenicol and 819 spiramycin. For ampicillin the proportion sold as injectable in general is low and thus assigning the 820 same DDDA for injectables and long-acting injectables is suggested to have a minor impact on the 821 output. It should be noted that for spiramycin, only one of five observations for the DDDA was for 822 long-acting injectables.

Sales of florfenicol as injectable VMP accounts for close to 75% of all sales of this substance in the 26
 EU/EEA countries in 2012; it could therefore be considered to assign separate DDDAs for injectable and

825 long-acting injectables of florfenicol.

### 826 It is suggested to assign the same DDDA for substances in injectable and long-acting

827 injectable VMPs. Prodrugs and its active substance will be assigned separate DDDAs.
828 Exceptions will be identified in the lists of DDDA and DCDA.

# 829 **4.2.** DDDAs - combination products

830 For fixed combinations the therapeutic effect can be improved due to a synergistic effect if one

- substance is influenced and enhanced by another substance (true therapeutic advantage). Fixed
- combinations may also be used to broaden the activity spectrum by combining more than one active
- substance. In such cases the benefit is that it can simplify administration of the medicinal products in

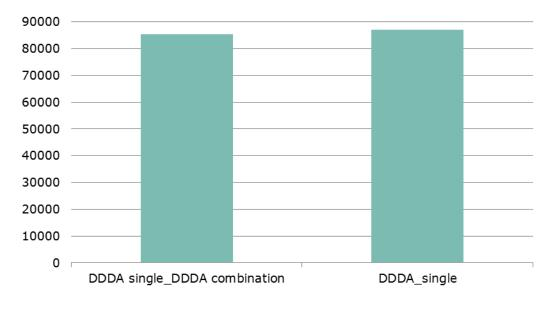
- 834 cases where two different antimicrobials are regarded as needed in order to obtain satisfactory
- therapeutic effect and may facilitate owner's compliance.

# 836 **4.2.1.** Oral forms

- The preliminary DDDAs show that these may vary between single VMPs and combination VMPs. The
- 838 impact on the total output of applying DDDA for single substance VMPs for reporting consumption for
- 839 the same substance in combination VMPs were assessed by use of the preliminary DDDAS for
- 840 amoxicillin and oxytetracycline.

### 841 **4.2.1.1.** Amoxicillin

- Preliminary DDDAs for pigs for amoxicillin for single and combination VMPs were applied for the impact analyses - i.e. 17 mg/kg and 25 mg/kg. It should be noted that for most substances the DDDA for a substance in combination VMP is typically lower than the DDDA for single substance VMP.
- 845 Sales of amoxicillin oral powder, oral solution and premix in 26 EU/EEA countries in 2012 as single
- substance VMPs were 1,385 tonnes and for combination VMPs was 96 tonnes. In the analysis it was
- assumed that all oral powder, oral solution and premix sold in the 26 EU/EEA countries were given topigs.
- 849 **Figure 18.** Estimated numbers of DDDA sold (millions) of amoxicillin oral powder, oral solution and
- 850 premix as single and combination VMP calculated by application of DDDA single and DDDA combination
- respectively, and by application of DDDA single for the sales of both single and combination substance
- 852 VMPs these forms assuming that the complete amount sold was used in pigs



#### 853

- 854 The difference between the estimated outputs for amoxicillin was 2% (higher) compared to when
- 855 applying DDDA single for sales of amoxicillin both for single and combination VMPs (Figure 18).

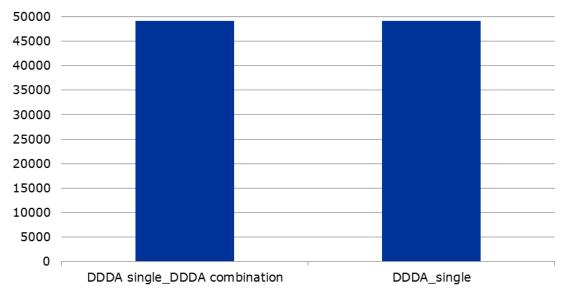
### 856 **4.2.1.2.** Oxytetracycline

Preliminary DDDAs for pigs for oxytetracycline for single and combination VMPs were applied for the impact analyses - i.e. 26 mg/kg and 24 mg/kg. Sales of oxytetracycline in 26 EU/EEA countries in 2012 of oral powder, oral solution and premix in
single substance VMPs were 1,253 tonnes and for combination VMPs it was 24 tonnes. In the analysis
it was assumed that all oral powder, oral solution and premix sold in the 26 EU/EEA countries were
given to pigs.

**Figure 19.** Estimated numbers of DDDA sold (millions) of oxytetracycline oral powder, oral solution and premix as single and combination VMP calculated by application of DDDA single and DDDA

combination, respectively, and by application of DDDA single for the sales of both single and

866 combination substance VMPs these forms assuming that all sales were used in pigs



867

The output when applying DDDA single for oxytetracycline calculating both sales as single and combination VMP was only 0.2% lower compared to analysis by use of separate DDDAs (Figure 19).

870 The results indicates that application of the same DDDA for amoxicillin and oxytetracycline for

analysing sales of these as combination VMPs and single substance VMP has almost no impact on the

872 output in calculated numbers of DDDAs. The explanation for this is that amount sold as combination

VMP is minor and the outputs were therefore not impacted by the difference between the DDDA singleand DDDA combination.

# 875 It is suggested as a general rule to assign the single substance DDDA for the same

substance and species in a combination oral VMP. Exceptions are described in chapter 4.2.3.

# 877 **4.2.2.** Injectables

878 Of the most-selling single injectable antimicrobials in the 26 EU/EEA countries in 2012 the sales of the 879 same substances in combination injectable VMPs were minor except for benzylpenicillin (ESVAC 2012, 880 unpublished data). Therefore, an impact assessment has only been completed for benzylpenicillin.

881 Benzylpenicillin is mainly sold as the prodrug procaine benzylpenicillin; 78 tonnes as single and 13

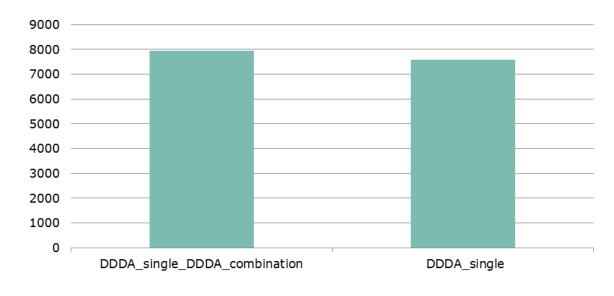
tonnes as combination injectable VMPs (ESVAC sales 2012, unpublished data). These data and the

883 preliminary DDDAs for the prodrug procaine benzylpenicillin as single and combination injectable VMPs

- 884 (12 mg/kg and 9 mg/kg, respectively) were used for the impact analysis assuming that the complete
- sales were for pigs.
- 886

**Figure 20.** Estimated numbers of DDDA sold (millions) of procaine benzylpenicillin injectable VMPs as single and combination VMP calculated either with separate DDDA for single and combination VMPS,

respectively or with DDDA single substance products for all sales assuming that the complete amountwas administered to pigs



892

891

893 If the single DDDA for procaine benzylpenicillin was used to calculate sales of both single and
894 combinations VMPs, the number of DDDAs would be 5% lower for pigs compared to when calculated by
895 specific single and combination DDDAs (Figure 20).

Since sales of substances in combination injectable VMPs of the most-selling single injectable VMPs in
the 26 EU/EEA countries in 2012 generally were very low the impact of applying single substance

898 DDDAs for injectables for the overall output is thought to be relatively low.

# 899 It is suggested to assign the single substance DDDA oral the same substance and species in 900 a combination injectable VMP. Exceptions are described in chapter 4.2.3.

# 901 4.2.3. Synergistic combinations

For combinations such as sulfonamide-trimethoprim the dose of the sulfonamide component is typically substantially lower compared to the dose for the same sulfonamide in single substance VMPs, due to the synergistic effect of this combination (White et al., 1981).

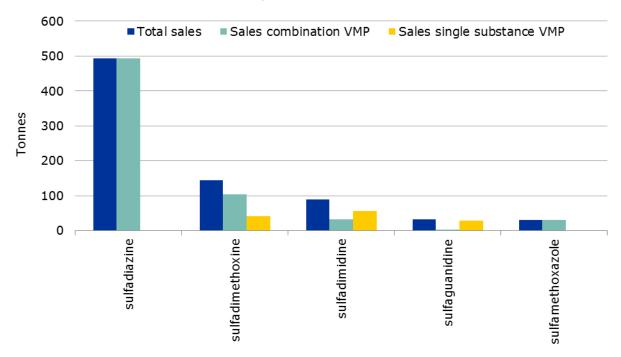
905 The major proportion of sales of sulfonamides in 26 EU/EEA countries in 2012 was for combination

906 products, of which in particular sulfadiazine but also sulfadimethoxine accounted for the major part

907 (Figure 21); these substances were almost exclusively combined with trimethoprim (ESVAC sales data

908 2012, unpublished data).

Figure 21. Sales of the most-selling sulfonamides as single substance and in combination VMPs in 26
 EU/EEA countries in 2012 (ESVAC 2012, unpublished data)



911

912 Preliminary DDDAs for sulfadiazine and sulfadimethoxine show that the DDDAs are substantially

913 lower for combination VMPs (Table 13). No sulfadiazine dosing for single substance VMPs was reported

914 by any of the nine MSs.

915 **Table 13.** Preliminary DDDAs for sulfadiazine and sulfadimethoxine. Note that there are no data for

916 oral powder single substance VMPs for these substances in the data sets for the nine countries

	Species	Inj single	Inj combi.	Oral powder – combi.	Oral solution -single	Oral solution combi.	Premix- single	Premix- combi.
Sulfadiazine	Cattle		15	21		42		25
Sulfadiazine	Pigs		15	23		25		22
Sulfadimethoxine	Cattle	30		17	43	17		26
Sulfadimethoxine	Pigs	30	19	17	47	26	50	26

917 It is suggested to assign separate DDDAs for single substance sulfonamide VMP and the

918 same sulfonamide in combination with trimethoprim. Exceptions will be identified in the

919 lists of DDDA and DCDA.

# 921 **4.3.** DCDAs – single substance products

### 922 **4.3.1. Oral forms**

The number of treatment days is typically higher for premix compared to oral powder and oral solution and in particular for pigs; this is reflected in the preliminary DCDAs as shown in Table 14, Table 15 and Table 16. The substances presented in these tables were the most selling oral single substance VMPs in 26 EU/EEA countries in 2012 (Figure 10). One approach could be to assign separate DCDAs for premix and for all other oral forms.

928 **Table 14.** Preliminary DCDAs (mg/kg) for single substance products for **broilers** for oral powder, oral

solution and premix, average DCDA all oral forms and average DCDA all oral forms when premix isexcluded

	Oral powder	Oral solution	Premix	Average all oral forms	Average orals – premix excluded
Amoxicillin	78	71	150	78	73
Chlortetracycline	223	162	188	196	206
Colistin	32	21	68	25	23
Doxycycline	62	66	52	64	64
Enrofloxacin		41		41	41
Lincomycin	45	30	378	66	42
Neomycin	145	141	30	118	143
Oxytetracycline	306	298	300	303	304
Tetracycline	238	481		400	400
Tiamulin	101	75	106	88	83

931 **Table 15.** Preliminary DCDAs (mg/kg) for single substance products for **cattle** for oral powder, oral

- 932 solution and premix, average DCDA all oral forms and average DCDA all oral forms when premix is
- 933 excluded

	Oral powder	Oral solution	Premix	Average all oral forms	Average orals – premix excluded
Amoxicillin	95			65*	65*
Chlortetracycline	110	126	194	133	113
Colistin	29	20		24	24
Doxycycline	42	43		42	42
Enrofloxacin	25	22		22	22
Neomycin	49	65	30	51	58
Oxytetracycline	112	77	145	123	104
Tetracycline	120	42	80	71	68
Tylosin	450	368		391	391

\*Lower than oral powder because includes other oral forms as well

- 935 **Table 16.** Preliminary DCDAs (mg/kg) for single substance products for **pigs** for oral powder, oral
- 936 solution and premix, average DCDA all oral forms and average DCDA all oral forms when premix is
- 937 excluded

	Oral powder	Oral solution	Premix	Average all oral forms
Amoxicillin	83	70	171	105
Chlortetracycline	200	96	230	210
Colistin	29	23	47	30
Doxycycline	47	51	83	57
Enrofloxacin		10		10
Lincomycin	52	92	134	87
Neomycin	64	83	131	92
Oxytetracycline	112	80	266	173
Tetracycline	214	207	340	221
Tiamulin	74	57	83	70
Tylosin	155	140	98	131

An impact analysis was performed in order to compare numbers of DCDAs when oral powder, oral

solution and premix are analysed separately by use of specific DCDAs, when the average DCDA for allorals were used and when premixes were analysed separately by its specific DCDA.

#### 941 Explanation of the axis shown in Figure 22 and Figure 23

- 942
   943 DCDA by oral form = (tonnes oral powder sold substance X/DCDA oral powder) + (tonnes oral solution sold substance X/DCDA oral solution) + (tonnes premix sold substance X/DCDA premix)
- 944
   944 DCDA average all oral forms = (tonnes oral powder + oral solution + premix sold of substance X)/(average DCDA of all oral forms)
- 946
   DCDA average oral forms (premix excluded)/DCDA premix = (tonnes oral powder + oral solution sold of substance X)/(average DCDA of all oral forms-premix excluded) + (tonnes premix sold of substance X/DCDA premix)

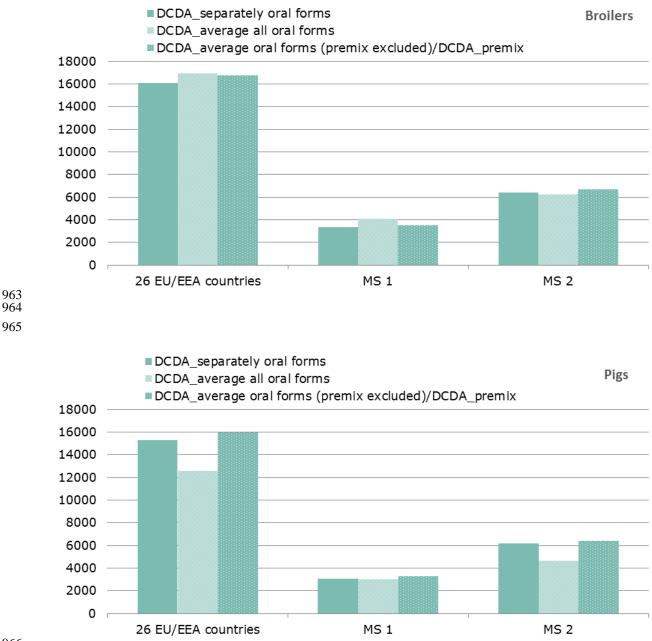
#### 949 **4.3.1.1.** Amoxicillin

- 950 Preliminary DCDAs for amoxicillin used for the impact analyses are shown in Table 14 and Table 16.
- 951 The tonnes sold of oral powder, oral solution and premix of amoxicillin and oxytetracycline in
- 952 26 EU/EEA countries in 2012 as well as in two MSs as provided to ESVAC 2012 were used for the
- 953 impact analyses (Table 17). The complete amount was considered as sold for use either for broilers
- 954 and pigs, respectively
- Table 17. Sales (tonnes) of amoxicillin in single substance VMPs oral solution, oral powder and premix
   in 2012 in 26 EU/EEA countries and two different MSs

	Oral powder	Oral solution	Premix
Sales 26 EU/EEA countries	863	265	194
Sales MS 1	198	< 0.5	120
Sales MS 2	333	153	<0.5

<sup>957</sup> 

Figure 22. Numbers of DCDAs (millions) of single amoxicillin VMPs calculated by use of 1) separate
DDDAs oral powder, oral solution and premix, 2) average DDDA orals and 3) average DCDA orals
(premix excluded) for oral powder add oral solution and DCDA premix for premix. Sales data for
26 EU/EEA countries and two specific MSs in 2012 were applied for the calculation and it was assumed
that the complete amounts sold were used in either broilers or pigs



966

967 **4.3.1.2.** Oxytetracycline

968 Preliminary DCDAs for oxytetracycline applied for the impact analyses shown in Table 14 and Table 16, 969 and the sales data for amoxicillin oral powder, oral solution and premix shown in Table 18 were used

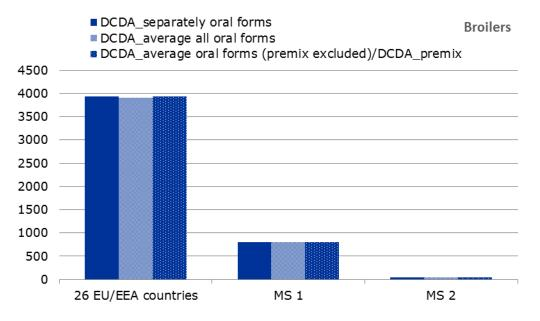
970 for the impact analyses assuming that the complete amounts were used either for broilers or pigs.

- 971 **Table 18.** Sales (tonnes) of oxytetracycline in single substance VMPs oral solution, oral powder and
- 972 premix in 2012 in 26 EU/EEA countries and two different MSs

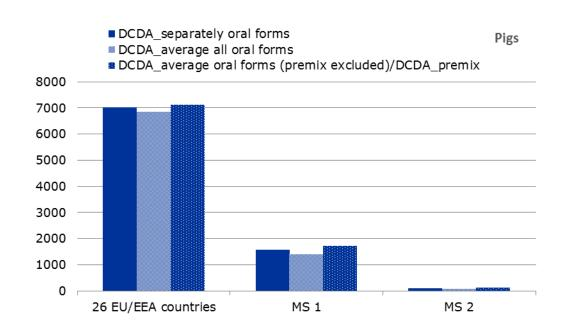
	Oral powder	Oral solution	Premix
Sales 26 EU/EEA countries	227	161	797
Sales MS 1	97	19	127
Sales MS 2	11	0	0

973

- 974 **Figure 23**. Numbers of DCDAs (millions) of single oxytetracycline VMPs calculated by use of 1)
- 975 separate DDDAs oral powder, oral solution and premix, 2) average DDDA orals and 3) average DCDA
- 976 orals (premix excluded) for oral powder and oral solution and DCDA premix for premix. Sales data for
- 977 26 EU/EEA countries and two different MSs in 2012 were applied for the calculation and it was
- assumed that the total amounts sold were used for either broilers or pigs



979



#### 982 Broilers

For broilers the change in output when using separate DCDA for premix and for all other oral VMPs for the analysis compared to when the DCDA average of all observations of oral forms was used, was

985 minor both for amoxicillin (4%–5%) and oxytetracycline (0.1%–1%) (Figure 22, Figure 23).

#### 986 **Pigs**

For pigs the change in output when using separate DCDA for premix and for all other oral VMPs for the analysis compared to when the DCDA average of all observation of oral forms was used for amoxicillin is 27% for the 26 EU/EEA countries, 38% for MS 2 and for MS 1 it is 9%. For oxytetracycline the corresponding figures were 4%, 22% and 84% (Figure 22, Figure 23).

The results of the analyses show that the impact on the output when using separate DCDA for premix
and DCDA for all other oral VMPs versus the DCDA average of all observations of oral forms is
influenced by the distribution of sales as oral powder, oral solution and premix - overall and by MS.

994 The preliminary DCDAs show that the DCDA for premix is not consistently higher than for other oral

995 forms, except for pigs. It is generally acknowledged that the main arena for implementing

996 management measures for the containment of AMR is at national/local level and thus valid measures

997 for changes across years within a country/locally are important. Recognizing DCDA is a technical unit

998 of measurement and that the same value (DCDA) will be used across years, it will allow for

identification of changes at country/local level. To assign the same DCDAs for all oral forms wouldmake the list of DCDAs easier to manage in terms of analysing and reporting of the data and also for

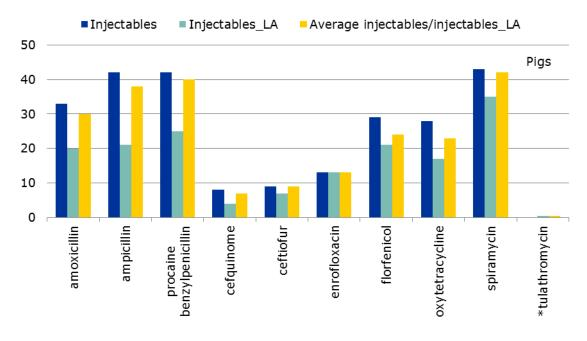
1001 maintaining the list.

# 1002 It is suggested to assign the same DCDA for all oral forms for each combination of

# 1003 antimicrobial and species. Exceptions will be identified in the lists of DDDA and DCDA

# 1004 **4.3.2.** Injectables

1005 In the data sets on dosing provided by the nine MSs a total of 12 single substance injectables were 1006 given as long-acting injectables for cattle and 10 VMPs for pigs by the MSs (Figure 24, Figure 25). Figure 24. Preliminary DCDAs (mg/kg) for injectables and long-acting injectables and the average of
 these for cattle – single substance products

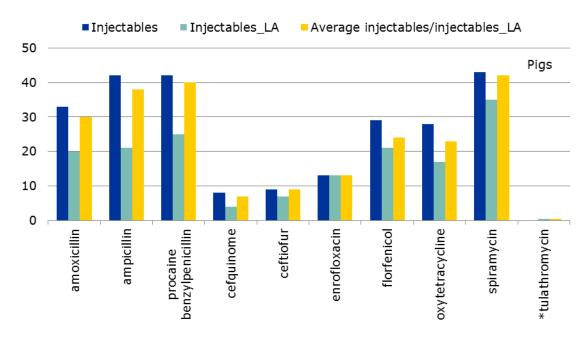


1009

1010 \* Long-acting only

Figure 25. Preliminary DCDAs (mg/kg) for injectables and long-acting injectables and the average of
 these for pigs - single substance products

1013



1014

1015 \* Long-acting only

1016 For cattle and pigs the preliminary DCDAs were higher for all injectable substances compared to the 1017 same substance in long-acting injectables except for enrofloxacin; the difference was biggest for

- 1018 ampicillin. For cattle the differences were higher than for pigs. This would have a substantial impact on
- 1019 the output. The difference between the average DCDA injectables and long-acting injectables
- 1020 compared to the DCDA ("ordinary") injectables is minor. This is due to a substantially higher number of
- observations for injectables compared to LA injectables which then affects the average. This is
   explained by the relatively low numbers of LA injectables in the data sets compared to "ordinary"
- 1023 injectables.
- 1024 It is suggested to assign the same DCDAs for single substance injectables and long-acting
- 1025 injectables for each substance and species. Since different DDDAs are assigned for prodrugs
- 1026 and its active substance this is also suggested for DCDA.

# 1027 4.4. DCDA – combination products

# 1028 **4.4.1. Oral forms**

1029 The preliminary DCDAs show that these may vary between single VMPs and combination VMPs for oral 1030 forms. The impact on the total output by applying DCDA for single substance oral VMPs for reporting 1031 consumption for the same substance in combination VMPs was assessed by use of sales data of 1032 amoxicillin and the preliminary DCDAs.

Sales of oral powder, oral solution and premix in 26 EU/EEA countries in 2012 as single substanceVMPs were 1,321 tonnes and 96 tonnes for combinations.

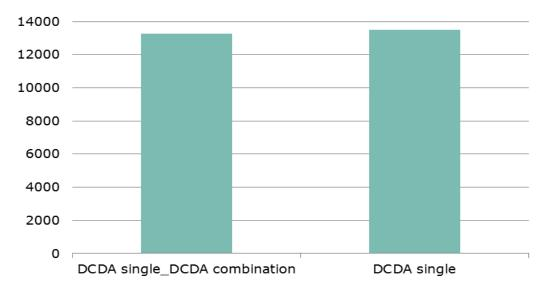
# 1035 **4.4.1.1.** Amoxicillin

1036The preliminary DCDAs for amoxicillin in single and combination VMPs for broilers were 105 mg/kg and1037142 mg/kg, respectively.

1038 **Figure 26.** Estimated numbers of DCDA sold (millions) of amoxicillin oral powder, oral solution and

1039 premix as single and combination VMP calculated by application of DCDA single and DCDA combination

- 1040 respectively, and by application of DCDA single for the sales of both single and combination substance
- 1041 VMPs these forms assuming that the complete amount sold was used in broilers



#### 1042

# 1043 The difference between the two outputs was 1.8%.

#### 1044 *4.4.1.2. Oxytetracycline*

Sales of oxytetracycline in 26 EU/EEA countries in 2012 of oral powder, oral solution and premix in
single substance VMPs were 1,185 tonnes and for combination VMPs it was 24 tonnes. In the analysis
it was assumed that all oral powder, oral solution and premix sold in the 26 EU/EEA countries were
given to pigs.

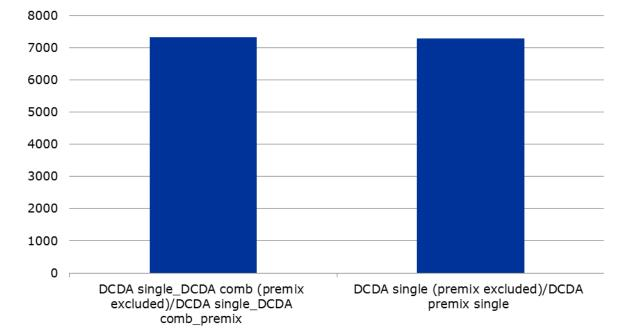
1049	•	Explanation of the axis shown in graph 27 and 28
		<b>3</b>
1050	•	DCDA single - DCDA comb (premix excluded)/DCDA single – DCDA comb premix =
1051		(tonnes oral powder + oral solution single sold substance X /DCDA oral single - premix excluded) +
1052		(tonnes oral powder + oral solution combination sold substance X /DCDA oral combination - premix
1053		excluded) + (tonnes single premix sold substance X/DCDA premix single) + (tonnes combination
1054		premix sold substance X/DCDA premix combination substance)
1055	•	DCDA single (premix excluded)/DCDA premix single = (tonnes powder + oral solution sold
1056		as single and combination VMP substance X)/DCDA oral single – premix excluded) + (tones premix
1057		sold as single and combination VMP substance X/DCDA premix single)

Preliminary DCDAs for oxytetracycline aggregated by oral forms (weighted mean) were used for theimpact analyses (Table 19).

1060 **Table 19.** Preliminary DDDAs for oxytetracycline for pigs used in the analysis (Figure 27)

	DCDA single average			DCDA combinations
	DCDA single premix	orals forms (premix excluded)	DCDA combination premix	average orals forms (premix excluded)
Pigs	266	94	150	94

**Figure 27**. Estimated numbers of DCDA sold (millions) of oxytetracycline oral powder, oral solution and premix as single or combination VMP calculated by using 1) DCDA single premix, DCDA single average oral forms excluding premix, DCDA combination premix, DCDA combination average oral forms excluding premix respectively, and by application of 2) DCDA single premix and DCDA single average oral forms excluding premix single for the total sales of these forms assuming that all sales were used for pigs



1068 The difference between the two outputs was 0.5 (Figure 27).

The results (Figure 26, Figure 27) indicate that using the single DCDA for reporting sales of VMP has almost no impact on the total output on calculated numbers of DCDAs. The explanation for this is that the amount sold as combination VMP is minor and the outputs were therefore not impacted by the difference between DCDA single and DCDA combination.

1073 It is suggested as a general rule to assign the single substance DCDA for the same
1074 substance and species in a combination oral VMP. Exceptions are described in chapter 4.2.3.

# 1075 **4.4.2.** Injectables

1067

1076 The sales as combination VMPs of the most-selling single antimicrobial injectables in the 26 EU/EEA 1077 countries were very low except for amoxicillin and benzylpenicillin (mainly sold as the prodrug procaine 1078 benzylpenicillin). For amoxicillin, when compared to total sales, the proportion of injectable amoxicillin 1079 was negligible. For combination injectables only two substances are given as long-acting in the same 1080 VMP - procaine benzylpenicillin and benzathine benzylpenicillin. The sale of this combination in the 1081 26 EU/EEA countries was negligible (ESVAC, unpublished data). The impact of using single substance 1082 DCDA for injectables and long-acting injectables, respectively, for the same substance and species for the substances in combination injectable, is therefore thought to be low. An exception is for the 1083 1084 prodrug procaine benzylpenicillin.

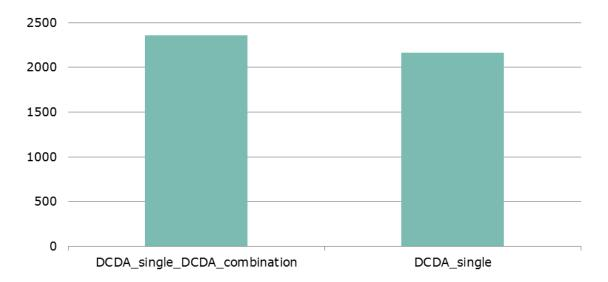
The preliminary DCDAs for the prodrug procaine benzylpenicillin as single and combination VMPs are
42 mg/kg and 26 mg/kg, respectively, for pigs. Benzylpenicillin is mainly sold as the prodrug procaine
benzylpenicillin; 78 tonnes as single and 13 tonnes as combination injectable VMPs (ESVAC sales 2012,

unpublished data). These data and the preliminary DDDAs for the prodrug procaine benzylpenicillin as
single and combination injectable VMPs were used for the impact analysis assuming that the complete
sales were for pigs.

1091 **Figure 28**. Estimated numbers of DCDA sold (millions) of procaine benzylpenicillin injectable VMPs as

1092 single and combination VMP calculated either by using specific DCDAs for single and combination

1093 products or by using DCDA for single products for all sales assuming that all procaine benzylpenicillin 1094 injectables was administered to pigs



#### 1095

1096 If the single DDDA for procaine benzylpenicillin was applied to calculate sales of both single and
1097 combinations VMPs the numbers of DDDAs would be 8% lower compared to when calculated by single
1098 and combination DDDAs (Figure 28). The impact of assigning the single substance DCDA for the same
1099 substance and species in a combination injectable VMP on the overall output will be low.

#### 1100 It is suggested as a general rule to assign the single substance DCDA for the same 1101 substance in a combination injectable VMP.

### 1102 **4.4.3.** Synergistic combinations

1103 See considerations outlined in chapter 4.2.3.

1104 It is suggested to assign separate DCDAs for single substance sulfonamide VMP and the 1105 same DCDA for sulfonamide in combination with trimethoprim.

# 1106 **5. Discussion on preliminary DDDAs - ESVAC**

1107 In a recent paper DDDAs for pigs with data from four European countries – Belgium, France, Germany

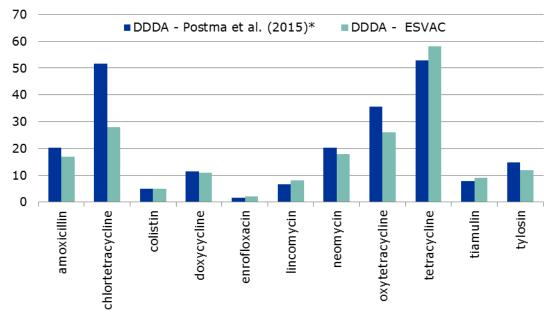
- and Sweden were published (Postma et al., 2015). A comparison between the DDDAs published in
- 1109 that paper and the preliminary ESVAC DDDAs for pigs was performed for the most-selling single
- 1110 substances in oral VMPs shown in Figure 29 and for injectables in Figure 30.
- 1111 In the study by Postma et al. (2015) the DDDAs were assigned separately for pharmaceutical forms for
- administration through water/feed and other oral forms, while for ESVAC it's suggested to assign the
- 1113 same DDDA by all oral forms for each substance and species. To facilitate the comparison, the DDDAs

1114 for administration through feed/water by Postma, Sjolund et al. 2015 and for oral ESVAC were used for 1115 the analysis.

1116 **Figure 29.** Comparison of DDDA assigned by Postma, Sjolund et al. 2015\* for pharmaceutical forms

1117 to be administered through feed or water and ESVAC preliminary DDDAs for all oral forms for pigs.

1118 DDDAs is given in mg/kg



1119

1120 The DDDAs differed for all substances except for colistin but for most of the DDDAs the differences 1121 were minor. The largest deviation between the DDDAs is seen for chlortetracycline (Figure 29). The

1122 deviations between the DDDAs might be evaluated by the differences in number of countries involved

deviations between the DDDAs might be explained by the differences in number of countries involved(and thus number of VMPs) - Postma, Sjolund et al 2015 obtained data from four countries while

1124 ESVAC obtained data from nine countries.

1125 The DDDAs tended to be lower for ESVAC and this could partly be explained by the exclusion by ESVAC

of outliers prior to assignment of the preliminary DDDAs. The ESVAC preliminary DDDAs are based on

1127 data from five more countries compared to Postma, Sjolund et al. 2015 and thus countries with higher

daily doses (ESVAC) will have less impact on the average DDDAs; this could also explain the

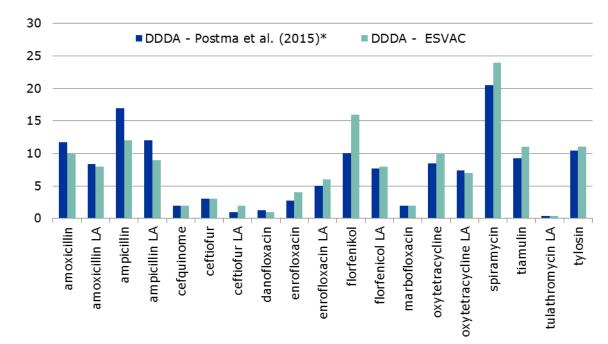
1129 variations.

1130 **Figure 30.** Comparison of DDDAs assigned by Postma, Sjolund et al. 2015 for parenteral

1131 pharmaceutical forms and ESVAC preliminary DDDAs for injectables and long-acting (LA) injectables

1132 for pigs. DDDAs are given in mg/kg. The DDDAs for long-acting injectables by Postma, Sjolund et al.

1133 2015 have been subdivided by the long-acting factor given for each substance



#### 1134

For three of the 18 DDDAs - cepquinome, ceftiofur and marbofloxacin (none long-acting) - the DDDAs are identical (Figure 30); for seven other substances the difference was  $\geq$  20%. The difference tends to

1137 be bigger for some of the none long-acting (e.g. florfenicol and spiramycin) compared to the long-

1138 acting. These differences might be explained by the differences in number of countries involved. For

ampicillin the difference is of the same magnitude for injectables and long-acting injectables.

1140 Differences between the DDDAs for the long-acting injectables could be due to different definition of

1141 the treatment duration (long-acting factor) between Postma, Sjolund et al. 2015 and ESVAC.

Note that Postma, Sjolund et al. 2015 include DDDAs for long-acting marbofloxacin and tylosin and
 ESVAC DDDAs include gamithromycin and tilmicosin as LA injectables (data not shown in Figure 30).

# 1144 6. Reporting consumption of antimicrobials in animals

The aim of this document is to provide principles for the assignment of DDDA and DCDA; but it is important to also reflect on which indicators to be used for the reporting of data. Suggestions and examples for reporting are given below. Further discussions are, however, needed on this subject prior to reporting of data collected by species.

# 1149 **6.1**. Aim of reporting

1150 The indicator used should aim to fit the purpose of the reporting. In human medicine DDD was

established for the purpose of drug consumption studies and mainly in order to follow therapeutic

1152 trends. The additional and main purpose of establishing DDDA and DCDA for veterinary antimicrobial

1153 VMPs is to address antimicrobial resistance, which has been described in Chapter 6.

- 1154 It is suggested to apply <u>indicators</u> enabling to:
- 11551. Identify changes in antimicrobial consumption/consumption patterns by species/production1156type, antimicrobial class and weight group within a country;
- 1157
   Identify differences in antimicrobial consumption/consumption patterns by species/production
   1158
   type, antimicrobial class and weight group across countries;
- 1159 3. Compare antimicrobial consumption between the human and animal sector.
- 1160 Of these, 1 and 2 are addressed below.

#### 1161 Human medicine

In human medicine the DDDs are assigned for an adult of 70 kg (WHO, 2015b). One of the main
indicators applied to report consumption of antimicrobials in the EU/EEA area is numbers of DDD/1,000
inhabitants/day per year; the consumption is usually reported on ATC level 3 (ECDC, 2015). The
indicator applied to report consumption is numbers of DDD/1000 inhabitants/year.

#### 1166 Veterinary medicine

1167 In veterinary medicine, DDDAs and DCDAs will be assigned per kg animal for oral and injectable

1168 products. Based on this, DDDAs and DCDAs can be calculated by weight group – e.g. for

1169 oxytetracycline the DDDA is 27 mg/kg giving 1,350 mg for finishers (ESVAC standardised weight for

1170 finisher: 50 kg, see Table 20). Slaughter pigs are usually slaughtered when 5-6 months old and for a

- 1171 part of those slaughtered in the beginning of a calendar year, part of their lifespan was during the
- 1172 previous calendar year. Broilers are usually slaughtered when they are less than 40 days old. In
- 1173 contrast to humans, slaughter pigs and broilers are not at risk of being treated during a whole year.
- 1174 The suggested indicators for the ESVAC data for reporting on consumption of veterinary antimicrobial
- agents are therefore numbers of DDDA or DCDA consumed/1,000 animals produced or livestock for
- each weight group/production type by country and year (EMA/ESVAC, 2013b).

#### 1177 6.1.1. Measuring changes within and across countries

- 1178 For the following analyses consumption figures of oxytetracycline for pigs have been applied. Data on 1179 tonnes used and on numbers of pigs are invented numbers.
- 1180 To identify the consumption and consumption patterns of antimicrobials for the various production
- 1181 stages of pigs it is suggested to collect data for the weight groups and to apply the standard weight for 1182 calculation of DDDAs as shown in Table 20.
- 1183 **Table 20.** Animal species and weight groups/production type for which data on consumption for pigs

1184 will be collected in ESVAC. Average weight for reporting of data (adapted from reflection paper

1185 (EMA/ESVAC, 2013b))

Weight group/ production type	Age period	Average weight at treatment
Sows/boars	Any pig meant for production of piglets	220 kg
Suckling piglets	Birth to start of weaning	4 kg
Weaners	Weaning period	12 kg
Finishers	End of weaning period to slaughter	50 kg

#### 1186 6.1.1.1. Reporting by weight group

- 1187 In order to measure changes in consumption within a specific weight group the approach shown in a
- 1188 Table 21 and Table 22 is suggested. These are examples of calculating numbers of DDDA/1000
- animals/year for oxytetracycline consumption in finishers (50 kg) that will identify changes across
- 1190 years and differences between countries, respectively. The preliminary DDDA for oxytetracycline has
- 1191 been applied for the calculation 1.3 g for 50 kg finishers.
- **Table 21.** Consumption of oxytetracycline (OTC) oral powder, oral solution and premix, in numbers of
   DDDA/1,000 finishers/year, for one country for the years 2011-2013

	Numbers finishers	OTC - tonnes used	DDDA finishers (g) – oral	DDDA/1000 finishers / year
2011	10,000,000	8.5	1.3	654
2012	10,400,000	8.0	1.3	592
2013	11,000,000	7.2	1.3	503

**Table 22.** Consumption of oxytetracycline (OTC) oral powder, oral solution and premix, in numbers of
 DDDA/1,000 finishers/year, for one year for countries A, B and C

	Numbers finishers	OTC - tonnes used	DDDA finishers (g) – oral	DDDA/1000 finishers / year
Country A	25,000,000	76	1.3	2,338
Country B	14,000,000	16	1.3	879
Country C	10,000,000	8	1.3	615

1196 The type of analysis shown above can be applied for all weight groups and will provide detailed 1197 information on the changes within a country.

#### 1198 6.1.1.2. Reporting overall consumption by species

- 1199 Data can also be reported as overall consumption in pigs by country and year by use of data on overall
- 1200 consumption independently from collection by weight group. The indicator could be number
- DDDA(kg)/1000 pigs produced/year i.e. how many kg's pig of 1,000 pigs produced could have been
   treated with the amount of antimicrobial used. The preliminary DDDA per kg pig for oral antimicrobials
- 1203 applied for the analysis is 26 mg/kg. An example of the output is shown in Table 23.
- 1204 **Table 23.** Consumption of oxytetracycline (OTC) oral powder, oral solution and premix, in numbers of 1205 DDDA(kg)/1,000 pigs/year, for one country for the years 2011-2013

	Numbers pigs produced	OTC - tonnes used	DDDA(kg) pigs - (mg) – oral	DDDA(kg)/1000 pigs produced/year
2011	10,000,000	9.9	26	38,077
2012	10,400,000	9.1	26	33,654
2013	11,000,000	8.0	26	27,972

# 1206 6.1.2. Reporting consumption at farm level

- 1207 Consumption data can also be reported at farm level, using the same units of measurement. In
- 1208 Table 24 an example is given of three treatments with oxytetracycline on a farm producing 4,000
- 1209 slaughter pigs per year numbers of pigs are invented.
- 1210 **Table 24.** Consumption of oxytetracycline (OTC) at farm level, reported by use of various units of
- 1211 measurement. It is assumed that the farm produces 4,000 slaughter pigs per year

Treatment	DDDA (mg/kg)	DCDA (mg/kg)	Kg used active substance	No. DDDA <sub>kg</sub>	No. DDDA	No. DCDA <sub>kg</sub>	No. DCDA per weight group
A - 50 sows; injection; two doses: 10 mg/kg	10	23	0.22	22,000	100	9,565	43.5
B - 1,000 weaners; oral powder; dose: 25 mg/kg; 7 days	26	173	2.1	80,769	6,731	12,139	1,012
C - 50 weaners; injection; dose: 10 mg/kg; two doses	10	23	0.012	1,200	100	522	43.5
Total on the farm			2.332	103,969	6,931	22,226	1,099
Total per 1000 slaughter pigs			0.583	25,992	1,783	5,557	275

# 1213 Appendix 2

1214 This appendix describes the instructions provided to the 9 MSs filling the ESVAC template for collecting 1215 SPC data.

# 1216 **1. General instructions for the filling of the template**

- 1217 Data for centrally authorized products should also be filled in;
- 1218 Data need only to be filled in for one pack size per VMP;
- 1219 Lines with other pack sizes may be deleted if preferred.
- If preferred, lines with VMPs authorized for other species than the target species of the worksheet
   may be deleted;
- 1222 Long-acting products:
- For the purpose of the data collection, a VMP is considered to be long-acting if it maintains
   therapeutic levels for at least 24 hours;
- Please indicate for long-acting products "YES" in the field for 'Dosing interval > 1 day
   (yes/no)', and give the duration of effect in days in the field 'Duration of effect (days) if it
   is given in the SPC; else record "999";
- The number of treatment days should be given for the whole period during which the
   animals are exposed to the VMP (i.e., when a long-acting VMP should be administered
   twice and a treatment interval of two days is given in the SPC, the number of treatment
   days should be recorded as four);
- 1232oWhen a long-acting product is intended to be administered once, the 'Duration of effect1233(days)' should be given as "NA" (Not Applicable), and the 'Dosing interval >1 day' should1234be answered with "YES";
- Please give 'Duration of effect' in number of days if it is given in the SPC; else record
  "999".
- 1237 Intramammary products:
- 1238 Abbreviations in worksheet 'Examples Intramammary': LC lactating cows, DC dry cow;
- 1239 For dry cow treatment (INTRAMAM-DC): treatment is once and for four teats;
- 0 For lactating cows (INTRAMAM): dose per teat per day.
- Using the 'Comments' field:
- Use the field sparsely: only fill in particular cases, e.g. when dose or length of treatment
   information is unspecified, or when different doses for different indications are given (see
   examples in chapters 3-7).
- Please give intervals in number of days;
- Please make sure to use a '.' (period) as the decimal sign.

SPCs sometimes give unclear information on daily dose and treatment duration, including different dosing for various age classes. Below, examples on how to deal with these issues when filling in the SPC information are shown. When information is missing, the code '999' can be used to indicate a missing value. Examples of the use of '999' are shown below.

# 1251 **2. Detailed instructions**

1252 If the main indication is clear, dosing should always be entered for this.

### 1253 2.1. Main indication unclear

Example of SPC information	How to fill in template
Marbofloxacin 100 mg/ml (injection):	Enter the lowest and highest dose given, regardless of
Dose: respiratory disease one injection of 8	the indication (i.e. 2 mg/kg and 8 mg/kg). Add a
mg/kg or mastitis 2 mg/kg for 3 days	comment in the comment section (i.e. represents
	range of the two indications). Treatment duration
	should also be entered as minimum and maximum
	number of days (i.e. 1 and 3 days).

### 1254 **2.2.** Therapeutic or preventive use

#### 1255 Indicated for both therapeutic and preventive use

Example of SPC information	How to fill in template
<i>Colistin (oral powder):</i> Therapeutic dose: 4-8 mg/kg Disease prevention dose: 2-4 mg/kg	Give lowest and highest dose in the template (i.e. 2 and 8 mg/kg), and add a comment in the comments field (i.e. represents therapeutic and prevention use).
<i>Tiamulin (premix):</i> One indication 8 mg/kg for 10 days, other indication 1.6 mg/kg for 42 days	Give lowest and highest dose in the template (i.e. 1.6 and 8 mg/kg) and minimum and maximum number of days for treatment duration (i.e. 10 and 42 days), and add a comment in the comments field (i.e. represents therapeutic and prevention use).

#### 1256 **2.3. Daily dose**

#### 1257 Both daily dose and one long-acting dose given for the same VMP

Example of SPC information	How to fill in template
<i>Oxytetracycline (injection):</i> Daily dose 5-10 mg/kg; long-acting dose 20 mg/kg	Enter product twice <sup>1</sup> in template (i.e. in two lines): one line with information about daily dose etc. and one line with information about long-acting dose. Give the reason/explanation in the comment section (i.e. long-acting).

#### <sup>1</sup>Or as many times as necessary according to the information given in the SPC.

#### 1259 Different daily doses for young and adult animals

Examples of SPC information	How to fill in template
<i>Spiramycin (injection):</i> Dose: for veal calf 75000 UI/kg, for cattle 30000 UI/kg	Give lowest and highest daily dose in the template (i.e. 30,000 and 75,000 UI/kg).
<i>Cefquinome (injection):</i> Dose for veal calf 2 mg/kg for 3 days, for cattle 1 mg/kg for 3-5 days	Give lowest and highest daily dose in the template (i.e. 1 and 2 mg/kg) and minimum and maximum number of days for treatment duration (i.e. 3 and 5 days).

#### 1260 Two different doses for the same product presentation and indication

Examples of SPC information	How to fill in template
Florfenicol (injection):	Give lowest and highest daily dose in the template
Dose: two injections of 20 mg/kg or one injection of 40 mg/kg	(i.e. 20 and 40 mg/kg) and minimum and maximum number of treatments (i.e. 1 and 2), and add in the comments field: two injections of 20 mg/kg or one injection of 40 mg/kg.

#### 1261 Dose is given in ppm

Example of SPC information	How to fill in template
<i>Tylosin (premix):</i> Dose: 40-100 g/1,000 kg feed	Leave the daily dose variable fields empty, and give the information in the comment section (i.e. dose: 40-100 g/1,000 kg feed).

1262 Based on standardised feed and water intake per animal species/weight group (where applicable)

1263 ESVAC will calculate ppm into mg/kg.

#### 1264 Dose is given per animal and not in mg/kg

Example of SPC information	How to fill in template
Dihydrostreptomycin (injection):	Leave the daily dose variable fields empty, and give the information in the comment section (i.e. daily
Dose: 5 g of dihydrostreptomycin per animal (one injection)	dose: 5 g/animal).

1265 ESVAC will calculate dose into mg/kg by use of standardised average weight per animal species

### 1267 2.4. Treatment duration

#### 1268 Unclear upper limit of treatment duration

Examples of SPC information	How to fill in template
Benzylpenicillin (injection):	Lower limit: 3; upper limit: 999
Dosing: 20 mg/kg; for at least 3 days	Give description in comments.
Trimethoprim and sulfadiazine (injection):	Lower limit: 3; upper limit: 999
Dosing: 12-24 mg/kg; till 2 days after symptoms disappear	Give description in comments.

#### 1269 Unclear lower and upper limit of treatment duration

Examples of SPC information	How to fill in template
Trimethoprim and sulfadoxine (injection):	Lower limit: 999; upper limit: 999
Dosing: 12-24 mg/kg; until symptomless 2 days	Give description in comments.
Oxytetracycline (oral powder):	Lower limit: 999; upper limit: 999
Dosing: 40 mg/kg; length not given	Give description in comments.

#### 1270 Unclear treatment duration

Example of SPC information	How to fill in template
Enrofloxacin (injection):	Give 999 for number of days and in the comment
Dosing: in some cases two injections are	field: in some cases two injections are necessary
necessary	

#### 1271 **2.5.** Other issues

#### 1272 Unclear dosing interval of long-acting antimicrobial VMPs

Example of SPC information	How to fill in template
Danofloxacin (injection):	Give the interval (i.e. 1.5 – 2 days), comment field:
Dosing: 6 mg/kg; interval 36-48 hrs "if	interval 36-48hrs "if needed".
needed"	

# 1274 Appendix 3

### 1275 **1. References**

- 1276 ECDC. 2015. European Surveillance of Antimicrobial Consumption Network (ESAC-Net). In European 1277 Centre for Disease Prevention and Control.
- 1278 <u>http://www.ecdc.europa.eu/en/activities/surveillance/ESAC-Net/Pages/index.aspx.</u>
- 1279 EMA/ESVAC. 2011. European Medicines Agency, European Surveillance of Veterinary Antimicrobial
- 1280 Consumption. Trends in the sales of veterinary antimicrobial agents in nine European countries. 1281 Reporting period: 2005-2009. First ESVAC report. In
- 1282 <u>http://www.ema.europa.eu/docs/en\_GB/document\_library/Report/2011/09/WC500112309.pdf</u>. 1-77.
- EMA/ESVAC. 2012. European Medicines Agency, European Surveillance of Veterinary Antimicrobial
   Consumption. Sales of veterinary antimicrobial agents in 19 EU/EEA countries in 2010. Second ESVAC
   report. In
- 1286 <u>http://www.ema.europa.eu/docs/en\_GB/document\_library/Report/2012/10/WC500133532.pdf</u>. 1-72.
- 1287 EMA/ESVAC. 2013a. European Medicines Agency, European Surveillance of Veterinary Antimicrobial
- 1288 Consumption. Sales of veterinary antimicrobial agents in 25 EU/EEA countries in 2011
- 1289 (EMA/236501/2013). Third ESVAC report. In
- 1290 <u>http://www.ema.europa.eu/docs/en\_GB/document\_library/Report/2013/10/WC500152311.pdf</u>. 99.
- EMA/ESVAC. 2013b. Revised ESVAC reflection paper on collecting data on consumption of antimicrobial
   agents per animal species, on technical units of measurement and indicators for reporting consumption
   of antimicrobial agents in animals In
- 1294http://www.ema.europa.eu/docs/en\_GB/document\_library/Scientific\_guideline/2012/12/WC5001364512956.pdf.
- 1296 EMA/ESVAC. 2014. European Medicines Agency, European Surveillance of Veterinary Antimicrobial
- 1297 Consumption. Sales of veterinary antimicrobial agents in 26 EU/EEA countries in 2012
- 1298 (EMA/333921/2014). Fourth ESVAC report. In
- 1299 http://www.ema.europa.eu/docs/en\_GB/document\_library/Report/2014/10/WC500175671.pdf.
- Postma, M., M. Sjolund, L. Collineau, S. Losken, K.D. Stark, J. Dewulf, M. Andreasen, A. Backhans, C.
  Belloc, and U. Emanuelson. 2015. Assigning defined daily doses animal: a European multi-country
  experience for antimicrobial products authorized for usage in pigs. *Journal of Antimicrobial Chemotherapy* 70:294-302.
- White, G., D. Piercy, and H. Gibbs. 1981. Use of a calf salmonellosis model to evaluate the therapeutic
   properties of trimethoprim and sulphadiazine and their mutual potentiation *in vivo. Research in veterinary science* 31:27-31.
- WHO. 2015a. ATCvet Index 2014. In WHO Collaborating Centre for Drug Statistics Methodology;
   Norwegian Institute of Public Health, <u>http://www.whocc.no/atcvet/atcvet\_index/</u>.
- WHO. 2015b. Guidelines for ATC classification and DDD assignment 2015. In WHO CollaborationCentre for Drug Statistics Methodology, Oslo.
- 1311

# 1313 Appendix 4

# 1314 **1. Water and feed intake**

1315 Water and feed intake calculations are required to provide an estimate of antimicrobial consumption 1316 per mg/kg body weight when the dose is only provided as a portion of the feed or water intake.

An online search was performed to identify daily feed and water intake by the three species (pig,
broiler and cattle). The data sources are listed per species in the reference list at the end of this
appendix.

1320The proposed standardised feed and water intake for the three species (Table 1) was calculated by first1321calculating the average intake given by each data source, and then calculating arithmetic mean of all1322data per species. Only sources enabling calculation of intake per kilogram animal were used; i.e.1323sources providing data per animal were excluded if no weight indication was given. Feed intake for

- 1324 cattle is based on dry matter intake.
- 1325 It should be noted that sound data on feed/water intake per kg animal was sparse, especially for cattle 1326 and broilers and that the data in Table 1 may be revised following the consultation period.

1327 **Table 1.** Standard feed and water intake for broilers, cattle and pigs applied for the calculation of dose1328 in mg/kg animal

Species	Feed intake (kg/kg animal)	Water intake (I/kg animal)
Broiler	0.13	0.23
Cattle	0.02	0.10
Pig	0.04	0.10

1329 The feed and water intake will vary for many reasons including amongst others age, production type

- 1330 and health status amongst others. The data on water and feed intakes is therefore a compromise
- aiming at standardization.

# 1332 **2. References for water and feed intake**

# 1333 Broilers

- Gardiner and Hunt. Water consumption of meat-type chickens. Can. J. Anim. Sci. (1984); 64: 1059-1335 1061
- 1335 1061
- 1336 Hubbard Management Guide Broiler (2014)
- 1337(http://www.hubbardbreeders.com/media/hubbard\_broiler\_management\_guide\_078897700\_0945\_013387012015.pdf)
- Ontario Ministry of Agriculture, Food and Rural Affairs. Water requirements of livestock in Ontario.
  (2007) (http://www.omafra.gov.on.ca/english/engineer/facts/07-023.htm)
- 1341 Pesti et al. Water consumption of broiler chickens under commercial conditions. Poultry Science
- 1342 (1985); 64: 803-808

- 1343 Vencobb Broiler Management Guide (2014) (<u>http://www.venkys.com/vh-breeds/vencobb-broiler-</u>
- 1344 <u>broiler-breeder/vencobb-100-broiler/</u>)

#### 1345 **Cattle**

- 1346 British Columbia Ministry of Agriculture and Lands. Livestock watering requirements Quantity and
- 1347 Quality. (2006) (http://www.agf.gov.bc.ca/resmgmt/publist/500Series/590301-1.pdf)
- 1348 Merck Manuals Feeding guidelines for large-breed dairy cattle (2014)
- 1349 (http://www.merckmanuals.com/vet/management\_and\_nutrition/nutrition\_cattle/nutritional\_requirem
- 1350 <u>ents\_of\_dairy\_cattle.html#v4638295</u>)
- Report to European Commission (ERM, 1999) in report Nitrogen output of livestock excreta (July 2007;ADAS report to DEFRA)
- 1353 **Pigs**
- 1354 Extracted from: Carr. Garth Pig Stockmanship Standards. (1998)
- 1355 (http://www.thepigsite.com/stockstds/18/daily-feed-intake)
- 1356 Hendersons. Growing Pig Daily Feed & Water
- 1357 intake.(<u>http://www.hendersons.co.uk/pigequip/Pig\_growth\_rate.html</u>)
- 1358 Horney. University of California. Project Pig Production Planner Average weights, daily gain, and feed
- 1359 intakes for growing swine by age in weeks.
- 1360 (https://extension.usu.edu/cache/files/uploads/Project\_Pig\_Planner.pdf)
- Lammers, Stender and Honeyman. Niche Pork production, Iowa State University. Feed and Growth.
   IPIC NPP340. (2007) (<u>http://www.ipic.iastate.edu/publications/IPICNPP.pdf</u>)
- 1363 May. Michigan State University Extension. Estimating water usage on Michigan Swine Farms.
- 1364 (http://msue.anr.msu.edu/uploads/236/43605/lyndon/Water\_Use\_for\_Swine\_Farms.doc)
- 1365 Merck Manuals. Nutritional Requirements of Pigs (2011)
- 1366 (http://www.merckmanuals.com/vet/management\_and\_nutrition/nutrition\_pigs/nutritional\_requireme
   1367 <u>nts\_of\_pigs.html</u>)
- 1368 Ontario Ministry of Agriculture, Food and Rural Affairs. Water requirements of livestock in Ontario.
- 1369 (2007) (http://<u>www.omafra.gov.on.ca/english/engineer/facts/07-023.htm</u>)
- 1370 Swine handbook nutrition and feeds (<u>http://mysrf.org/pdf/pdf\_swine/s1.pdf</u>)
- 1371 Zimmerman et al. Diseases of Swine. (2012).
- 1372 (https://books.google.co.uk/books?id=jVaemau17J4C&pg=PA10&lpg=PA10&dq=veterinary+practice+s
- $1373 \qquad \underline{ection + table + 1.3 + recommended + water + requirements \& source = bl \& ots = MZ1nepeps0 \& sig = 5M4kRtU3Z_{1} \\ \underline{bl } = 5M4kRtU3Z_{$
- 1374 <u>gPUFtFHPAcyWs0u-</u>
- 1375 <u>f0&hl=en&sa=X&ei=9uaXVKTmMYv4UtnygKAL&ved=0CCEQ6AEwAA#v=onepage&q=veterinary%20pr</u>
- 1376 <u>actice%20section%20table%201.3%20recommended%20water%20requirements&f=false</u>)